PASSIVE

iShares Global Government Bond Index Fund (LU) Class A2 U.S. Dollar

BlackRock Global Index Funds

Unless otherwise stated, Performance, Portfolio Breakdowns and Net Asset information as at: 31-Oct-2024. All other data as at 12-Nov-2024.

This document is marketing material. For Investors in the UK. Investors should read the KIID/PRIIPs document and prospectus prior to investing, and should refer to the prospectus for the funds full list of risks.

FUND OVERVIEW

- The Fund aims to achieve a return on your investment, through a combination of capital growth and income on the Fund's assets, which reflects the return of the FTSE World Government Bond Index, the Fund's benchmark index.
- The Fund is passively managed and aims to invest as far as possible and practicable in the fixed income (FI) securities (such as bonds) that make up the Index and comply with its credit rating requirements. If the credit ratings of the FI securities are downgraded, the Fund may continue to hold them until they cease to form part of the Index and it is practicable to sell them.
- The benchmark index measures the performance of bonds issued by governments globally, including government agencies, and supranationals (e.g. the International Bank for Reconstruction and Development). The bonds will, at the time of inclusion in the benchmark index, be investment grade (i.e. meet a specified level of creditworthiness).

RISK INDICATOR

Lower Risk

Potentially Lower Rewards

Higher Risk

Potentially Higher Rewards



CAPITAL AT RISK: The value of investments and the income from them can fall as well as rise and are not guaranteed. Investors may not get back the amount originally invested.

KEY RISKS:

- Credit risk, changes to interest rates and/or issuer defaults will have a significant impact on the performance of fixed income securities. Potential or actual credit rating downgrades may increase the level of risk.
- Counterparty Risk: The insolvency of any institutions providing services such as safekeeping of assets or acting as counterparty to derivatives or other instruments, may expose the Fund to financial loss.
- Credit Risk: The issuer of a financial asset held within the Fund may not pay income or repay capital to the Fund when due.
- Liquidity Risk: Lower liquidity means there are insufficient buyers or sellers to allow the Fund to sell or buy investments readily.

RATINGS Bronze obsr

KEY FACTS

Asset Class : Fixed Income Benchmark : FTSE World Government Bond Index Fund Launch Date: 23-Oct-2012 Share Class Launch Date: 23-Oct-2012 Share Class Currency : USD Use of Income : Accumulating Net Assets of Fund (M): 1,081.16 USD Morningstar Category : Global Diversified Bond SFDR Classification : Other Domicile: Luxembourg ISIN: LU0836513852 Management Company : BlackRock (Luxembourg) S.A. Analyst-Driven %ⁱ: 20.00% Data Coverage %ⁱ: 87.00% FEES AND CHARGES Annual Management Fee: 0.45% Ongoing Charge: 0.52% Performance Fee: 0.00% **DEALING INFORMATION** Dealing Frequency: Daily, forward pricing basis Minimum Initial Investment: 5,000 USD *

Settlement : Trade Date + 3 days

* or currency equivalent

PORTFOLIO CHARACTERISTICS

Effective Duration: 6.98 yrs Average Weighted Maturity: 8.82 yrs

Yield To Maturity: 3.35%

Standard Deviation (3y): 9.24

3y Beta: 0.97


Number of Holdings: 1,160

PORTFOLIO MANAGER(S)

Jia Yao



October 2024

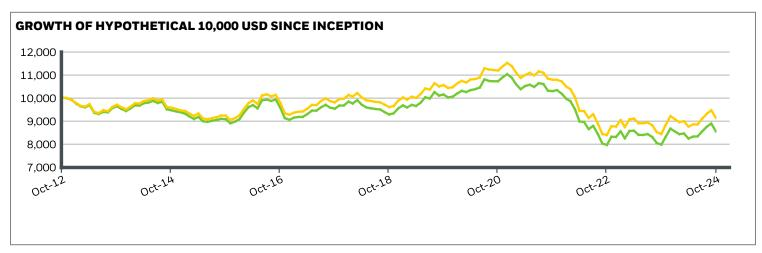




iShares Global Government Bond Index Fund (LU) Class A2 U.S. Dollar BlackRock Global Index Funds



CALENDAR YEAR PERFORMANCE 15 — 10 -5 0 % -5 -10 -15 -20 2014 2015 2016 2017 2018 2019 2020 2021 2022 2023 **Share Class** -0.58 -4.34 0.90 6.85 -1.34 5.37 9.70 -7.66 -18.42 4.36 7.49 5.90 -6.97 Benchmark -0.48 -3.57 1.60 -0.84 10.11 -18.26 5.19



CUMULATIVE & ANNUALISED PERFORMANCE									
		С	UMULATIVE (%	ANNUALISED (% p.a.)					
	1m	3m	6m	YTD	ly	Зу	5у	Since Inception	
Share Class	-3.83	0.00	3.76	-1.43	7.20	-6.01	-3.37	-1.29	
Benchmark	-3.46	0.38	4.33	-0.84	8.37	-5.40	-2.85	-0.74	

The figures shown relate to past performance. Past performance is not a reliable indicator of current or future performance and should not be the sole factor of consideration when selecting a product or strategy. Share Class and Benchmark performance displayed in USD, hedged share class benchmark performance is displayed in USD. Performance is shown on a Net Asset Value (NAV) basis, with gross income reinvested where applicable. The return of your investment may increase or decrease as a result of currency fluctuations if your investment is made in a currency other than that used in the past performance calculation. **Source:** BlackRock

Share Class iShares Global Government Bond Index Fund (LU)Class A2 U.S. Dollar

Benchmark

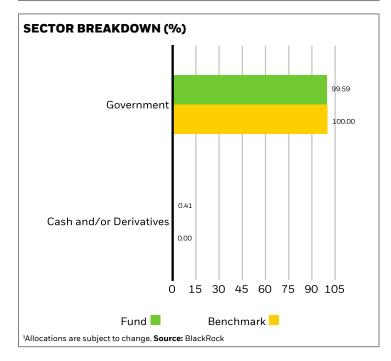
FTSE World Government Bond Index

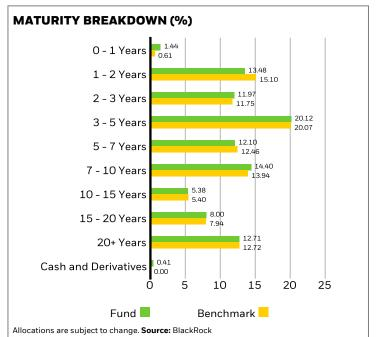
iShares Global Government Bond Index Fund (LU) Class A2 U.S. Dollar BlackRock Global Index Funds

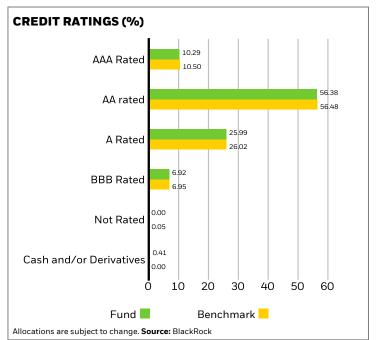


OP 10 HOLDINGS (%)

CHINA PEOPLES REPUBLIC OF (GOVERNM 2.44 0.75% 10/15/2027 0.69% 09/25/2029 0.69% CHINA PEOPLES REPUBLIC OF (GOVERNM 2.62 0.69% 09/25/2029 0.65% CHINA PEOPLES REPUBLIC OF (GOVERNM 2.69 0.65% 08/15/2032 0.55% CHINA PEOPLES REPUBLIC OF (GOVERNM 2.28 0.55% 03/25/2031 0.54% CHINA PEOPLES REPUBLIC OF (GOVERNM 2.6 0.54% 09/01/2032 0.54% CHINA PEOPLES REPUBLIC OF (GOVERNM 2.46 0.54% 02/15/2026 0.54% CHINA PEOPLES REPUBLIC OF (GOVERNM 2.46 0.53% 07/15/2028 0.52% CHINA PEOPLES REPUBLIC OF (GOVERNM 2.75 0.52% 02/17/2032 0.52% CHINA PEOPLES REPUBLIC OF (GOVERNM 2.39 0.52% 11/15/2026 0.50% TREASURY NOTE 0.5 04/30/2027 0.50% Total of Portfolio 5.79%	TOP 10 HOLDINGS (%)	
09/25/2029 CHINA PEOPLES REPUBLIC OF (GOVERNM 2.69 0.65% 08/15/2032 0.55% CHINA PEOPLES REPUBLIC OF (GOVERNM 2.28 0.55% 03/25/2031 0.100 CHINA PEOPLES REPUBLIC OF (GOVERNM 2.6 0.54% 09/01/2032 0.51% CHINA PEOPLES REPUBLIC OF (GOVERNM 2.6 0.54% 02/15/2026 0.54% CHINA PEOPLES REPUBLIC OF (GOVERNM 2.46 0.53% 07/15/2028 0.52% CHINA PEOPLES REPUBLIC OF (GOVERNM 2.75 0.52% 02/17/2032 0.52% CHINA PEOPLES REPUBLIC OF (GOVERNM 2.39 0.52% 11/15/2026 0.50% TREASURY NOTE 0.5 04/30/2027 0.50% Total of Portfolio 5.79%		0.75%
08/15/2032 CHINA PEOPLES REPUBLIC OF (GOVERNM 2.28 0.55% 03/25/2031 0.55% CHINA PEOPLES REPUBLIC OF (GOVERNM 2.6 0.54% 09/01/2032 0.54% CHINA PEOPLES REPUBLIC OF (GOVERNM 2.46 0.54% 02/15/2026 0.515/2028 CHINA PEOPLES REPUBLIC OF (GOVERNM 2.4 0.53% 07/15/2028 0.52% CHINA PEOPLES REPUBLIC OF (GOVERNM 2.75 0.52% 02/17/2032 0.52% CHINA PEOPLES REPUBLIC OF (GOVERNM 2.39 0.52% 11/15/2026 0.50% TREASURY NOTE 0.5 04/30/2027 0.50% Total of Portfolio 5.79%		0.69%
03/25/2031 CHINA PEOPLES REPUBLIC OF (GOVERNM 2.6 0.54% 09/01/2032 0 CHINA PEOPLES REPUBLIC OF (GOVERNM 2.46 0.54% 02/15/2026 0 CHINA PEOPLES REPUBLIC OF (GOVERNM 2.46 0.53% 07/15/2028 0 CHINA PEOPLES REPUBLIC OF (GOVERNM 2.75 0.52% 02/17/2032 0 CHINA PEOPLES REPUBLIC OF (GOVERNM 2.39 0.52% 11/15/2026 0 TREASURY NOTE 0.5 04/30/2027 0.50% Total of Portfolio 5.79%		0.65%
09/01/2032 CHINA PEOPLES REPUBLIC OF (GOVERNM 2.46 0.54% 02/15/2026 0.54% CHINA PEOPLES REPUBLIC OF (GOVERNM 2.4 0.53% 07/15/2028 0.52% CHINA PEOPLES REPUBLIC OF (GOVERNM 2.75 0.52% 02/17/2032 0.52% CHINA PEOPLES REPUBLIC OF (GOVERNM 2.39 0.52% 11/15/2026 0.50% TREASURY NOTE 0.5 04/30/2027 0.50% Total of Portfolio 5.79%	-	0.55%
02/15/2026 CHINA PEOPLES REPUBLIC OF (GOVERNM 2.4 07/15/2028 CHINA PEOPLES REPUBLIC OF (GOVERNM 2.75 02/17/2032 CHINA PEOPLES REPUBLIC OF (GOVERNM 2.39 0.52% 11/15/2026 TREASURY NOTE 0.5 04/30/2027 0.50% Total of Portfolio		0.54%
07/15/2028 CHINA PEOPLES REPUBLIC OF (GOVERNM 2.75 0.52% 02/17/2032 0.52% CHINA PEOPLES REPUBLIC OF (GOVERNM 2.39 0.52% 11/15/2026 0.50% TREASURY NOTE 0.5 04/30/2027 0.50% Total of Portfolio 5.79%		0.54%
02/17/2032 0.52% CHINA PEOPLES REPUBLIC OF (GOVERNM 2.39 0.52% 11/15/2026 0.50% TREASURY NOTE 0.5 04/30/2027 0.50% Total of Portfolio 5.79%		0.53%
11/15/2026 TREASURY NOTE 0.5 04/30/2027 0.50% Total of Portfolio 5.79%		0.52%
Total of Portfolio 5.79%		0.52%
	TREASURY NOTE 0.5 04/30/2027	0.50%
	Total of Portfolio	5.79%
Holdings subject to change	Holdings subject to change	







iShares Global Government Bond Index Fund (LU) Class A2 U.S. Dollar BlackRock Global Index Funds

GLOSSARY

SFDR Classification: Article 8: Products that promote environmental or social characteristics and promote good governance practices. **Article 9:** Products that have sustainable investments as an objective and follow good governance practices. **Other:** Products that do not meet the criteria to be classified as Article 8 or 9.

Yield to Maturity: Yield to Maturity (YTM) is the discount rate that equates the present value of bond's cash flows with its market price (including accrued interest). The fund YTM is the weighted average of fund's individual bond holding YTMs based upon Net Asset Value ('NAV'). The measure does not include fees and expenses. For callable bonds, YTM is the Yield-to-Worst.

Data Coverage % is available input data for rating calculation at the Pillar level

Effective Duration: Effective duration is a measure of a fund's interestrate sensitivity. Put simply, the longer a fund's duration, the more sensitive the fund is to shifts in interest rates. So a fund with a duration of 10 years is twice as volatile as a fund with a five-year duration.

Analyst Driven % is the analyst input into the overall rating assignment, including direct analyst coverage and inheritance of an analyst-rated pillar

IMPORTANT INFORMATION:

¹Negative weightings may result from specific circumstances (including timing differences between trade and settlement dates of securities purchased by the funds) and/or the use of certain financial instruments, including derivatives, which may be used to gain or reduce market exposure and/or risk management. Allocations are subject to change

The Morningstar Medalist RatingTM is the summary expression of Morningstar's forward-looking analysis of investment strategies using a rating scale of Gold, Silver, Bronze, Neutral, and Negative. The ratings indicate which investments Morningstar believes are likely to outperform a relevant index or peer group average on a risk-adjusted basis over time. Analysts assign three pillar ratings (People, Parent and Process) based on their qualitative assessment, subject to the oversight of the Analyst Rating Committee, and monitor and reevaluate them at least every 14 months. For more detailed information about these ratings and methodology, please go to global.morningstar.com/managerdisclosures. The ratings are not statements of fact, nor credit or risk ratings. The rating (i) should not be used as the sole basis in evaluating an investment product, (ii) involves unknown risks which may cause expectations not to occur or to differ from what was expected, (iii) are not guaranteed to be based on complete or accurate assumptions, (iv) involve the risk that the return target will not be met due to unforeseen changes in management, technology, economic development, interest rate development, operating and/or material costs, competitive pressure, supervisory law, exchange and tax rates, and/or changes in political and social conditions, and (v) should not be considered an offer or solicitation to buy or sell the investment product.

In the UK and Non-European Economic Area (EEA) countries: this is issued by BlackRock Investment Management (UK) Limited, authorised and regulated by the Financial Conduct Authority. Registered office: 12 Throgmorton Avenue, London, EC2N 2DL. Tel: + 44 (0)20 7743 3000. Registered in England and Wales No. 02020394. For your protection telephone calls are usually recorded. Please refer to the Financial Conduct Authority website for a list of authorised activities conducted by BlackRock.

BlackRock Global Index Funds (BGIF): This document is marketing material. BlackRock Global Index Funds (BGIF) is an open ended variable capital investment company established under the laws of the Grand Duchy of Luxembourg which is available for sale in certain jurisdictions only. BGIF is not available for sale in the U.S. or to U.S. persons. Product information concerning BGIF should not be published in the U.S. BlackRock Investment Management (UK) Limited is the Principal Distributor of BGIF and may terminate marketing at any time. In the UK, subscriptions in BGIF are valid only if made on the basis of the current Prospectus, the most recent financial reports and the Key Investor Information Document, and in EEA and Switzerland subscriptions in BGIF are valid only if made on the basis of the current Prospectus, the most recent financial reports and the Packaged Retail and Insurance-based Investment Products Key Information Document (PRIIPs KID) which are available in registered jurisdictions and local language where they are registered, these can be found at www.blackrock.com on the relevant product pages. These may not be available to investors in certain jurisdictions where the Fund in question has not been authorised. Investors should understand all characteristics of the funds objective before investing. The BGIF range employs a swing-pricing methodology in order to protect existing investors from the dilution impact of trading costs caused by shareholder activity in the funds. The published Net Asset Value (NAV) may include a swing-price adjustment which, along with market movements between Fund valuation and market close, has the potential to distort apparent performance and tracking error. BlackRock may terminate marketing at any time. For information on investor rights and how to raise complaints please go to https://www.blackrock.com/corporate/compliance/investor-right available in in local language in registered jurisdictions.

Any research in this document has been procured and may have been acted on by BlackRock for its own purpose. The results of such research are being made available only incidentally. The views expressed do not constitute investment or any other advice and are subject to change. They do not necessarily reflect the views of any company in the BlackRock Group or any part thereof and no assurances are made as to their accuracy.

This document is for information purposes only and does not constitute an offer or invitation to anyone to invest in any BlackRock funds and has not been prepared in connection with any such offer.

© 2024 BlackRock, Inc. All Rights reserved. BLACKROCK, BLACKROCK SOLUTIONS and iSHARES are trademarks of BlackRock, Inc. or its subsidiaries in the United States and elsewhere. All other trademarks are those of their respective owners.

