PASSIVE

iShares Euro Aggregate Bond Index Fund (LU) Class A2 Euro BlackRock Global Index Funds

Unless otherwise stated, Performance, Portfolio Breakdowns and Net Asset information as at: 31-Dec-2024. All other data as at 13-Jan-2025.

This document is marketing material. For Investors in the UK. Investors should read the KIID/PRIIPs document and prospectus prior to investing, and should refer to the prospectus for the funds full list of risks.

FUND OVERVIEW

- The Fund aims to achieve a return on your investment, through a combination of capital growth and income on the Fund's assets, which reflects the return of the Bloomberg Euro Aggregate Bond Index, the Fund's benchmark index.
- The Fund is passively managed and aims to invest as far as possible and practicable in the fixed income (FI) securities (such as bonds) that make up the Index and comply with its credit rating requirements. If the credit ratings of the FI securities are downgraded, the Fund may continue to hold them until they cease to form part of the Index and it is practicable to sell them.
- The benchmark index measures the performance of Euro denominated bonds issued by companies and governments including government agencies, and supranationals (e.g. the International Bank for Reconstruction and Development). The bonds will, at the time of inclusion in the Index, be investment grade (i.e. meet a specified level of creditworthiness).

RISK INDICATOR

Lower Risk

Potentially Lower Rewards

Higher Risk

Potentially Higher Rewards



CAPITAL AT RISK: The value of investments and the income from them can fall as well as rise and are not guaranteed. Investors may not get back the amount originally invested.

KEY RISKS:

- Credit risk, changes to interest rates and/or issuer defaults will have a significant impact on the performance of fixed income securities. Potential or actual credit rating downgrades may increase the level of risk.
- Counterparty Risk: The insolvency of any institutions providing services such as safekeeping of assets or acting as counterparty to derivatives or other instruments, may expose the Fund to financial loss.
- Credit Risk: The issuer of a financial asset held within the Fund may not pay income or repay capital to the Fund when due.
- Liquidity Risk: Lower liquidity means there are insufficient buyers or sellers to allow the Fund to sell or buy investments readily.

KEY FACTS

Asset Class : Fixed Income Benchmark : BBG Euro Aggregate Index (EUR) Fund Launch Date : 28-May-2013 Share Class Launch Date : 28-May-2013 Share Class Currency : EUR Use of Income : Accumulating Net Assets of Fund (M) : 176.58 EUR Morningstar Category : EUR Diversified Bond SFDR Classification : Other Domicile : Luxembourg ISIN : LU0836513423

Management Company : BlackRock (Luxembourg) S.A.

FEES AND CHARGES

Annual Management Fee: 0.45%

Ongoing Charge: 0.53%

Performance Fee: 0.00%

DEALING INFORMATION

Dealing Frequency : Daily, forward pricing basis **Settlement :** Trade Date + 3 days

PORTFOLIO CHARACTERISTICS

Effective Duration: 6.37 yrs

Average Weighted Maturity : 7.65 yrs

Yield To Maturity : 2.85%

Standard Deviation (3y): 7.12

3y Beta: 0.97

Number of Holdings: 1,290

PORTFOLIO MANAGER(S)

Lizi Nicol

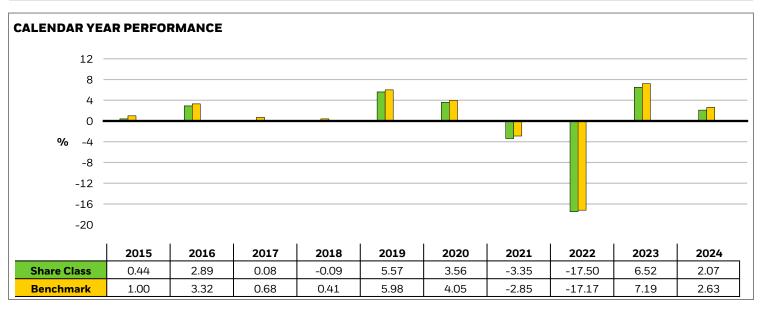




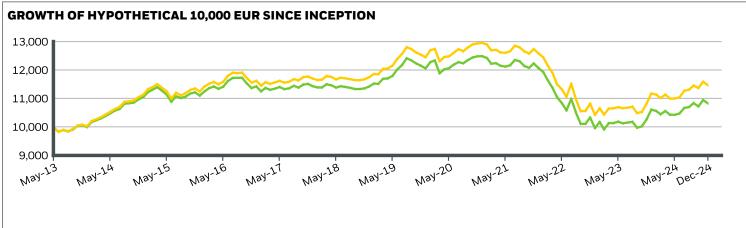
iShares Euro Aggregate Bond Index Fund (LU)

Class A2 Euro

BlackRock Global Index Funds



by BlackRock



CUMULATIVE & ANNUALISED PERFORMANCE										
		CUMULATIVE (%)					ANNUALISED (% p.a.)			
		1m	3m	6m	YTD	1 y	Зу	5у	Since Inception	
Sha	are Class	-1.08	-0.06	3.39	2.07	2.07	-3.56	-2.13	0.69	
Bei	nchmark	-1.04	0.14	3.89	2.63	2.63	-3.05	-1.63	1.19	

The figures shown relate to past performance. Past performance is not a reliable indicator of current or future performance and should not be the sole factor of consideration when selecting a product or strategy. Share Class and Benchmark performance displayed in EUR, hedged share class benchmark performance is displayed in EUR. Performance is shown on a Net Asset Value (NAV) basis, with gross income reinvested where applicable. The return of your investment may increase or decrease as a result of currency fluctuations if your investment is made in a currency other than that used in the past performance calculation. **Source:** BlackRock

Share Class iShares Euro Aggregate Bond Index Fund (LU)Class A2 Euro

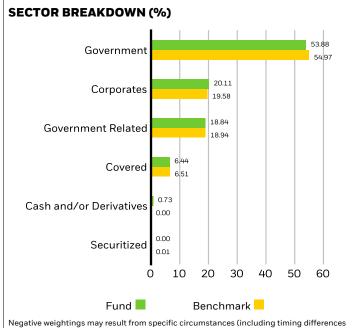
Benchmark BBG Euro Aggregate Index (EUR)

iShares Euro Aggregate Bond Index Fund (LU) Class A2 Euro BlackRock Global Index Funds



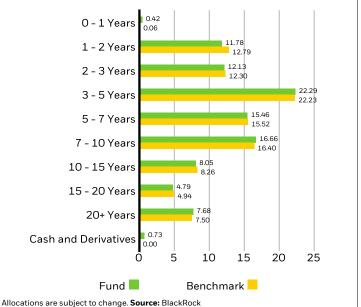
TOP 10 HOLDINGS (%)

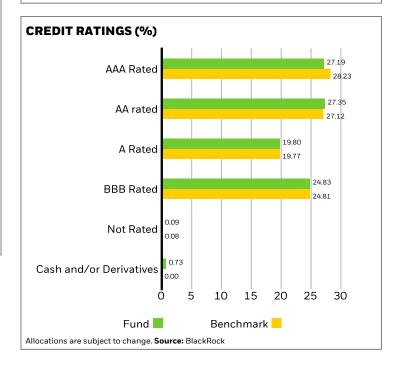
FRANCE (REPUBLIC OF) 2.75 02/25/2029	0.93%
FRANCE (REPUBLIC OF) 0 02/25/2026	0.83%
FRANCE (REPUBLIC OF) 0.5 05/25/2026	0.75%
GERMANY (FEDERAL REPUBLIC OF) 0.5 02/15/2028	0.46%
FRANCE (REPUBLIC OF) 5.5 04/25/2029	0.43%
FRANCE (REPUBLIC OF) 2.5 05/25/2030	0.40%
FRANCE (REPUBLIC OF) 0.75 02/25/2028	0.40%
FRANCE (REPUBLIC OF) 2.5 09/24/2026	0.39%
FRANCE (REPUBLIC OF) 0 11/25/2029	0.39%
ITALY (REPUBLIC OF) 5.25 11/01/2029	0.38%
Total of Portfolio	5.36%
Holdings subject to change	
	FRANCE (REPUBLIC OF) 0 02/25/2026 FRANCE (REPUBLIC OF) 0.5 05/25/2026 GERMANY (FEDERAL REPUBLIC OF) 0.5 02/15/2028 FRANCE (REPUBLIC OF) 5.5 04/25/2029 FRANCE (REPUBLIC OF) 2.5 05/25/2030 FRANCE (REPUBLIC OF) 0.75 02/25/2028 FRANCE (REPUBLIC OF) 0.75 02/25/2028 FRANCE (REPUBLIC OF) 0.75 02/25/2028 FRANCE (REPUBLIC OF) 0.5 09/24/2026 FRANCE (REPUBLIC OF) 0 11/25/2029 ITALY (REPUBLIC OF) 5.25 11/01/2029 Total of Portfolio



Negative weightings may result from specific circumstances (including timing differences between trade and settlement dates of securities purchased by the funds) and/or the use of certain financial instruments, including derivatives, which may be used to gain or reduce market exposure and/or risk management. Allocations are subject to change

MATURITY BREAKDOWN (%)





GLOSSARY

SFDR Classification: Article 8: Products that promote environmental or social characteristics and promote good governance practices. **Article 9:** Products that have sustainable investments as an objective and follow good governance practices. **Other:** Products that do not meet the criteria to be classified as Article 8 or 9.

Yield to Maturity: Yield to Maturity (YTM) is the discount rate that equates the present value of bond's cash flows with its market price (including accrued interest). The fund YTM is the weighted average of fund's individual bond holding YTMs based upon Net Asset Value ('NAV'). The measure does not include fees and expenses. For callable bonds, YTM is the Yield-to-Worst.

IMPORTANT INFORMATION:

In the UK and Non-European Economic Area (EEA) countries: this is issued by BlackRock Investment Management (UK) Limited, authorised and regulated by the Financial Conduct Authority. Registered office: 12 Throgmorton Avenue, London, EC2N 2DL. Tel: + 44 (0)20 7743 3000. Registered in England and Wales No. 02020394. For your protection telephone calls are usually recorded. Please refer to the Financial Conduct Authority website for a list of authorised activities conducted by BlackRock.

BlackRock Global Index Funds (BGIF): BlackRock Global Index Funds (BGIF) is an open ended variable capital investment company established under the laws of the Grand Duchy of Luxembourg which is available for sale in certain jurisdictions only. BGIF is not available for sale in the U.S. or to U.S. persons. Product information concerning BGIF should not be published in the U.S. BlackRock Investment Management (UK) Limited is the Principal Distributor of BGIF and may terminate marketing at any time. In the UK, subscriptions in BGIF are valid only if made on the basis of the current Prospectus, the most recent financial reports and the Key Investor Information Document, and in EEA and Switzerland subscriptions in BGIF are valid only if made on the basis of the current Prospectus, the most recent financial reports and the Packaged Retail and Insurance-based Investment Products Key Information Document (PRIIPs KID) which are available in registered jurisdictions and local language where they are registered, these can be found at www.blackrock.com on the relevant product pages. These may not be available to investors in certain jurisdictions where the Fund in question has not been authorised. Investors should understand all characteristics of the funds objective before investing, if applicable this includes sustainable disclosures and sustainable related characteristics of the fund as found in the prospectus, which can be found www.blackrock.com on the relevant product pages for where the fund is registered for sale. The BGIF range employs a swing-pricing methodology in order to protect existing investors from the dilution impact of trading costs caused by shareholder activity in the funds. The published Net Asset Value (NAV) may include a swing-price adjustment which, along with market movements between Fund valuation and market close, has the potential to distort apparent performance and tracking error. BlackRock may terminate marketing at any time. For information on investor rights and how to raise complaints please go to https://www.blackrock.com/corporate/compliance/investor-right available in in local language in registered jurisdictions.

Any research in this document has been procured and may have been acted on by BlackRock for its own purpose. The results of such research are being made available only incidentally. The views expressed do not constitute investment or any other advice and are subject to change. They do not necessarily reflect the views of any company in the BlackRock Group or any part thereof and no assurances are made as to their accuracy.

This document is for information purposes only and does not constitute an offer or invitation to anyone to invest in any BlackRock funds and has not been prepared in connection with any such offer.

© 2025 BlackRock, Inc. All Rights reserved. BLACKROCK, BLACKROCK SOLUTIONS and iSHARES are trademarks of BlackRock, Inc. or its affiliates. All other trademarks are those of their respective owners.



Effective Duration: Effective duration is a measure of a fund's interestrate sensitivity. Put simply, the longer a fund's duration, the more sensitive the fund is to shifts in interest rates. So a fund with a duration of 10 years is twice as volatile as a fund with a five-year duration.