PASSIVE

iShares ESG Screened Global Corporate Bond Index Fund (IE) Class D Ace Hedged Singeneye Deller

Class D Acc Hedged Singapore Dollar

BlackRock Fixed Income Dublin Funds Plc

Unless otherwise stated, Performance, Portfolio Breakdowns and Net Asset information as at: 31-Dec-2024. All other data as at 16-Jan-2025.

This document is marketing material. For Investors in the UK. Investors should read the KIID/PRIIPs document and prospectus prior to investing, and should refer to the prospectus for the funds full list of risks.

FUND OVERVIEW

- The Fund aims to provide a return on your investment which reflects the return of the Bloomberg Global Aggregate Corporate Index (the Index).
- The Fund invests in fixed income (FI) securities (such as bonds) that make up the Index whilst employing an environmental, social and governance ("ESG") policy as described in the prospectus.
- The Index measures the performance of fixed rate and fixed-to-floating rate investment grade FI securities with at least one year to final maturity issued by corporate issuers in the industrial, utility and financial sectors on a global basis. The Index is a market capitalisation weighted index and rebalances on a monthly basis.

RISK INDICATOR

Lower Risk

Potentially Lower Rewards

Higher Risk

Potentially Higher Rewards



CAPITAL AT RISK: The value of investments and the income from them can fall as well as rise and are not guaranteed. Investors may not get back the amount originally invested.

KEY RISKS:

- Credit risk, changes to interest rates and/or issuer defaults will have a significant impact on the performance of fixed income securities. Potential or actual credit rating downgrades may increase the level of risk.
- Investment risk is concentrated in specific sectors, countries, currencies or companies. This means the Fund is more sensitive to any localised economic, market, political, sustainability-related or regulatory events.
- The Fund seeks to exclude companies engaging in certain activities inconsistent with ESG criteria. Such ESG screening may reduce the potential investment universe and this may adversely affect the value of the Fund's investments compared to a fund without such screening.
- Counterparty Risk: The insolvency of any institutions providing services such as safekeeping of assets or acting as counterparty to derivatives or other instruments, may expose the Fund to financial loss.
- Credit Risk: The issuer of a financial asset held within the Fund may not pay income or repay capital to the Fund when due.
- Liquidity Risk: Lower liquidity means there are insufficient buyers or sellers to allow the Fund to sell or buy investments readily.

KEY FACTS

Asset Class : Fixed Income Benchmark : BBG Global Aggregate Corporate Index Fund Launch Date : 12-Feb-2020

Share Class Launch Date: 27-Jul-2023

Fund Base Currency : USD

Share Class Currency : SGD

Use of Income : Accumulating

Net Assets of Fund (M): 2,926.59 USD

Morningstar Category : -

SFDR Classification : Article 8

Domicile : Ireland

ISIN : IE000H2D8E66

Management Company : BlackRock Asset Management Ireland Limited

FEES AND CHARGES

Annual Management Fee: 0.11%

Ongoing Charge: 0.14% Performance Fee: 0.00%

DEALING INFORMATION

Dealing Frequency : Daily, forward pricing basis **Settlement :** Trade Date + 3 days

PORTFOLIO CHARACTERISTICS

Effective Duration : 5.85 yrs

Average Weighted Maturity: 8.49 yrs

Yield To Maturity: 4.81%

Number of Holdings : 9,920

PORTFOLIO MANAGER(S)

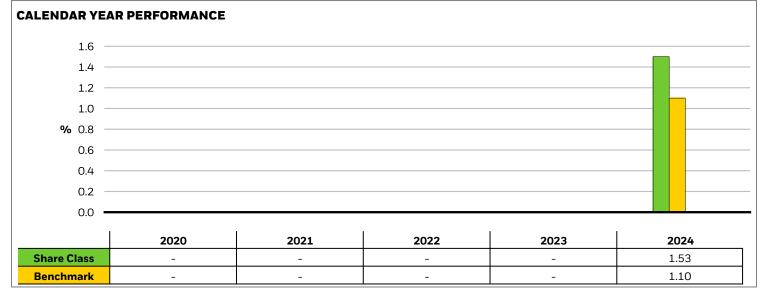
John Hutson

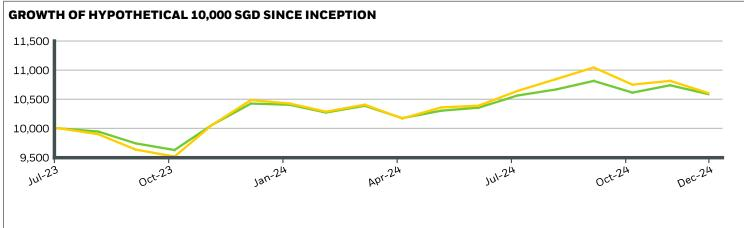




iShares ESG Screened Global Corporate Bond Index Fund (IE) Class D Acc Hedged Singapore Dollar

BlackRock Fixed Income Dublin Funds Plc





C	UMULATIVE & ANNUALISED PERFORMANCE									
		CUMULATIVE (%)					ANNUALISED (% p.a.)			
		1m	3m	6m	YTD	1 y	Зу	5у	Since Inception	
	Share Class	-1.44	-2.12	2.22	1.53	1.53	-	-	4.43	
	Benchmark	-1.97	-4.01	2.05	1.10	1.10	-	_	4.61	

The figures shown relate to past performance. Past performance is not a reliable indicator of current or future performance and should not be the sole factor of consideration when selecting a product or strategy. Share Class and Benchmark performance displayed in SGD, hedged share class benchmark performance is displayed in USD. Performance is shown on a Net Asset Value (NAV) basis, with gross income reinvested where applicable. The return of your investment may increase or decrease as a result of currency fluctuations if your investment is made in a currency other than that used in the past performance calculation. Source: BlackRock

Share Class Benchmark

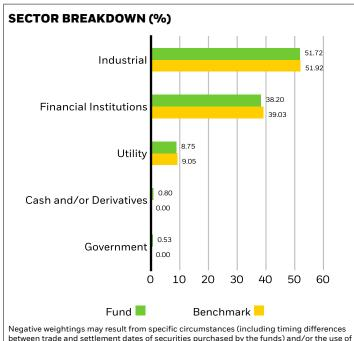
iShares ESG Screened Global Corporate Bond Index Fund (IE)Class D Acc Hedged Singapore Dollar

rk BBG Global Aggregate Corporate Index



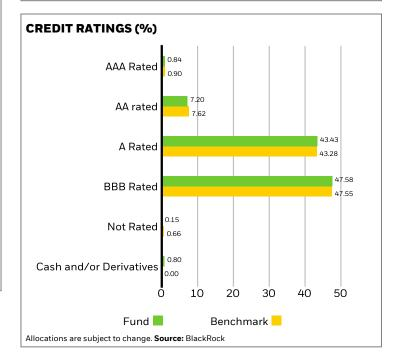
iShares ESG Screened Global Corporate Bond Index Fund (IE) Class D Acc Hedged Singapore Dollar BlackRock Fixed Income Dublin Funds Plc

TOP 10 HOLDINGS (%)	
JAPAN (GOVERNMENT OF) 5YR #144 0.1 06/20/2025	0.26%
JAPAN (GOVERNMENT OF) 10YR #357 0.1 12/20/2029	0.20%
ANHEUSER-BUSCH COMPANIES LLC 4.9 02/01/2046	0.08%
T-MOBILE USA INC 3.875 04/15/2030	0.06%
JAPAN (GOVERNMENT OF) 20YR #167 0.5 12/20/2038	0.06%
UBS GROUP AG MTN RegS 7.75 03/01/2029	0.06%
UBS AG (STAMFORD BRANCH) MTN 7.5 02/15/2028	0.06%
WELLS FARGO & COMPANY (FXD-FRN) MTN 5.707 04/22/2028	0.05%
CITIGROUP INC 5.174 02/13/2030	0.05%
WELLS FARGO & COMPANY MTN 4.808 07/25/2028	0.05%
Total of Portfolio	0.93%
Holdings subject to change	



between trade and settlement dates of securities purchased by the funds) and/or the use of certain financial instruments, including derivatives, which may be used to gain or reduce market exposure and/or risk management. Allocations are subject to change

MATURITY BREAKDOWN (%) 1.86 0 - 1 Years 1-2 Years 12.79 14.50 2 - 3 Years 12.81 21.31 3 - 5 Years 21.42 13.76 5 - 7 Years 13.80 15.85 7 - 10 Years 15.42 174 10 - 15 Years 5.21 4.87 15 - 20 Years 5.01 13.40 20+ Years 13.19 0.80 Cash and Derivatives 0.00 5 10 15 20 25 \cap Benchmark Fund 📕 Allocations are subject to change. Source: BlackRock





GLOSSARY

SFDR Classification: Article 8: Products that promote environmental or social characteristics and promote good governance practices. **Article 9:** Products that have sustainable investments as an objective and follow good governance practices. **Other:** Products that do not meet the criteria to be classified as Article 8 or 9.

Yield to Maturity: Yield to Maturity (YTM) is the discount rate that equates the present value of bond's cash flows with its market price (including accrued interest). The fund YTM is the weighted average of fund's individual bond holding YTMs based upon Net Asset Value ('NAV'). The measure does not include fees and expenses. For callable bonds, YTM is the Yield-to-Worst.

IMPORTANT INFORMATION:

In the UK and Non-European Economic Area (EEA) countries: this is issued by BlackRock Investment Management (UK) Limited, authorised and regulated by the Financial Conduct Authority. Registered office: 12 Throgmorton Avenue, London, EC2N 2DL. Tel: + 44 (0)20 7743 3000. Registered in England and Wales No. 02020394. For your protection telephone calls are usually recorded. Please refer to the Financial Conduct Authority website for a list of authorised activities conducted by BlackRock.

Fixed Income Dublin Funds (FIDF): Fund name is a sub fund of BlackRock Fixed Income Dublin Funds (plc) (the Fund). The Fund is organised under the laws of Ireland and authorised by the Central Bank of Ireland as UCITS for the purposes of the UCITS Regulations. Investment in the subfund(s) is only open to 'Qualified Holders', as defined in the relevant Fund Prospectus. In the UK subscriptions in the Fund are valid only if made on the basis of the current Prospectus, the most recent financial reports and the Key Investor Information Document, and in EEA and Switzerland subscriptions in the Fund are valid only if made on the basis of the current Prospectus, the most recent financial reports and the Packaged Retail and Insurance-based Investment Products Key Information Document (PRIIPs KID) which are available in registered jurisdictions and local language where they are registered, these can be found at www.blackrock.com on the relevant product pages. Investors should understand all characteristics of the funds objective before investing, if applicable this includes sustainable disclosures and sustainable related characteristics of the fund as found in the prospectus, which can be found www.blackrock.com on the relevant product pages for where the fund is registered for sale. . Prospectuses, Key Investor Information Documents, PRIIPs KID and application forms may not be available to investors in certain jurisdictions where the Fund in question has not been authorised. BlackRock may terminate marketing at any time. For information on investor rights and how to raise complaints please go to https://www.blackrock.com/corporate/compliance/investor-right available in in local language in registered jurisdictions.

> Any research in this document has been procured and may have been acted on by BlackRock for its own purpose. The results of such research are being made available only incidentally. The views expressed do not constitute investment or any other advice and are subject to change. They do not necessarily reflect the views of any company in the BlackRock Group or any part thereof and no assurances are made as to their accuracy.

This document is for information purposes only and does not constitute an offer or invitation to anyone to invest in any BlackRock funds and has not been prepared in connection with any such offer.

© 2025BlackRock, Inc. All Rights reserved. BLACKROCK, BLACKROCK SOLUTIONS and iSHARES are trademarks of BlackRock, Inc. or its affiliates. All other trademarks are those of their respective owners.

Effective Duration: Effective duration is a measure of a fund's interestrate sensitivity. Put simply, the longer a fund's duration, the more sensitive the fund is to shifts in interest rates. So a fund with a duration of 10 years is twice as volatile as a fund with a five-year duration.

