

# **iShares EMU Index Fund (IE)** Inst Euro

## BlackRock Index Selection Fund

by BlackRock

December 2024

Unless otherwise stated, Performance, Portfolio Breakdowns and Net Asset information as at: 31-Dec-2024. All other data as at 16-Jan-2025.

This document is marketing material. For Investors in the UK. Investors should read the KIID/PRIIPs document and prospectus prior to investing, and should refer to the prospectus for the funds full list of risks.

## **FUND OVERVIEW**

- The Fund aims to achieve a return on your investment, through a combination of capital growth and income on the Fund's assets, which reflects the return of the equity market in the European Economic and Monetary Union (EMU).
- The Fund is passively managed and invests so far as possible and practicable in equity securities (e.g. shares) that make up the MSCI EMU Index, the Fund's benchmark index.
- The benchmark index measures the performance of the equity market within the EMU and is a free float-adjusted market capitalisation weighted index. Free floatadjusted means that only shares readily available in the market rather than all of a company's issued shares are used in calculating the benchmark index. Free floatadjusted market capitalisation is the share price of a company multiplied by the number of shares readily available in the market. As at the end of November 2018, the benchmark index consists of the following 10 developed market country indices: Austria, Belgium, Finland, France, Germany, Ireland, Italy, the Netherlands, Portugal, and Spain.

## **RISK INDICATOR**

#### Lower Risk

**Higher Risk** 

Potentially Lower Rewards

Potentially Higher Rewards



CAPITAL AT RISK: The value of investments and the income from them can fall as well as rise and are not guaranteed. Investors may not get back the amount originally invested.

#### **KEY RISKS:**

- The value of equities and equity-related securities can be affected by daily stock market movements. Other influential factors include political, economic news, company earnings and significant corporate events.
- Counterparty Risk: The insolvency of any institutions providing services such as safekeeping of assets or acting as counterparty to derivatives or other instruments, may expose the Fund to financial loss.



**KEY FACTS** Asset Class : Equity Benchmark : MSCI EMU Index Fund Launch Date: 18-Aug-2008 Share Class Launch Date: 13-Jan-2011 Share Class Currency : EUR Use of Income : Accumulating Net Assets of Fund (M): 73.63 EUR Morningstar Category : Eurozone Large-Cap Equity SFDR Classification : Other Domicile : Ireland ISIN: IEOOB3B2KS38 Management Company : BlackRock Asset Management Ireland Limited Analyst-Driven %<sup>i</sup>: 100.00%

Data Coverage %<sup>i</sup>: 100.00%

#### **FEES AND CHARGES**

Annual Management Fee: 0.15%

Ongoing Charge: 0.24%

Performance Fee: 0.00%

### **DEALING INFORMATION**

**Dealing Frequency :** Daily, forward pricing basis Settlement : Trade Date + 3 days

#### **PORTFOLIO CHARACTERISTICS**

Price to Book Ratio: 1.83x Price to Earnings Ratio: 14.62x

Standard Deviation (3y): 15.28

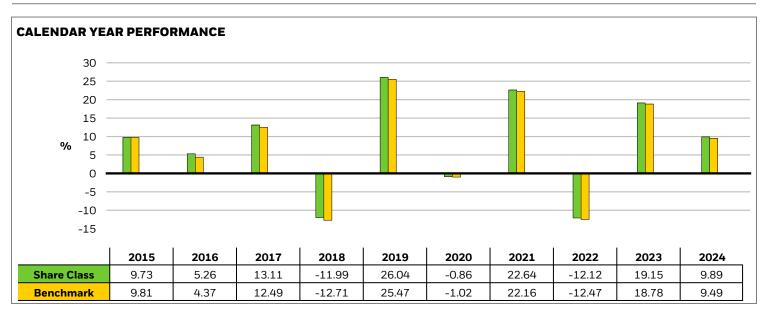
3y Beta: 1.00

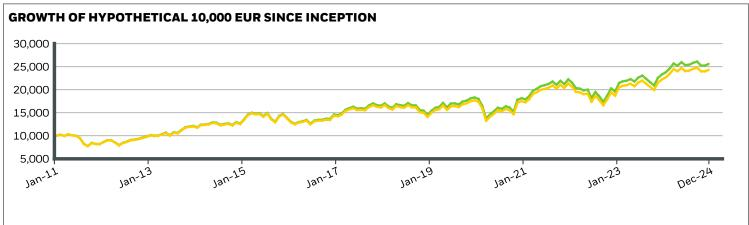
Number of Holdings: 221

#### **PORTFOLIO MANAGER(S)**

Dharma Laloobhai Group Index Equity PM Core DM EMEA

# iShares EMU Index Fund (IE) Inst Euro BlackRock Index Selection Fund





| CUMULATIVE & ANNUALISED PERFORMANCE |      |       |              |                     |      |      |      |                    |  |
|-------------------------------------|------|-------|--------------|---------------------|------|------|------|--------------------|--|
|                                     |      | C     | UMULATIVE (% | ANNUALISED (% p.a.) |      |      |      |                    |  |
|                                     | 1m   | 3m    | 6m           | YTD                 | ly   | Зу   | 5у   | Since<br>Inception |  |
| Share Class                         | 1.39 | -1.92 | 1.07         | 9.89                | 9.89 | 4.79 | 6.95 | 7.02               |  |
| Benchmark                           | 1.38 | -1.94 | 1.07         | 9.49                | 9.49 | 4.41 | 6.60 | 6.63               |  |

The figures shown relate to past performance. Past performance is not a reliable indicator of current or future performance and should not be the sole factor of consideration when selecting a product or strategy. Share Class and Benchmark performance displayed in EUR, hedged share class benchmark performance is displayed in EUR. Performance is shown on a Net Asset Value (NAV) basis, with gross income reinvested where applicable. The return of your investment may increase or decrease as a result of currency fluctuations if your investment is made in a currency other than that used in the past performance calculation. **Source:** BlackRock

Share Class iShares EMU Index Fund (IE)Inst Euro Benchmark MSCI EMU Index

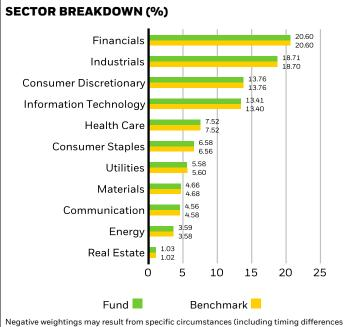
Contact Us For EMEA: +353 1 612 3394 • www.blackrock.com • investor.services@blackrock.com



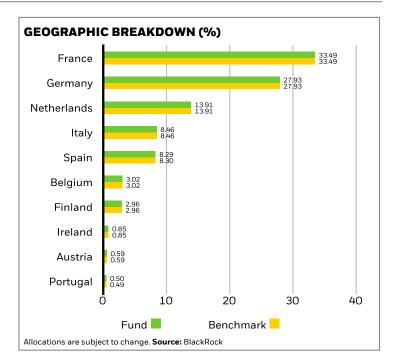
# iShares EMU Index Fund (IE) Inst Euro BlackRock Index Selection Fund



| TOP 10 HOLDINGS (%)        |        |
|----------------------------|--------|
| ASML HOLDING NV            | 5.27%  |
| SAP                        | 4.79%  |
| LVMH                       | 3.40%  |
| SIEMENS N AG               | 2.78%  |
| SCHNEIDER ELECTRIC         | 2.56%  |
| ALLIANZ                    | 2.26%  |
| TOTALENERGIES              | 2.24%  |
| SANOFI SA                  | 2.08%  |
| DEUTSCHE TELEKOM N AG      | 1.96%  |
| AIRBUS GROUP               | 1.79%  |
| Total of Portfolio         | 29.13% |
| Holdings subject to change |        |



Negative weightings may result from specific circumstances (including timing differences between trade and settlement dates of securities purchased by the funds) and/or the use of certain financial instruments, including derivatives, which may be used to gain or reduce market exposure and/or risk management. Allocations are subject to change





#### GLOSSARY

SFDR Classification: Article 8: Products that promote environmental or social characteristics and promote good governance practices. Article 9: Products that have sustainable investments as an objective and follow good governance practices. Other: Products that do not meet the criteria to be classified as Article 8 or 9.

**Price to Earnings:** A valuation ratio of a company's current share price compared to its per-share earnings in the current forecast year, calculated as current share price divided by current earnings per share.

Data Coverage % is available input data for rating calculation at the Pillar level

## **IMPORTANT INFORMATION:**

\*\*The Morningstar Medalist RatingTM is the summary expression of Morningstar's forward-looking analysis of investment strategies using a rating scale of Gold, Silver, Bronze, Neutral, and Negative. The ratings indicate which investments Morningstar believes are likely to outperform a relevant index or peer group average on a risk-adjusted basis over time. Analysts assign three pillar ratings (People, Parent and Process) based on their qualitative assessment, subject to the oversight of the Analyst Rating Committee, and monitor and reevaluate them at least every 14 months. For more detailed information about these ratings and methodology, please go to global.morningstar.com/managerdisclosures. The ratings are not statements of fact, nor credit or risk ratings. The rating (i) should not be used as the sole basis in evaluating an investment product, (ii) involves unknown risks which may cause expectations not to occur or to differ from what was expected, (iii) are not guaranteed to be based on complete or accurate assumptions, (iv) involve the risk that the return target will not be met due to unforeseen changes in management, technology, economic development, interest rate development, operating and/or material costs, competitive pressure, supervisory law, exchange and tax rates, and/or

In the UK and Non-European Economic Area (EEA) countries: this is issued by BlackRock Investment Management (UK) Limited, authorised and regulated by the Financial Conduct Authority. Registered office: 12 Throgmorton Avenue, London, EC2N 2DL. Tel: + 44 (0)20 7743 3000. Registered in England and Wales No. 02020394. For your protection telephone calls are usually recorded. Please refer to the Financial Conduct Authority website for a list of authorised activities conducted by BlackRock.

changes in political and social conditions, and (v) should not be considered an offer or solicitation to buy or sell the investment product.

BlackRock Index Selection Funds (ISF): Fund name is a sub fund of BlackRock Index Selection Fund (the Fund). The Fund is organised under the laws of Ireland and authorised by the Central Bank of Ireland as UCITS for the purposes of the UCITS Regulations. Investment in the sub-fund(s) is only open to 'Qualified Holders', as defined in the relevant Fund Prospectus. In the UK subscriptions in BISF are valid only if made on the basis of the current Prospectus, the most recent financial reports and the Key Investor Information Document, and in EEA and Switzerland subscriptions in BISF are valid only if made on the basis of the current Prospectus, the most recent financial reports and the Packaged Retail and Insurance-based Investment Products Key Information Document (PRIIPs KID) which are available in registered jurisdictions and local language where they are registered, these can be found at www.blackrock.com on the relevant product pages. Investors should understand all characteristics of the funds objective before investing, if applicable this includes sustainable disclosures and sustainable related characteristics of the fund as found in the prospectus, which can be found www.blackrock.com on the relevant product pages for where the fund is registered for sale. PRIIPs KID and application forms may not be available to investors in certain jurisdictions where the Fund in question has not been authorised. BlackRock may terminate marketing at any time. For information on investor rights and how to raise complaints please go to https://www.blackrock.com/ corporate/compliance/investor-right available in in local language in registered jurisdictions.

Any research in this document has been procured and may have been acted on by BlackRock for its own purpose. The results of such research are being made available only incidentally. The views expressed do not constitute investment or any other advice and are subject to change. They do not necessarily reflect the views of any company in the BlackRock Group or any part thereof and no assurances are made as to their accuracy.

This document is for information purposes only and does not constitute an offer or invitation to anyone to invest in any BlackRock funds and has not been prepared in connection with any such offer.

© 2025 BlackRock, Inc. All Rights reserved. BLACKROCK, BLACKROCK SOLUTIONS and iSHARES are trademarks of BlackRock, Inc. or its affiliates. All other trademarks are those of their respective owners.

**Price to Book Ratio:** represents the ratio of the current closing price of the share to the latest quarter's book value per share.

Analyst Driven % is the analyst input into the overall rating assignment, including direct analyst coverage and inheritance of an analyst-rated pillar