PASSIVE

iShares Emerging Markets Local Government Bond Index Fund (IE)

Class Inst Acc U.S. Dollar

BlackRock Fixed Income Dublin Funds Plc

Unless otherwise stated, Performance, Portfolio Breakdowns and Net Asset information as at: 31-Dec-2024. All other data as at 16-Jan-2025.

This document is marketing material. For Investors in the UK. Investors should read the KIID/PRIIPs document and prospectus prior to investing, and should refer to the prospectus for the funds full list of risks.

FUND OVERVIEW

- The Fund aims to achieve a total return on your investment, through a combination of capital growth and income, which reflects the return of the J.P. Morgan Government Bond Index - Emerging Market Global Diversified Index, the Fund's benchmark index (Index).
- The Fund invests predominantly in fixed income (FI) securities (such as bonds) that make up the Index. The Index is comprised of local currency denominated fixed rate FI securities issued by emerging market sovereign and guasi-sovereign entities. Quasisovereign entities must be 100% guaranteed or 100% owned by the relevant sovereign entity.
- At the time of purchase, the FI securities may be investment grade (i.e. meet a specified level of credit worthiness) non-investment grade or unrated. Below investment grade FI securities may constitute a significant portion of the Index. Such securities may be rated or are deemed by the investment manager to be of equivalent rating. If the credit rating of a FI security is downgraded, the Fund may continue to hold this, until it is practicable to sell the position.

RISK INDICATOR

Lower Risk

Potentially Lower Rewards

Higher Risk

Potentially Higher Rewards



CAPITAL AT RISK: The value of investments and the income from them can fall as well as rise and are not guaranteed. Investors may not get back the amount originally invested.

KEY RISKS:

- Changes to interest rates, credit risk and/or issuer defaults will have a significant impact on the performance of fixed income securities. Non-investment grade fixed income securities can be more sensitive to changes in these risks than higher rated fixed income securities. Potential or actual credit rating downgrades may increase the level of risk.
- Emerging markets are generally more sensitive to economic and political conditions than developed markets. Other factors include greater 'Liquidity Risk', restrictions on investment or transfer of assets, failed/delayed delivery of securities or payments to the Fund and sustainability-related risks.
- Currency Risk: The Fund invests in other currencies. Changes in exchange rates will therefore affect the value of the investment.
- Fixed income securities issued or guaranteed by government entities in emerging markets generally experience higher 'Credit Risk' than developed economies.
- Counterparty Risk: The insolvency of any institutions providing services such as safekeeping of assets or acting as counterparty to derivatives or other instruments, may expose the Fund to financial loss.
- Credit Risk: The issuer of a financial asset held within the Fund may not pay income or repay capital to the Fund when due.
- Liquidity Risk: Lower liquidity means there are insufficient buyers or sellers to allow the Fund to sell or buy investments readily.



KEY FACTS

Asset Class : Fixed Income Benchmark: J.P. Morgan GBI-EM Global **Diversified Index** Fund Launch Date: 04-May-2018 Share Class Launch Date: 27-Jul-2023 Share Class Currency : USD Use of Income : Accumulating Net Assets of Fund (M): 1,653.37 USD Morningstar Category : -SFDR Classification : Other Domicile : Ireland ISIN: IE0000ZZKBN3 Management Company : BlackRock Asset Management Ireland Limited Analyst-Driven %ⁱ: 20.00%

Data Coverage %ⁱ:77.00%

FEES AND CHARGES

Annual Management Fee: 0.20%

Ongoing Charge: 0.30%

Performance Fee: 0.00%

DEALING INFORMATION

Dealing Frequency: Daily, forward pricing basis Settlement : Trade Date + 3 days

PORTFOLIO CHARACTERISTICS

Effective Duration: 5.27 vrs

Average Weighted Maturity: 7.74 yrs

Yield To Maturity: 6.96%

Number of Holdings: 333

PORTFOLIO MANAGER(S)

Samia Zhaibet

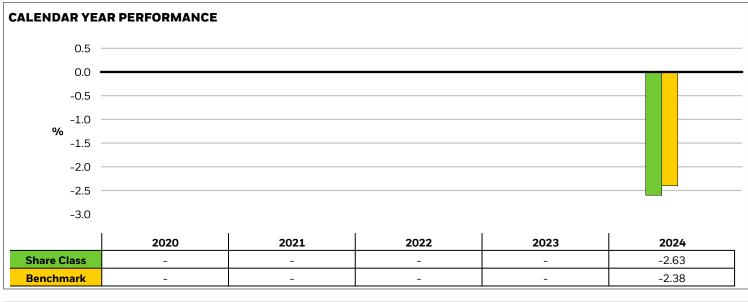


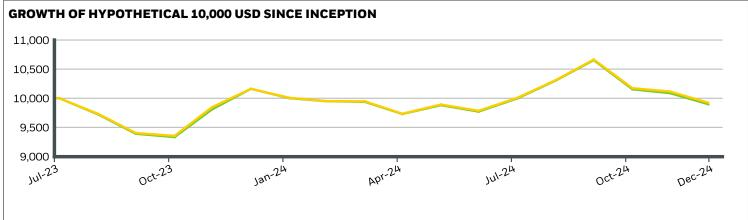
December 2024

iShares Emerging Markets Local Government Bond Index Fund (IE) Class Inst Acc U.S. Dollar



BlackRock Fixed Income Dublin Funds Plc





CUMULATIVE &	ANNUALISEI	D PERFORMA	NCE					
		UMULATIVE (%	ANNUALISED (% p.a.)					
	1m	3m	6m	YTD	ly	Зу	5у	Since Inception
Share Class	-1.91	-7.14	1.26	-2.63	-2.63	-	-	-0.77
Benchmark	-1.93	-6.98	1.38	-2.38	-2.38	-	-	-0.40

The figures shown relate to past performance. Past performance is not a reliable indicator of current or future performance and should not be the sole factor of consideration when selecting a product or strategy. Share Class and Benchmark performance displayed in USD, hedged share class benchmark performance is displayed in USD. Performance is shown on a Net Asset Value (NAV) basis, with gross income reinvested where applicable. The return of your investment may increase or decrease as a result of currency fluctuations if your investment is made in a currency other than that used in the past performance calculation. **Source:** BlackRock

Share Class Benchmark

ss iShares Emerging Markets Local Government Bond Index Fund (IE)Class Inst Acc U.S. Dollar

J.P. Morgan GBI-EM Global Diversified Index

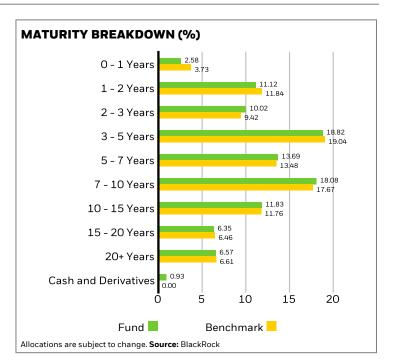
iShares Emerging Markets Local Government Bond Index Fund (IE) Class Inst Acc U.S. Dollar BlackRock Fixed Income Dublin Funds Plc

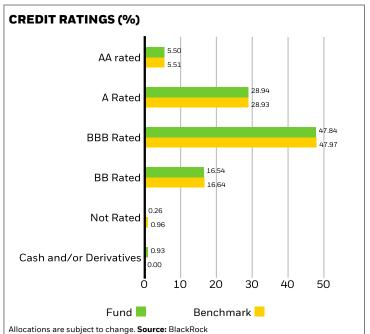


TOP 10 HOLDINGS (%)		
BRAZIL FEDERATIVE REPUBLIC OF (GOV 0 07/01/2026	1.37%	
CHINA PEOPLES REPUBLIC OF (GOVERNM 2.68 05/21/2030	1.13%	
CHINA PEOPLES REPUBLIC OF (GOVERNM 2.69 08/15/2032	1.10%	
SOUTH AFRICA (REPUBLIC OF) 8 01/31/2030	1.07%	
BRAZIL FEDERATIVE REPUBLIC OF (GOV 0 01/01/2026	0.99%	
SOUTH AFRICA (REPUBLIC OF) 8.75 02/28/2048	0.99%	
BRAZIL FEDERATIVE REPUBLIC OF (GO 10 01/01/2027	0.98%	
MEXICO (UNITED MEXICAN STATES) (GO 5.5 03/04/2027	0.94%	
SOUTH AFRICA (REPUBLIC OF) 10.5 12/21/2026	0.90%	
CHINA PEOPLES REPUBLIC OF (GOVERNM 2.8 03/24/2029	0.89%	
Total of Portfolio	10.36%	
Holdings subject to change		

SECTOR BREAKDOWN (%) 99.07 Treasury 100.00 0.93 Cash and/or Derivatives 0.00 0 15 30 45 60 75 90 105 Fund Benchmark Negative weightings may result from specific circumstances (including timing differences between trade and settlement dates of securities purchased by the funds) and/or the use of certain financial instruments, including derivatives, which may be used to gain or reduce

market exposure and/or risk management. Allocations are subject to change





GLOSSARY

SFDR Classification: Article 8: Products that promote environmental or social characteristics and promote good governance practices. **Article 9:** Products that have sustainable investments as an objective and follow good governance practices. **Other:** Products that do not meet the criteria to be classified as Article 8 or 9.

Yield to Maturity: Yield to Maturity (YTM) is the discount rate that equates the present value of bond's cash flows with its market price (including accrued interest). The fund YTM is the weighted average of fund's individual bond holding YTMs based upon Net Asset Value ('NAV'). The measure does not include fees and expenses. For callable bonds, YTM is the Yield-to-Worst.

Data Coverage % is available input data for rating calculation at the Pillar level

Effective Duration: Effective duration is a measure of a fund's interestrate sensitivity. Put simply, the longer a fund's duration, the more sensitive the fund is to shifts in interest rates. So a fund with a duration of 10 years is twice as volatile as a fund with a five-year duration.

Analyst Driven % is the analyst input into the overall rating assignment, including direct analyst coverage and inheritance of an analyst-rated pillar

IMPORTANT INFORMATION:

**The Morningstar Medalist RatingTM is the summary expression of Morningstar's forward-looking analysis of investment strategies using a rating scale of Gold, Silver, Bronze, Neutral, and Negative. The ratings indicate which investments Morningstar believes are likely to outperform a relevant index or peer group average on a risk-adjusted basis over time. Analysts assign three pillar ratings (People, Parent and Process) based on their qualitative assessment, subject to the oversight of the Analyst Rating Committee, and monitor and reevaluate them at least every 14 months. For more detailed information about these ratings and methodology, please go to global.morningstar.com/managerdisclosures. The ratings are not statements of fact, nor credit or risk ratings. The rating (i) should not be used as the sole basis in evaluating an investment product, (ii) involves unknown risks which may cause expectations not to occur or to differ from what was expected, (iii) are not guaranteed to be based on complete or accurate assumptions, (iv) involve the risk that the return target will not be met due to unforeseen changes in management, technology, economic development, interest rate development, operating and/or material costs, competitive pressure, supervisory law, exchange and tax rates, and/or changes in political and social conditions, and (v) should not be considered an offer or solicitation to buy or sell the investment product.

In the UK and Non-European Economic Area (EEA) countries: this is issued by BlackRock Investment Management (UK) Limited, authorised and regulated by the Financial Conduct Authority. Registered office: 12 Throgmorton Avenue, London, EC2N 2DL. Tel: + 44 (0)20 7743 3000. Registered in England and Wales No. 02020394. For your protection telephone calls are usually recorded. Please refer to the Financial Conduct Authority website for a list of authorised activities conducted by BlackRock.

Fixed Income Dublin Funds (FIDF): Fund name is a sub fund of BlackRock Fixed Income Dublin Funds (plc) (the Fund). The Fund is organised under the laws of Ireland and authorised by the Central Bank of Ireland as UCITS for the purposes of the UCITS Regulations. Investment in the subfund(s) is only open to 'Qualified Holders', as defined in the relevant Fund Prospectus. In the UK subscriptions in the Fund are valid only if made on the basis of the current Prospectus, the most recent financial reports and the Key Investor Information Document, and in EEA and Switzerland subscriptions in the Fund are valid only if made on the basis of the current Prospectus, the most recent financial reports and the Key Investor Information Document, and in EEA and Switzerland subscriptions in the Fund are valid only if made on the basis of the current Prospectus, the most recent financial reports and the Packaged Retail and Insurance-based Investment Products Key Information Document (PRIIPs KID) which are available in registered jurisdictions and local language where they are registered, these can be found at www.blackrock.com on the relevant product pages. Investors should understand all characteristics of the funds objective before investing, if applicable this includes sustainable disclosures and sustainable related characteristics of the fund as found in the prospectus, which can be found www.blackrock.com on the relevant product pages for where the fund is registered for sale. . Prospectuses, Key Investor Information Documents, PRIIPs KID and application forms may not be available to investors in certain jurisdictions where the Fund in question has not been authorised. BlackRock may terminate marketing at any time. For information on investor rights and how to raise complaints please go to https://www.blackrock.com/corporate/compliance/investor-right available in in local language in registered jurisdictions.

> Any research in this document has been procured and may have been acted on by BlackRock for its own purpose. The results of such research are being made available only incidentally. The views expressed do not constitute investment or any other advice and are subject to change. They do not necessarily reflect the views of any company in the BlackRock Group or any part thereof and no assurances are made as to their accuracy.

This document is for information purposes only and does not constitute an offer or invitation to anyone to invest in any BlackRock funds and has not been prepared in connection with any such offer.

© 2025BlackRock, Inc. All Rights reserved. BLACKROCK, BLACKROCK SOLUTIONS and iSHARES are trademarks of BlackRock, Inc. or its affiliates. All other trademarks are those of their respective owners.

