

# **BSF Emerging Companies Absolute Return Fund**

## **BlackRock**

### **December 2024**

## Class I4 British Pound BlackRock Strategic Funds

Unless otherwise stated, Performance, Portfolio Breakdowns and Net Asset information as at: 31-Dec-2024. All other data as at 10-Jan-2025.

This document is marketing material. For Investors in the UK. Investors should read the KIID/PRIIPs document and prospectus prior to investing, and should refer to the prospectus for the funds full list of risks.

#### **FUND OVERVIEW**

- The Fund aims to achieve positive absolute returns through a combination of capital growth and income on your investment regardless of market conditions.
- The Fund seeks to gain at least 60% of its investment exposure to equity securities (e.g. shares) and equity-related securities of 'emerging' companies domiciled in, or the main business of which is in, or have their primary listing in, the UK.
- The Fund will invest at least 70% of its assets in equity securities and other equity-related securities, including financial derivative instruments (FDIs) (i.e. investments whose prices are based on one or more underlying assets). The Fund may also, when determined appropriate, invest in fixed income (FI) securities, money market instruments (MMIs) (i.e. debt securities with short-term maturities), deposits and cash.

### **RISK INDICATOR**

Lower Risk
Potentially Lower Rewards

Potentially Higher Rewards

1 2 3 4 5 6 7

**CAPITAL AT RISK:** The value of investments and the income from them can fall as well as rise and are not guaranteed. Investors may not get back the amount originally invested.

#### **KEY RISKS:**

- Shares in smaller companies typically trade in less volume and experience greater price variations than larger companies.
- Investment risk is concentrated in specific sectors, countries, currencies or companies.
   This means the Fund is more sensitive to any localised economic, market, political, sustainability-related or regulatory events.
- The value of equities and equity-related securities can be affected by daily stock market movements. Other influential factors include political, economic news, company earnings and significant corporate events.
- Due to its investment strategy an 'Absolute Return' fund may not move in line with market trends or fully benefit from a positive market environment.
- Derivatives may be highly sensitive to changes in the value of the asset on which they are based and can increase the size of losses and gains, resulting in greater fluctuations in the value of the Fund. The impact to the Fund can be greater where derivatives are used in an extensive or complex way.
- Counterparty Risk: The insolvency of any institutions providing services such as safekeeping of assets or acting as counterparty to derivatives or other instruments, may expose the Fund to financial loss.
- Liquidity Risk: Lower liquidity means there are insufficient buyers or sellers to allow the Fund to sell or buy investments readily.

### **KEY FACTS**

Comparator\*1: 3 Month SONIA Compounded in

Arrears + 11.9 basis points spread

Asset Class: Equity

Fund Launch Date: 17-Oct-2018

Share Class Launch Date: 23-Oct-2019

**Share Class Currency :** GBP **Use of Income :** Distributing

Net Assets of Fund (M): 279.14 GBP

Morningstar Category: Long/Short Equity - UK

SFDR Classification: Other Domicile: Luxembourg ISIN: LU2066748497

Management Company: BlackRock

(Luxembourg) S.A.

### **FEES AND CHARGES**

Annual Management Fee: 1.00%

Ongoing Charge: 1.08%
Performance Fee: 20.00%

### **DEALING INFORMATION**

Dealing Frequency: Daily, forward pricing basis

Settlement: Trade Date + 3 days

### **PORTFOLIO CHARACTERISTICS**

Price to Book Ratio: 3.84x

Price to Earnings Ratio: 34.62x

Standard Deviation (3y): 9.63

3y Beta: 10.55

Number of Holdings: 228

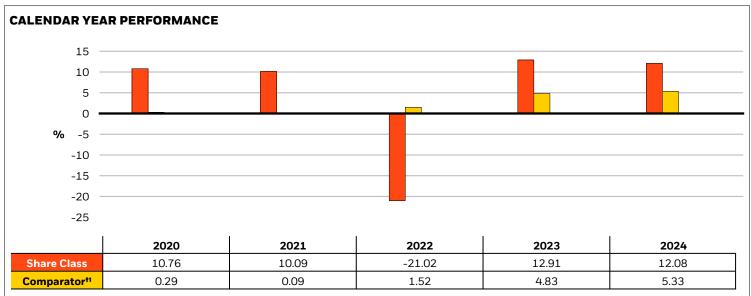
### **PORTFOLIO MANAGER(S)**

Dan Whitestone Matthew Betts

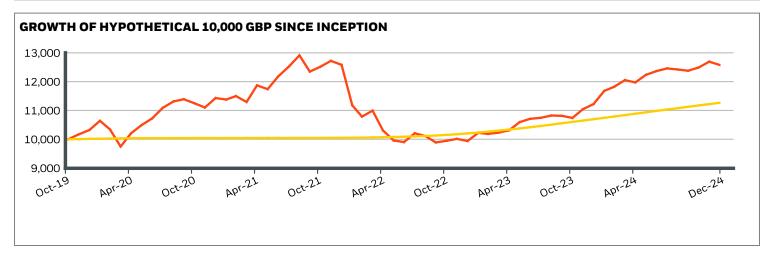
# **BSF Emerging Companies Absolute Return Fund**

## **BlackRock**

### Class I4 British Pound BlackRock Strategic Funds



**Z** During this period performance was achieved under circumstances that no longer apply.



CUMULATIVE & ANNUALISED PERFORMANCE									
	CUMULATIVE (%)					ANNUALISED (% p.a.)			
	1m	3m	6m	YTD	<b>1</b> y	Зу	5у	Since Inception	
Share Class	-0.91	1.61	1.72	12.08	12.08	-0.02	4.04	4.82	
Comparator <sup>†1</sup>	0.41	1.25	2.58	5.33	5.33	3.88	2.39	2.33	

The figures shown relate to past performance. Past performance is not a reliable indicator of current or future performance and should not be the sole factor of consideration when selecting a product or strategy. Share Class and Benchmark performance displayed in GBP, hedged share class benchmark performance is displayed in GBP. Performance is shown on a Net Asset Value (NAV) basis, with gross income reinvested where applicable. The return of your investment may increase or decrease as a result of currency fluctuations if your investment is made in a currency other than that used in the past performance calculation. **Source:** BlackRock

Share Class

BSF Emerging Companies Absolute Return FundClass I4 British Pound

Comparator<sup>†1</sup>

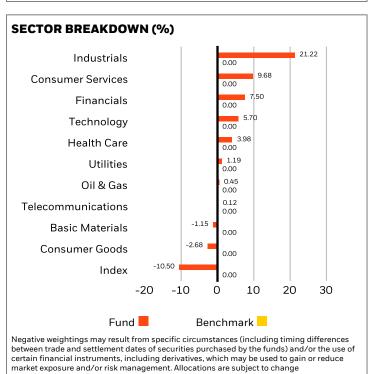
3 Month SONIA Compounded in Arrears + 11.9 basis points spread

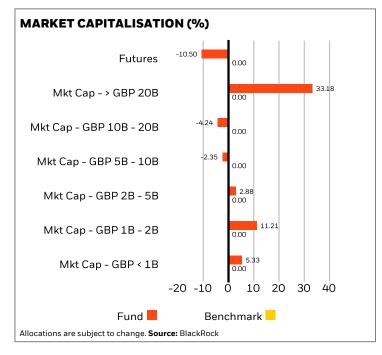
# **BSF Emerging Companies Absolute Return Fund**

## **BlackRock**

### Class I4 British Pound BlackRock Strategic Funds

TOP 10 HOLDINGS (%)	
MICROSOFT CORPORATION	3.16%
AMAZON.COM INC	2.85%
EXPERIAN PLC	2.46%
LONDON STOCK EXCHANGE GROUP PLC	2.21%
BREEDON GROUP PLC	2.13%
DSV A/S	2.11%
GREAT PORTLAND ESTATES PLC	2.08%
RELX PLC	2.00%
CRH PLC	1.93%
META PLATFORMS INC	1.90%
Total of Portfolio	22.83%
Holdings subject to change	





# BSF Emerging Companies Absolute Return Fund

## BlackRock

### Class I4 British Pound BlackRock Strategic Funds

#### **GLOSSARY**

**SFDR Classification: Article 8:** Products that promote environmental or social characteristics and promote good governance practices. **Article 9:** Products that have sustainable investments as an objective and follow good governance practices. **Other:** Products that do not meet the criteria to be classified as Article 8 or 9.

**Price to Earnings:** A valuation ratio of a company's current share price compared to its per-share earnings in the current forecast year, calculated as current share price divided by current earnings per share.

**Price to Book Ratio:** represents the ratio of the current closing price of the share to the latest quarter's book value per share.

#### IMPORTANT INFORMATION:

In the UK and Non-European Economic Area (EEA) countries: this is issued by BlackRock Investment Management (UK) Limited, authorised and regulated by the Financial Conduct Authority. Registered office: 12 Throgmorton Avenue, London, EC2N 2DL. Tel: + 44 (0)20 7743 3000. Registered in England and Wales No. 02020394. For your protection telephone calls are usually recorded. Please refer to the Financial Conduct Authority website for a list of authorised activities conducted by BlackRock.

BSF Funds: BlackRock Strategic Funds (BSF) is an open-ended investment company established and domiciled in Luxembourg which is available for sale in certain jurisdictions only. BSF is not available for sale in the U.S. or to U.S. persons. Product information concerning BSF should not be published in the U.S. BlackRock Investment Management (UK) Limited is the Principal Distributor of BSF and may terminate marketing at any time. In the UK, subscriptions in BSF are valid only if made on the basis of the current Prospectus, the most recent financial reports and the Key Investor Information Document, and in EEA and Switzerland subscriptions in BSF are valid only if made on the basis of the current Prospectus, the most recent financial reports and the Packaged Retail and Insurance-based Investment Products Key Information Document (PRIIPs KID) which are available in registered jurisdictions and local language where they are registered, these can be found at www.blackrock.com on the relevant product pages. Prospectuses, Key Investor Information Documents, PRIIPs KID and application forms may not be available to investors in certain jurisdictions where the Fund in question has not been authorised. Investors should understand all characteristics of the funds objective before investing, if applicable this includes sustainable disclosures and sustainable related characteristics of the fund as found in the prospectus, which can be found www.blackrock.com on the relevant product pages for where the fund is registered for sale. For information on investor rights and how to raise complaints please go to https://www.blackrock.com/corporate/compliance/investor-right available in in local language in registered jurisdictions.

Any research in this document has been procured and may have been acted on by BlackRock for its own purpose. The results of such research are being made available only incidentally. The views expressed do not constitute investment or any other advice and are subject to change. They do not necessarily reflect the views of any company in the BlackRock Group or any part thereof and no assurances are made as to their accuracy.

This document is for information purposes only and does not constitute an offer or invitation to anyone to invest in any BlackRock funds and has not been prepared in connection with any such offer.

©2025 BlackRock, Inc. All Rights reserved. BLACKROCK, BLACKROCK SOLUTIONS and iSHARES are trademarks of BlackRock, Inc. or its affiliates. All other trademarks are those of their respective owners.