

## BlackRock Managed Index Portfolios – Defensive Class D2 Hedged British Pound

## **BlackRock Strategic Funds**

Unless otherwise stated, Performance, Portfolio Breakdowns and Net Asset information as at: 31-Dec-2024. All other data as at 16-Jan-2025.

This document is marketing material. For Investors in the UK. Investors should read the KIID/PRIIPs document and prospectus prior to investing, and should refer to the prospectus for the funds full list of risks.

### **FUND OVERVIEW**

- The Fund aims to provide a return on your investment through a combination of capital growth and income commensurate with a defensive level of risk and in a manner consistent with the principles of environmental, social and governance (ESG) investing.
- The Fund will seek to achieve its investment objective by obtaining indirect exposure to equity securities (e.g. shares), equity-related (ER) securities, fixed income (FI) securities (such as bonds), FI-related securities, alternative assets (such as property and 'hard' commodities, but excluding 'soft' commodities), cash and deposits. FI securities include money market instruments (MMIs) (i.e. debt securities with short term maturities). ER securities and FI-related securities include financial derivative instruments (FDIs) (i.e. investments the prices of which are based on one or more underlying assets). 'Hard' commodities are commodities which are natural resources that are mined or extracted (e.g. gold, aluminium, copper, oil and natural gas) and 'soft' commodities which are agricultural products or livestock (e.g. corn, wheat, coffee, sugar, soybeans and pork).
- The Fund seeks to invest at least 80% of its total assets in accordance with its ESG Policy as disclosed in the Fund's ESG Policy in the Prospectus

### **RISK INDICATOR**

Potentially Lower Rewards

#### **Lower Risk**

Higher Risk

Potentially Higher Rewards



**CAPITAL AT RISK:** The value of investments and the income from them can fall as well as rise and are not guaranteed. Investors may not get back the amount originally invested.

#### **KEY RISKS:**

- Credit risk, changes to interest rates and/or issuer defaults will have a significant impact on the performance of fixed income securities. Potential or actual credit rating downgrades may increase the level of risk.
- The value of equities and equity-related securities can be affected by daily stock market movements. Other influential factors include political, economic news, company earnings and significant corporate events.
- The Fund seeks to exclude companies engaging in certain activities inconsistent with ESG criteria. Such ESG screening may reduce the potential investment universe and this may adversely affect the value of the Fund's investments compared to a fund without such screening.
- Counterparty Risk: The insolvency of any institutions providing services such as safekeeping of assets or acting as counterparty to derivatives or other instruments, may expose the Fund to financial loss.
- Liquidity Risk: Lower liquidity means there are insufficient buyers or sellers to allow the Fund to sell or buy investments readily.

#### **KEY FACTS**

Asset Class : Multi Asset Fund Launch Date : 10-Apr-2015 Share Class Launch Date : 10-Apr-2015 Fund Base Currency : EUR Share Class Currency : GBP Use of Income : Accumulating Net Assets of Fund (M) : 166.16 EUR Morningstar Category : GBP Allocation 20-40% Equity SFDR Classification : Article 8 Domicile : Luxembourg ISIN : LU1191062733

Management Company : BlackRock (Luxembourg) S.A.

#### FEES AND CHARGES

Annual Management Fee: 0.37% Ongoing Charge: 0.50%

Performance Fee: 0.00%

#### **DEALING INFORMATION**

**Dealing Frequency :** Daily, forward pricing basis **Settlement :** Trade Date + 3 days

#### **PORTFOLIO MANAGER(S)**

Rafael Iborra Christopher Downing Steve Walker December 2024

BlackRock

# **BlackRock Managed Index Portfolios -**Defensive **Class D2 Hedged British Pound**

## **BlackRock Strategic Funds CALENDAR YEAR PERFORMANCE** 16 -12 -8 – 4

2018

Share Class 4.62 4.31 -2.83 12.67 4.50 \_ -0.33 Z During this period performance was achieved under circumstances that no longer apply.

2017

**GROWTH OF HYPOTHETICAL 10,000 GBP SINCE INCEPTION** 13,000 12,000 11,000 10,000 9,000 Apr-16 Apr-17 Apr-18 Apr-19 Apr-20 Apr-21 Apr-22 Apr-23 Apr-24 Dec-24 Apr-15

| <b>CUMULATIVE &amp;</b> | UMULATIVE & ANNUALISED PERFORMANCE |      |      |      |      |                     |      |                    |  |  |
|-------------------------|------------------------------------|------|------|------|------|---------------------|------|--------------------|--|--|
|                         | CUMULATIVE (%)                     |      |      |      |      | ANNUALISED (% p.a.) |      |                    |  |  |
|                         | 1m                                 | 3m   | 6m   | YTD  | ly   | Зу                  | 5у   | Since<br>Inception |  |  |
| Share Class             | -0.79                              | 0.57 | 3.88 | 6.42 | 6.42 | -0.15               | 0.73 | 1.85               |  |  |

The figures shown relate to past performance. Past performance is not a reliable indicator of current or future performance and should not be the sole factor of consideration when selecting a product or strategy. Share Class and Benchmark performance displayed in GBP, hedged share class benchmark performance is displayed in EUR. Performance is shown on a Net Asset Value (NAV) basis, with gross income reinvested where applicable. The return of your investment may increase or decrease as a result of currency fluctuations if your investment is made in a currency other than that used in the past performance calculation. Source: BlackRock

Share Class

%

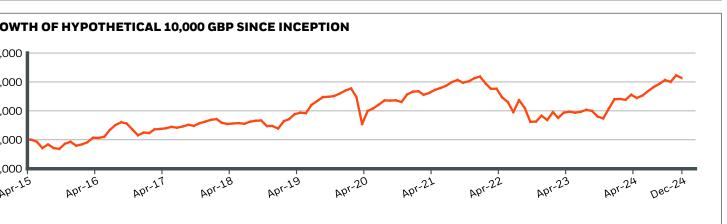
0 -4 -8 -12 --16

2015

2016

BlackRock Managed Index Portfolios - DefensiveClass D2 Hedged British Pound

**BlackRock** 



2019

2020

2021

2022

-12.35

2023

6.74

2024

6.42

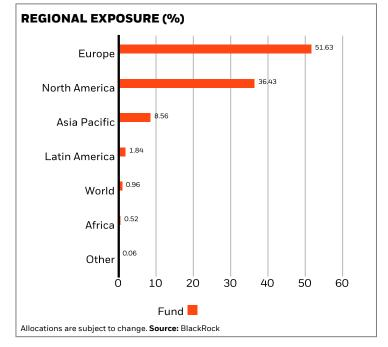
## BlackRock Managed Index Portfolios – Defensive Class D2 Hedged British Pound BlackRock Strategic Funds

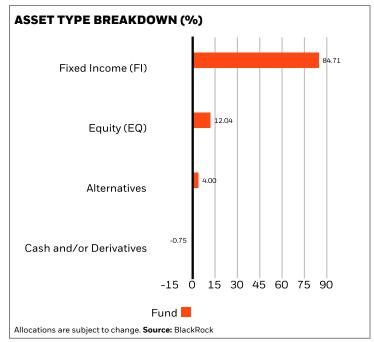
### **TOP 10 HOLDINGS (%)**

| ISHARES EUR GOVT BOND CLIMATE UCIT  | 14.15% |
|-------------------------------------|--------|
| ISHARES EUR CASH UCITS ETF EURHA    | 10.31% |
| ISHARES EURO CORP BOND ESG U EUR A  | 8.56%  |
| ISHS \$ TRSY BOND 3-7 YR UCITS ETF  | 8.06%  |
| ISHARES \$ TREASURY BOND 1-3YR UCIT | 6.42%  |
| ISHARES MSCI USA ESG ENHANCE USD A  | 6.23%  |
| ISHARES EB.REXX GOVERNMENT GERMANY  | 6.01%  |
| ISHS CHINA CNY BOND UCITS USD HD D  | 5.11%  |
| ISHARES \$ CORP BOND ESG UCIT USD A | 4.99%  |
| ISHARES JPM ESG \$ EM BOND USD A    | 4.80%  |
| Total of Portfolio                  | 74.64% |
| Holdings subject to change          |        |

## **PORTFOLIO CHARACTERISTICS**

Weighted Average Market Capitalization (M): 4,217 EUR Modified Duration: 4.03 Price to Book Ratio: 0.00x Price to Earnings Ratio: 0.00x Number of Holdings: 30





#### GLOSSARY

**SFDR Classification: Article 8:** Products that promote environmental or social characteristics and promote good governance practices. **Article 9:** Products that have sustainable investments as an objective and follow good governance practices. **Other:** Products that do not meet the criteria to be classified as Article 8 or 9.

**Modified Duration:** A measure of price sensitivity of a bond to changes in interest rates. The Modified Duration of the fund is calculated as the average of the underlying bonds' modified duration values, adjusted to take account of their relative weight (size) within the fund.

**Price to Earnings:** A valuation ratio of a company's current share price compared to its per-share earnings in the current forecast year, calculated as current share price divided by current earnings per share.

**Average Market Cap:** The average market capitalization of a fund's equity portfolio gives you a measure of the size of the companies in which the fund invests. Market capitalization is calculated by multiplying the number of a company's shares outstanding by its price per share.

**Price to Book Ratio:** represents the ratio of the current closing price of the share to the latest quarter's book value per share.

#### **IMPORTANT INFORMATION:**

In the UK and Non-European Economic Area (EEA) countries: this is issued by BlackRock Investment Management (UK) Limited, authorised and regulated by the Financial Conduct Authority. Registered office: 12 Throgmorton Avenue, London, EC2N 2DL. Tel: + 44 (0)20 7743 3000. Registered in England and Wales No. 02020394. For your protection telephone calls are usually recorded. Please refer to the Financial Conduct Authority website for a list of authorised activities conducted by BlackRock.

**BSF Funds:** BlackRock Strategic Funds (BSF) is an open-ended investment company established and domiciled in Luxembourg which is available for sale in certain jurisdictions only. BSF is not available for sale in the U.S. or to U.S. persons. Product information concerning BSF should not be published in the U.S. BlackRock Investment Management (UK) Limited is the Principal Distributor of BSF and may terminate marketing at any time. In the UK, subscriptions in BSF are valid only if made on the basis of the current Prospectus, the most recent financial reports and the Key Investor Information Document, and in EEA and Switzerland subscriptions in BSF are valid only if made on the basis of the current Prospectus, the most recent financial reports and the Packaged Retail and Insurance-based Investment Products Key Information Document (PRIIPs KID) which are available in registered jurisdictions and local language where they are registered, these can be found at www.blackrock.com on the relevant product pages. Prospectuses, Key Investor Information Documents, PRIIPs KID and application forms may not be available to investors in certain jurisdictions where the Fund in question has not been authorised. Investors should understand all characteristics of the funds objective before investing, if applicable this includes sustainable disclosures and sustainable related characteristics of the fund as found in the prospectus, which can be found www.blackrock.com on the relevant product pages for where the fund is registered for sale. For information on investor rights and how to raise complaints please go to https://www.blackrock.com/corporate/compliance/investor-right available in in local language in registered jurisdictions.

Any research in this document has been procured and may have been acted on by BlackRock for its own purpose. The results of such research are being made available only incidentally. The views expressed do not constitute investment or any other advice and are subject to change. They do not necessarily reflect the views of any company in the BlackRock Group or any part thereof and no assurances are made as to their accuracy.

This document is for information purposes only and does not constitute an offer or invitation to anyone to invest in any BlackRock funds and has not been prepared in connection with any such offer.

©2025 BlackRock, Inc. All Rights reserved. BLACKROCK, BLACKROCK SOLUTIONS and iSHARES are trademarks of BlackRock, Inc. or its affiliates. All other trademarks are those of their respective owners.