

**BlackRock** 

December 2024

Unless otherwise stated, Performance, Portfolio Breakdowns and Net Asset information as at: 31-Dec-2024. All other data as at 13-Jan-2025.

This document is marketing material. For Investors in the UK. Investors should read the KIID/PRIIPs document and prospectus prior to investing, and should refer to the prospectus for the funds full list of risks.

#### **FUND OVERVIEW**

- The Fund aims to provide a return on your investment, with a moderate level of risk, through a combination of capital growth and income on the Fund's assets.
- The Fund will seek to achieve its investment objective by obtaining indirect exposure to a broad range of asset classes, which may include equity and equity-related securities, fixed income and fixed income-related securities, alternative assets, cash and nearcash instruments. Exposure to these asset classes will be achieved through investment in shares or units of a concentrated portfolio of Collective investment schemes (CIS) (which themselves invest in a diversified portfolio of assets), including but not limited to exchange traded funds and index funds managed by an affiliate of the BlackRock Group and where determined appropriate, the Fund may invest directly in derivatives and near-cash instruments.
- The Fund will seek to maintain a moderate risk profile of the Fund's portfolio and will vary its underlying asset exposure in different market conditions. Given the moderate risk profile of the Fund, under normal market conditions the Fund will seek a higher exposure to equity securities, compared to a fund with a lower risk profile which would normally seek to have a higher exposure to fixed income securities.

## **RISK INDICATOR**

Lower Risk
Potentially Lower Rewards
Potentially Higher Rewards

1 2 3 4 5 6 7

**CAPITAL AT RISK:** The value of investments and the income from them can fall as well as rise and are not guaranteed. Investors may not get back the amount originally invested.

### KEY RISKS:

- Credit risk, changes to interest rates and/or issuer defaults will have a significant impact
  on the performance of fixed income securities. Potential or actual credit rating
  downgrades may increase the level of risk.
- The value of equities and equity-related securities can be affected by daily stock market
  movements, political factors, economic news, company earnings and significant
  corporate events.
- Counterparty Risk: The insolvency of any institutions providing services such as safekeeping of assets or acting as counterparty to derivatives or other instruments, may expose the Fund to financial loss.
- Credit Risk: The issuer of a financial asset held within the Fund may not pay income or repay capital to the Fund when due.
- Liquidity Risk: Lower liquidity means there are insufficient buyers or sellers to allow the Fund to sell or buy investments readily.

### **KEY FACTS**

 $\textbf{Constraint}^{\dagger 1} : \textbf{USD UCITS Moderate benchmark}$ 

without FX hedging

Asset Class: Multi Asset

Fund Launch Date: 15-Dec-2021

Share Class Launch Date: 25-Sept-2024

Share Class Currency: EUR
Use of Income: Accumulating
Net Assets of Fund (M): 17.69 EUR

Morningstar Category: SFDR Classification: Other
Domicile: Luxembourg
ISIN: LU2885244918

Management Company: BlackRock

(Luxembourg) S.A.

#### **FEES AND CHARGES**

Annual Management Fee: 0.32%

Ongoing Charge: 0.47% Performance Fee: 0.00%

### **DEALING INFORMATION**

**Dealing Frequency:** Daily, forward pricing basis

Settlement: Trade Date + 3 days

## **PORTFOLIO MANAGER(S)**

Rafael Iborra Claire Gallagher



CALENDAR YEAR PERI	FORMANCE
	Returns not available as there is less than one year performance data.
CROWTH OF HYBOTHE	TICAL 40 000 FUR CINICE INCERTION
GROWINGFHIPOINE	ETICAL 10,000 EUR SINCE INCEPTION
	Returns not available as there is less than one year performance data.
	,
CUMULATIVE & ANNU	ALISED PERFORMANCE
	Returns not available as there is less than one year performance data.
	o past performance. Past performance is not a reliable indicator of current or future performance and should no
	deration when selecting a product or strategy. Share Class and Benchmark performance displayed in EUR, hedged
	formance is displayed in EUR. Performance is shown on a Net Asset Value (NAV) basis, with gross income reinvested In of your investment may increase or decrease as a result of currency fluctuations if your investment is made in a
	ed in the past performance calculation. <b>Source:</b> BlackRock

Share Class

Constraint<sup>†1</sup>

BGF MyMap Moderate FundClass A2 Euro

USD UCITS Moderate benchmark without FX hedging

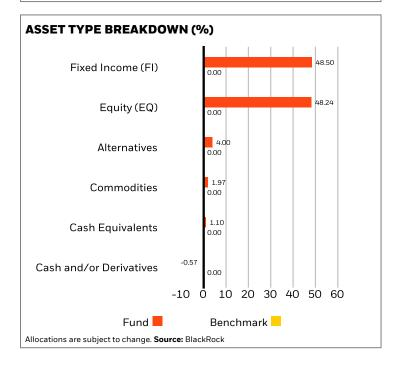
# **BlackRock**

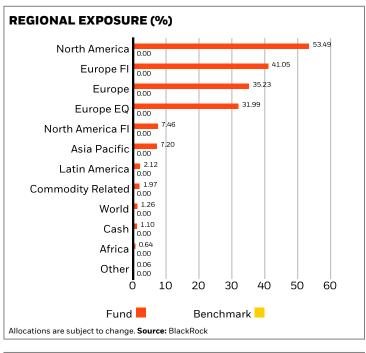
TOP 10 HOLDINGS (%)	
ISHARES CORE S&P 500 UCITS ETF USD	16.56%
ISHARES MSCI USA UCITS ETF USD ACC	16.07%
ISHARES CORE EUR GOVT BOND UCI EUR	10.05%
ISHARES CORE MSCI EUROPE UCITS ETF	6.79%
ISH \$ TRES BND 7-10 ETF USD	6.49%
ISH CORE UK GLTS ETF GBP DIST	5.56%
ISHARES JPM ESG \$ EM BOND USD D	4.97%
ISHARES MSCI EMERGING MARKETS UCIT	4.73%
ISHARES CORE EURO CORP BOND ETF	4.72%
ISHARES \$ CORP BOND UCITS ETF USD	4.06%
Total of Portfolio	80.00%
Holdings subject to change	


## **PORTFOLIO CHARACTERISTICS**

Weighted Average Market Capitalization (M): 22,035 EUR

Modified Duration: 2.68
Price to Book Ratio: 0.00x
Price to Earnings Ratio: 0.00x
Number of Holdings: 19







# **BlackRock**

### **GLOSSARY**

**SFDR Classification: Article 8:** Products that promote environmental or social characteristics and promote good governance practices. **Article 9:** Products that have sustainable investments as an objective and follow good governance practices. **Other:** Products that do not meet the criteria to be classified as Article 8 or 9.

**Modified Duration:** A measure of price sensitivity of a bond to changes in interest rates. The Modified Duration of the fund is calculated as the average of the underlying bonds' modified duration values, adjusted to take account of their relative weight (size) within the fund.

**Price to Earnings:** A valuation ratio of a company's current share price compared to its per-share earnings in the current forecast year, calculated as current share price divided by current earnings per share.

**Average Market Cap:** The average market capitalization of a fund's equity portfolio gives you a measure of the size of the companies in which the fund invests. Market capitalization is calculated by multiplying the number of a company's shares outstanding by its price per share.

**Price to Book Ratio:** represents the ratio of the current closing price of the share to the latest quarter's book value per share.

#### IMPORTANT INFORMATION:

In the UK and Non-European Economic Area (EEA) countries: this is issued by BlackRock Investment Management (UK) Limited, authorised and regulated by the Financial Conduct Authority. Registered office: 12 Throgmorton Avenue, London, EC2N 2DL. Tel: + 44 (0)20 7743 3000. Registered in England and Wales No. 02020394. For your protection telephone calls are usually recorded. Please refer to the Financial Conduct Authority website for a list of authorised activities conducted by BlackRock.

**BGF Funds:** BlackRock Global Funds (BGF) is an open-ended investment company established and domiciled in Luxembourg which is available for sale in certain jurisdictions only. BGF is not available for sale in the U.S. or to U.S. persons. Product information concerning BGF should not be published in the U.S. BlackRock Investment Management (UK) Limited is the Principal Distributor of BGF and may terminate marketing at any time. In the UK subscriptions in BGF are valid only if made on the basis of the current Prospectus, the most recent financial reports and the Key Investor Information Document, and in EEA and Switzerland subscriptions in BGF are valid only if made on the basis of the current Prospectus, the most recent financial reports and the Packaged Retail and Insurance-based Investment Products Key Information Document (PRIIPs KID), which are available in the jurisdictions and local language where they are registered, these can be found at www.blackrock.com on the relevant product pages. Prospectuses, Key Investor Information Documents, PRIIPs KID and application forms may not be available to investors in certain jurisdictions where the Fund in question has not been authorised. Investors should understand all characteristics of the funds objective before investing, if applicable this includes sustainable disclosures and sustainable related characteristics of the fund as found in the prospectus, which can be found www.blackrock.com on the relevant product pages for where the fund is registered for sale.For information on investor rights and how to raise complaints please go to https://www.blackrock.com/corporate/compliance/investor-right available in in local language in registered jurisdictions.

Any research in this document has been procured and may have been acted on by BlackRock for its own purpose. The results of such research are being made available only incidentally. The views expressed do not constitute investment or any other advice and are subject to change. They do not necessarily reflect the views of any company in the BlackRock Group or any part thereof and no assurances are made as to their accuracy.

This document is for information purposes only and does not constitute an offer or invitation to anyone to invest in any BlackRock funds and has not been prepared in connection with any such offer.

© 2025 BlackRock, Inc. All Rights reserved. BLACKROCK, BLACKROCK SOLUTIONS and iSHARES are trademarks of BlackRock, Inc. or its affiliates. All other trademarks are those of their respective owners.