

BlackRock.

December 2024

Unless otherwise stated, Performance, Portfolio Breakdowns and Net Asset information as at: 31-Dec-2024. All other data as at 10-Jan-2025.

This document is marketing material. For Investors in the UK. Investors should read the KIID/PRIIPs document and prospectus prior to investing, and should refer to the prospectus for the funds full list of risks.

FUND OVERVIEW

- The Fund aims to provide a return on your investment through a combination of capital growth and income on the Fund's assets over the long term (at least five consecutive years) by investing in a global portfolio of fixed income instruments which have a positive social and/or environmental impact.
- The Fund invests globally at least 80% of its total assets in "impact" investments which are those made with the intention to generate positive, measurable social and/ or environmental impact alongside a financial return. More than 90% of the issuers of securities the Fund invests in are environmental, social and governance (ESG) rated or have been analysed for ESG. The Fund may invest in the full spectrum of available fixed income securities, including non-investment grade. Currency exposure is flexibly managed.
- The IA will also employ a proprietary methodology to assess investments based on the extent to which they are associated with positive or negative externalities, that is environmental and social benefits or costs as defined by the IA.


RISK INDICATOR

Lower Risk

Potentially Lower Rewards

Higher Risk

Potentially Higher Rewards



CAPITAL AT RISK: The value of investments and the income from them can fall as well as rise and are not guaranteed. Investors may not get back the amount originally invested.

KEY RISKS:

- Changes to interest rates, credit risk and/or issuer defaults will have a significant impact on the performance of fixed income securities. Non-investment grade fixed income securities can be more sensitive to changes in these risks than higher rated fixed income securities. Potential or actual credit rating downgrades may increase the level of risk.
- Derivatives may be highly sensitive to changes in the value of the asset on which they are based and can increase the size of losses and gains, resulting in greater fluctuations in the value of the Fund. The impact to the Fund can be greater where derivatives are used in an extensive or complex way.
- The Fund seeks to exclude companies engaging in certain activities inconsistent with ESG criteria. Investors should therefore make a personal ethical assessment of the Fund's ESG screening prior to investing in the Fund. Such ESG screening may adversely affect the value of the Fund's investments compared to a fund without such screening.
- Counterparty Risk: The insolvency of any institutions providing services such as safekeeping of assets or acting as counterparty to derivatives or other instruments, may expose the Fund to financial loss.
- Credit Risk: The issuer of a financial asset held within the Fund may not pay income or repay capital to the Fund when due.
- Liquidity Risk: Lower liquidity means there are insufficient buyers or sellers to allow the Fund to sell or buy investments readily.

KEY FACTS

Constraint¹¹: ICE Green, Social & Sustainable Bond Index, EUR Hedged Index (EUR) Asset Class : Fixed Income Fund Launch Date : 06-Oct-2022 Share Class Launch Date : 06-Oct-2022 Share Class Currency : EUR Use of Income : Accumulating Net Assets of Fund (M) : 81.61 EUR Morningstar Category : -SFDR Classification : Article 9 Domicile : Luxembourg ISIN : LU2474806416 Management Company : BlackRock (Luxembourg) S.A.

FEES AND CHARGES

Annual Management Fee: 0.25%

Ongoing Charge: 0.29%

Performance Fee: 0.00%

DEALING INFORMATION

Dealing Frequency : Daily, forward pricing basis **Settlement :** Trade Date + 3 days

PORTFOLIO CHARACTERISTICS

Effective Duration: 6.07 yrs

Average Weighted Maturity: 8.38 yrs

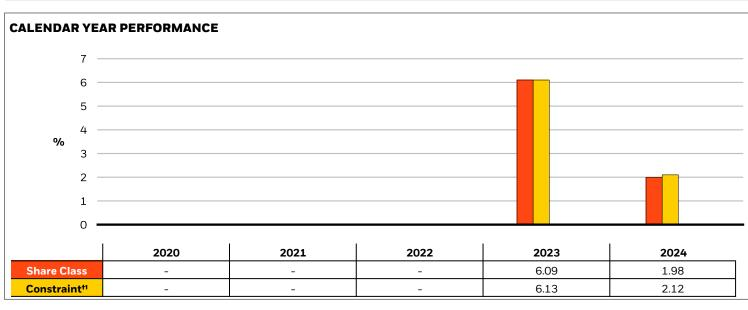
Yield To Maturity : 4.21%

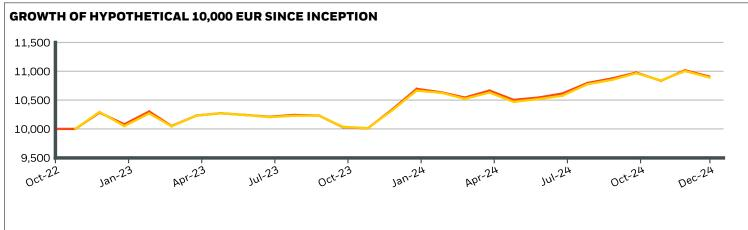
Number of Holdings: 349

PORTFOLIO MANAGER(S)

Russell Brownback Ashley Schulten Ronald van Loon Georgie Merson Dylan Price Emily Weng

BlackRock





CUMULATIVE & ANNUALISED PERFORMANCE									
		C	UMULATIVE (%	ANNUALISED (% p.a.)					
	1m	3m	6m	YTD	ly	Зу	5у	Since Inception	
Share Class	-1.01	-0.64	2.75	1.98	1.98	-	-	3.63	
Constraint ¹¹	-1.02	-0.68	2.97	2.12	2.12	-	-	3.61	

The figures shown relate to past performance. Past performance is not a reliable indicator of current or future performance and should not be the sole factor of consideration when selecting a product or strategy. Share Class and Benchmark performance displayed in EUR, hedged share class benchmark performance is displayed in EUR. Performance is shown on a Net Asset Value (NAV) basis, with gross income reinvested where applicable. The return of your investment may increase or decrease as a result of currency fluctuations if your investment is made in a currency other than that used in the past performance calculation. **Source:** BlackRock

Share Class BGF Impact Bond FundClass ZI2 Euro

Constraint¹¹

ICE Green, Social & Sustainable Bond Index, EUR Hedged Index (EUR)

BlackRock.

23.88

25

17.60

20

15

9.97

8.21

8.83

10

Benchmark

7.60

3.77

5

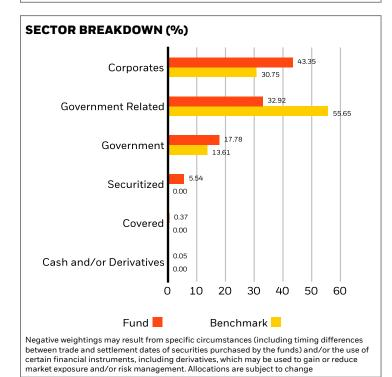
0.05

0.00

ō

.18

TOP 10 HOLDINGS (%)	
UK CONV GILT 0.875 07/31/2033	3.74%
EUROPEAN UNION RegS 2.625 02/04/2048	2.40%
FRANCE (REPUBLIC OF) 1.75 06/25/2039	2.38%
AGENCE FRANCAISE DE DEVELOPPEMENT MT RegS 0.125 09/29/2031	N 2.11%
	2.0494
FHLMC 30YR UMBS	2.04%
CANADA (GOVERNMENT OF) 2.25 12/01/2029	1.80%
IBERDROLA INTERNATIONAL BV NC6 RegS 1.45	5 1.55%
FNMA 30YR UMBS	1.40%
GNMA2 30YR	1.32%
SOCIETE DU GRAND PARIS MTN RegS 1.125 05/25/2034	1.22%
Total of Portfolio	19.96%
Holdings subject to change	



MATURITY BREAKDOWN (%) 0 - 1 Years 1 - 2 Years 2 - 3 Years 3 - 5 Years 5 - 7 Years 1.10 7.39 1.10 7.39 9.84 10.25 16.98 20.14 19.20

7 - 10 Years

10 - 15 Years

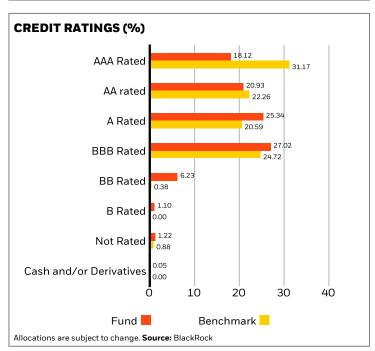
15 - 20 Years

Cash and Derivatives

20+ Years

Fund

Allocations are subject to change. Source: BlackRock



GLOSSARY

SFDR Classification: Article 8: Products that promote environmental or social characteristics and promote good governance practices. **Article 9:** Products that have sustainable investments as an objective and follow good governance practices. **Other:** Products that do not meet the criteria to be classified as Article 8 or 9.

Yield to Maturity: Yield to Maturity (YTM) is the discount rate that equates the present value of bond's cash flows with its market price (including accrued interest). The fund YTM is the weighted average of fund's individual bond holding YTMs based upon Net Asset Value ('NAV'). The measure does not include fees and expenses. For callable bonds, YTM is the Yield-to-Worst.

IMPORTANT INFORMATION:

In the UK and Non-European Economic Area (EEA) countries: this is issued by BlackRock Investment Management (UK) Limited, authorised and regulated by the Financial Conduct Authority. Registered office: 12 Throgmorton Avenue, London, EC2N 2DL. Tel: + 44 (0)20 7743 3000. Registered in England and Wales No. 02020394. For your protection telephone calls are usually recorded. Please refer to the Financial Conduct Authority website for a list of authorised activities conducted by BlackRock.

BGF Funds: BlackRock Global Funds (BGF) is an open-ended investment company established and domiciled in Luxembourg which is available for sale in certain jurisdictions only. BGF is not available for sale in the U.S. or to U.S. persons. Product information concerning BGF should not be published in the U.S. BlackRock Investment Management (UK) Limited is the Principal Distributor of BGF and may terminate marketing at any time. In the UK subscriptions in BGF are valid only if made on the basis of the current Prospectus, the most recent financial reports and the Key Investor Information Document, and in EEA and Switzerland subscriptions in BGF are valid only if made on the basis of the current Prospectus, the most recent financial reports and the Packaged Retail and Insurance-based Investment Products Key Information Document (PRIIPs KID), which are available in the jurisdictions and local language where they are registered, these can be found at www.blackrock.com on the relevant product pages. Prospectuses, Key Investor Information Documents, PRIIPs KID and application forms may not be available to investors in certain jurisdictions where the Fund in question has not been authorised. Investors should understand all characteristics of the funds objective before investing, if applicable this includes sustainable disclosures and sustainable related characteristics of the fund as found in the prospectus, which can be found www.blackrock.com on the relevant product pages for where the fund is registered for sale.For information on investor rights and how to raise complaints please go to https://www.blackrock.com/corporate/compliance/investor-right available in in local language in registered jurisdictions.

Any research in this document has been procured and may have been acted on by BlackRock for its own purpose. The results of such research are being made available only incidentally. The views expressed do not constitute investment or any other advice and are subject to change. They do not necessarily reflect the views of any company in the BlackRock Group or any part thereof and no assurances are made as to their accuracy.

This document is for information purposes only and does not constitute an offer or invitation to anyone to invest in any BlackRock funds and has not been prepared in connection with any such offer.

© 2025 BlackRock, Inc. All Rights reserved. BLACKROCK, BLACKROCK SOLUTIONS and iSHARES are trademarks of BlackRock, Inc. or its affiliates. All other trademarks are those of their respective owners.

Effective Duration: Effective duration is a measure of a fund's interestrate sensitivity. Put simply, the longer a fund's duration, the more sensitive the fund is to shifts in interest rates. So a fund with a duration of 10 years is twice as volatile as a fund with a five-year duration.