

BGF Global High Yield Bond Fund Class I2 Hedged Euro BlackRock Global Funds

BlackRock.

December 2024

Unless otherwise stated, Performance, Portfolio Breakdowns and Net Asset information as at: 31-Dec-2024. All other data as at 10-Jan-2025.

This document is marketing material. For Investors in the UK. Investors should read the KIID/PRIIPs document and prospectus prior to investing, and should refer to the prospectus for the funds full list of risks.

FUND OVERVIEW

- The Fund aims to maximise the return on your investment through a combination of capital growth and income on the Fund's assets and invest in a manner consistent with the principles of environmental, social and governance (ESG) investing.
- The Fund invests globally at least 70% of its total assets in fixed income securities. These include bonds and money market instruments (i.e. debt securities with short term maturities).
- The fixed income securities may be issued by governments, government agencies, companies and supranationals (e.g. the International Bank for Reconstruction and Development).

RISK INDICATOR

Lower Risk

Potentially Lower Rewards

Higher Risk

Potentially Higher Rewards



CAPITAL AT RISK: The value of investments and the income from them can fall as well as rise and are not guaranteed. Investors may not get back the amount originally invested.

KEY RISKS

- Non-investment grade fixed income securities are more sensitive to changes in interest rates and present greater 'Credit Risk' than higher rated fixed income securities.
- Derivatives may be highly sensitive to changes in the value of the asset on which they are based and can increase the size of losses and gains, resulting in greater fluctuations in the value of the Fund. The impact to the Fund can be greater where derivatives are used in an extensive or complex way.
- The Fund seeks to exclude companies engaging in certain activities inconsistent with ESG criteria. Investors should therefore make a personal ethical assessment of the Fund's ESG screening prior to investing in the Fund. Such ESG screening may adversely affect the value of the Fund's investments compared to a fund without such screening.
- Counterparty Risk: The insolvency of any institutions providing services such as safekeeping of assets or acting as counterparty to derivatives or other instruments, may expose the Fund to financial loss.
- Credit Risk: The issuer of a financial asset held within the Fund may not pay income or repay capital to the Fund when due.
- Liquidity Risk: Lower liquidity means there are insufficient buyers or sellers to allow the Fund to sell or buy investments readily.

KEY FACTS

Target" : ICE BofAML Global High Yield Constrained USD Hedged Index Asset Class : Fixed Income Fund Launch Date : 22-Dec-1998 Share Class Launch Date : 28-Mar-2018 Fund Base Currency : USD Share Class Currency : EUR Use of Income : Accumulating Net Assets of Fund (M) : 1,945.28 USD

Morningstar Category : -

SFDR Classification : Article 8

Domicile : Luxembourg

ISIN: LU1791806000

Management Company : BlackRock (Luxembourg) S.A.

FEES AND CHARGES

Annual Management Fee: 0.55%

Ongoing Charge: 0.60%

Performance Fee: 0.00%

DEALING INFORMATION

Dealing Frequency : Daily, forward pricing basis **Settlement :** Trade Date + 3 days

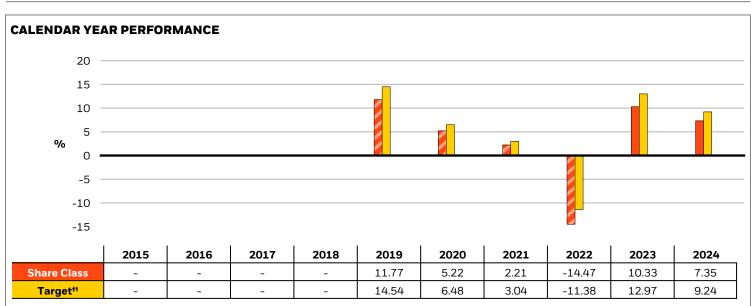
PORTFOLIO CHARACTERISTICS

Effective Duration : 3.14 yrs Average Weighted Maturity : 4.30 yrs Yield To Maturity : 7.41% Standard Deviation (3y) : 8.08 3y Beta : 0.99 Number of Holdings : 1,097

PORTFOLIO MANAGER(S)

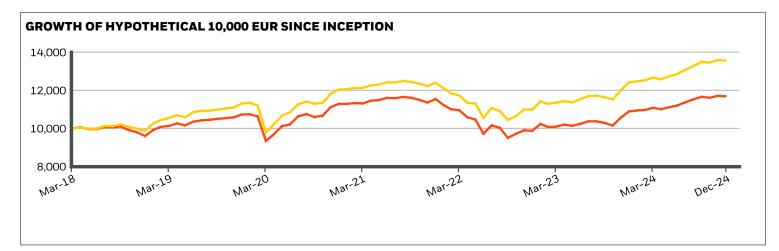
David Delbos Jose Aguilar Mitchell Garfin James Turner

BGF Global High Yield Bond Fund Class I2 Hedged Euro BlackRock Global Funds



BlackRock

Z During this period performance was achieved under circumstances that no longer apply.



CUMULATIVE & ANNUALISED PERFORMANCE									
	CUMULATIVE (%)					ANNUALISED (% p.a.)			
	1m	3m	6m	YTD	ly	Зу	5у	Since Inception	
Share Class	-0.17	0.26	4.38	7.35	7.35	0.43	1.73	2.34	
Target ^{†1}	-0.18	0.53	5.52	9.24	9.24	3.03	3.71	4.63	

The figures shown relate to past performance. Past performance is not a reliable indicator of current or future performance and should not be the sole factor of consideration when selecting a product or strategy. Share Class and Benchmark performance displayed in EUR, hedged share class benchmark performance is displayed in USD. Performance is shown on a Net Asset Value (NAV) basis, with gross income reinvested where applicable. The return of your investment may increase or decrease as a result of currency fluctuations if your investment is made in a currency other than that used in the past performance calculation. **Source:** BlackRock

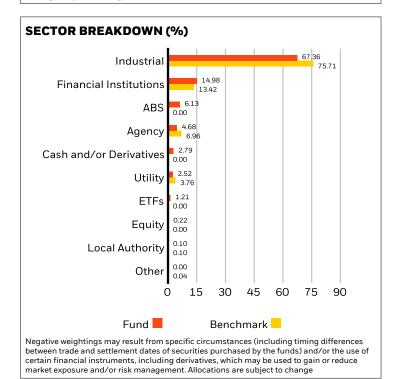
Share Class Target^{†1} BGF Global High Yield Bond FundClass I2 Hedged Euro

ICE BofAML Global High Yield Constrained USD Hedged Index

BGF Global High Yield Bond Fund Class I2 Hedged Euro BlackRock Global Funds

BlackRock

TOP 10 HOLDINGS (%)	
ISHARES \$ HIGH YIELD CRP BND ETF \$	1.21%
HUB INTERNATIONAL LTD 144A 7.375 01/31/2032	0.74%
MAUSER PACKAGING SOLUTIONS HOLDING 144A 7.875 04/15/2027	0.62%
HUB INTERNATIONAL LTD 144A 7.25 06/15/2030	0.58%
ATHENAHEALTH GROUP INC 144A 6.5 02/15/2030	0.57%
UKG INC 144A 6.875 02/01/2031	0.54%
CLOUD SOFTWARE GROUP INC 144A 8.25 06/30/2032	0.53%
CLOUD SOFTWARE GROUP INC 144A 6.5 03/31/2029	0.53%
EMRLD BORROWER LP 144A 6.625 12/15/2030	0.51%
VENTURE GLOBAL LNG INC 144A 9.5 02/01/2029	0.48%
Total of Portfolio	6.31%
Holdings subject to change	



MATURITY BREAKDOWN (%) 5.59 0 - 1 Years 3.89 8.82 1 - 2 Years 13.37 10.79 2-3 Years 15.56 47.41 3 - 5 Years 44.45 15.21 5 - 7 Years 14.04 7 92

5.86 0.39

0.82 0.16

> 0.57 0.91

> > 1.44 2.79

> > > 10

20

Benchmark

30

40

50

0.00

7 - 10 Years

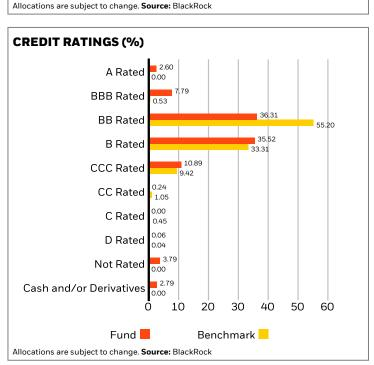
10 - 15 Years

15 - 20 Years

Cash and Derivatives

20+ Years

Fund



GLOSSARY

SFDR Classification: Article 8: Products that promote environmental or social characteristics and promote good governance practices. **Article 9:** Products that have sustainable investments as an objective and follow good governance practices. **Other:** Products that do not meet the criteria to be classified as Article 8 or 9.

Yield to Maturity: Yield to Maturity (YTM) is the discount rate that equates the present value of bond's cash flows with its market price (including accrued interest). The fund YTM is the weighted average of fund's individual bond holding YTMs based upon Net Asset Value ('NAV'). The measure does not include fees and expenses. For callable bonds, YTM is the Yield-to-Worst.

IMPORTANT INFORMATION:

In the UK and Non-European Economic Area (EEA) countries: this is issued by BlackRock Investment Management (UK) Limited, authorised and regulated by the Financial Conduct Authority. Registered office: 12 Throgmorton Avenue, London, EC2N 2DL. Tel: + 44 (0)20 7743 3000. Registered in England and Wales No. 02020394. For your protection telephone calls are usually recorded. Please refer to the Financial Conduct Authority website for a list of authorised activities conducted by BlackRock.

BGF Funds: BlackRock Global Funds (BGF) is an open-ended investment company established and domiciled in Luxembourg which is available for sale in certain jurisdictions only. BGF is not available for sale in the U.S. or to U.S. persons. Product information concerning BGF should not be published in the U.S. BlackRock Investment Management (UK) Limited is the Principal Distributor of BGF and may terminate marketing at any time. In the UK subscriptions in BGF are valid only if made on the basis of the current Prospectus, the most recent financial reports and the Key Investor Information Document, and in EEA and Switzerland subscriptions in BGF are valid only if made on the basis of the current Prospectus, the most recent financial reports and the Packaged Retail and Insurance-based Investment Products Key Information Document (PRIIPs KID), which are available in the jurisdictions and local language where they are registered, these can be found at www.blackrock.com on the relevant product pages. Prospectuses, Key Investor Information Documents, PRIIPs KID and application forms may not be available to investors in certain jurisdictions where the Fund in question has not been authorised. Investors should understand all characteristics of the funds objective before investing, if applicable this includes sustainable disclosures and sustainable related characteristics of the fund as found in the prospectus, which can be found www.blackrock.com on the relevant product pages for where the fund is registered for sale.For information on investor rights and how to raise complaints please go to https://www.blackrock.com/corporate/compliance/investor-right available in in local language in registered jurisdictions.

Any research in this document has been procured and may have been acted on by BlackRock for its own purpose. The results of such research are being made available only incidentally. The views expressed do not constitute investment or any other advice and are subject to change. They do not necessarily reflect the views of any company in the BlackRock Group or any part thereof and no assurances are made as to their accuracy.

This document is for information purposes only and does not constitute an offer or invitation to anyone to invest in any BlackRock funds and has not been prepared in connection with any such offer.

© 2025 BlackRock, Inc. All Rights reserved. BLACKROCK, BLACKROCK SOLUTIONS and iSHARES are trademarks of BlackRock, Inc. or its affiliates. All other trademarks are those of their respective owners.

Effective Duration: Effective duration is a measure of a fund's interestrate sensitivity. Put simply, the longer a fund's duration, the more sensitive the fund is to shifts in interest rates. So a fund with a duration of 10 years is twice as volatile as a fund with a five-year duration.