

BlackRock

December 2024

Unless otherwise stated, Performance, Portfolio Breakdowns and Net Asset information as at: 31-Dec-2024. All other data as at 10-Jan-2025.

This document is marketing material. For Investors in the UK. Investors should read the KIID/PRIIPs document and prospectus prior to investing, and should refer to the prospectus for the funds full list of risks.

FUND OVERVIEW

- The Fund seeks to maximise total return.
- The Fund invests at least 80% of its total assets in the equity securities of companies
 globally that directly contribute to the transitioning materials theme. The transitioning
 materials theme covers the need for materials to build lower carbon technologies and
 efforts to reduce the emissions intensity of the materials sector.
- The Fund will aim to invest in line with the principles of the transition theme as determined by the Investment Adviser (IA) In normal market conditions the Fund will invest in a portfolio of equity securities of companies with large, medium and small market capitalisation, across all industry sectors, that contribute to the advancement of the transition theme across three categories as described in the prospectus: Emission Reducers, Enablers and Green Leaders. The companies are rated by the IA based on their ability to manage the risks and opportunities associated with the transition theme and on their environmental, social and governance (ESG) risk and opportunity credentials. The Fund's total assets will be invested in accordance with its ESG Policy as disclosed in the prospectus.

RISK INDICATOR

Lower Risk
Potentially Lower Rewards
Potentially Higher Rewards

1 2 3 4 5 6 7

CAPITAL AT RISK: The value of investments and the income from them can fall as well as rise and are not guaranteed. Investors may not get back the amount originally invested.

KEY RISKS:

- Investment risk is concentrated in specific sectors, countries, currencies or companies.
 This means the Fund is more sensitive to any localised economic, market, political, sustainability-related or regulatory events.
- Currency Risk: The Fund invests in other currencies. Changes in exchange rates will therefore affect the value of the investment.
- The value of equities and equity-related securities can be affected by daily stock market
 movements. Other influential factors include political, economic news, company
 earnings and significant corporate events.
- The Fund seeks to exclude companies engaging in certain activities inconsistent with ESG criteria. Investors should therefore make a personal ethical assessment of the Fund's ESG screening prior to investing in the Fund. Such ESG screening may adversely affect the value of the Fund's investments compared to a fund without such screening.
- Counterparty Risk: The insolvency of any institutions providing services such as safekeeping of assets or acting as counterparty to derivatives or other instruments, may expose the Fund to financial loss.
- Liquidity Risk: Lower liquidity means there are insufficient buyers or sellers to allow the Fund to sell or buy investments readily.

KEY FACTS

Comparator*1: MSCI All Country World Net TR

Index - in EUR

Asset Class: Equity

Fund Launch Date: 06-Jun-2023

Share Class Launch Date: 06-Jun-2023

Share Class Currency: EUR
Use of Income: Accumulating
Net Assets of Fund (M): 77.00 USD

Morningstar Category: SFDR Classification: Article 8

Domicile: Luxembourg **ISIN:** LU2600820604

Management Company: BlackRock

(Luxembourg) S.A.

FEES AND CHARGES

Annual Management Fee: 0.68%

Ongoing Charge: 0.78% Performance Fee: 0.00%

DEALING INFORMATION

Dealing Frequency: Daily, forward pricing basis

Settlement: Trade Date + 3 days

PORTFOLIO CHARACTERISTICS

Price to Book Ratio: 2.07x

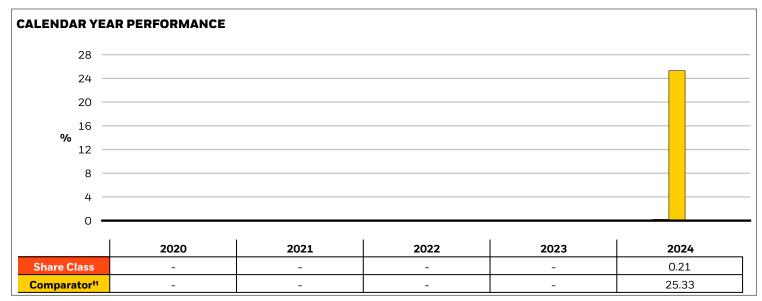
Price to Earnings Ratio: 19.54x

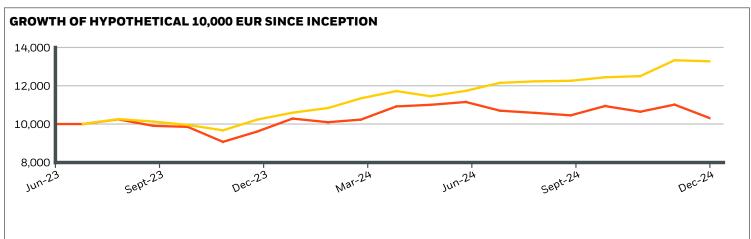
Number of Holdings: 47

PORTFOLIO MANAGER(S)

Evy Hambro Olivia Markham Hannah Johnson

BlackRock





| CUMULATIVE & ANNUALISED PERFORMANCE | | | | | | | | | |
|-------------------------------------|-------|-------|--------------|---------------------|------------|----|----|--------------------|--|
| | | С | UMULATIVE (% | ANNUALISED (% p.a.) | | | | | |
| | 1m | 3m | 6m | YTD | 1 y | Зу | 5у | Since Inception | |
| Share Class | -6.43 | -5.80 | -3.66 | 0.21 | 0.21 | - | - | 2.57 | |
| Comparator ^{†1} | -0.42 | 6.71 | 9.25 | 25.33 | 25.33 | - | - | 20.46 | |

The figures shown relate to past performance. Past performance is not a reliable indicator of current or future performance and should not be the sole factor of consideration when selecting a product or strategy. Share Class and Benchmark performance displayed in EUR, hedged share class benchmark performance is displayed in USD. Performance is shown on a Net Asset Value (NAV) basis, with gross income reinvested where applicable. The return of your investment may increase or decrease as a result of currency fluctuations if your investment is made in a currency other than that used in the past performance calculation. **Source:** BlackRock

Share Class

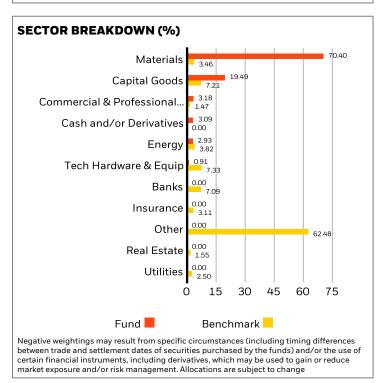
BGF Brown to Green Materials FundClass I2 Euro

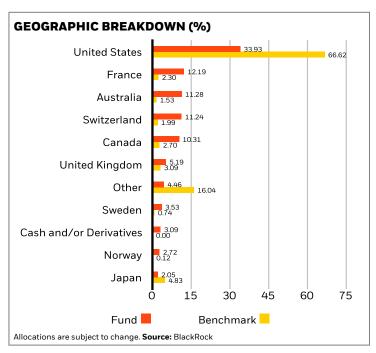
Comparator¹¹

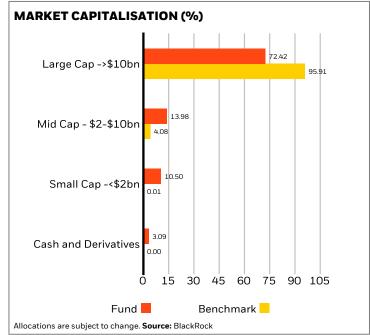
MSCI All Country World Net TR Index - in EUR

BlackRock

| TOP 10 HOLDINGS (%) | |
|-----------------------------------|--------|
| LINDE PLC | 5.34% |
| LAIR LIQUIDE SOCIETE ANONYME POUR | 5.17% |
| HOLCIM LTD AG | 5.13% |
| CRH PUBLIC LIMITED PLC | 4.13% |
| EASTMAN CHEMICAL | 3.93% |
| ECOLAB INC | 3.36% |
| ANGLO AMERICAN PLC | 3.20% |
| SGS SA | 3.18% |
| COMPAGNIE DE SAINT GOBAIN SA | 3.04% |
| ORICA LTD | 2.99% |
| Total of Portfolio | 39.47% |
| Holdings subject to change | |







BlackRock

GLOSSARY

SFDR Classification: Article 8: Products that promote environmental or social characteristics and promote good governance practices. **Article 9:** Products that have sustainable investments as an objective and follow good governance practices. **Other:** Products that do not meet the criteria to be classified as Article 8 or 9.

Price to Earnings: A valuation ratio of a company's current share price compared to its per-share earnings in the current forecast year, calculated as current share price divided by current earnings per share.

Price to Book Ratio: represents the ratio of the current closing price of the share to the latest quarter's book value per share.

IMPORTANT INFORMATION:

In the UK and Non-European Economic Area (EEA) countries: this is issued by BlackRock Investment Management (UK) Limited, authorised and regulated by the Financial Conduct Authority. Registered office: 12 Throgmorton Avenue, London, EC2N 2DL. Tel: + 44 (0)20 7743 3000. Registered in England and Wales No. 02020394. For your protection telephone calls are usually recorded. Please refer to the Financial Conduct Authority website for a list of authorised activities conducted by BlackRock.

BGF Funds: BlackRock Global Funds (BGF) is an open-ended investment company established and domiciled in Luxembourg which is available for sale in certain jurisdictions only. BGF is not available for sale in the U.S. or to U.S. persons. Product information concerning BGF should not be published in the U.S. BlackRock Investment Management (UK) Limited is the Principal Distributor of BGF and may terminate marketing at any time. In the UK subscriptions in BGF are valid only if made on the basis of the current Prospectus, the most recent financial reports and the Key Investor Information Document, and in EEA and Switzerland subscriptions in BGF are valid only if made on the basis of the current Prospectus, the most recent financial reports and the Packaged Retail and Insurance-based Investment Products Key Information Document (PRIIPs KID), which are available in the jurisdictions and local language where they are registered, these can be found at www.blackrock.com on the relevant product pages. Prospectuses, Key Investor Information Documents, PRIIPs KID and application forms may not be available to investors in certain jurisdictions where the Fund in question has not been authorised. Investors should understand all characteristics of the funds objective before investing, if applicable this includes sustainable disclosures and sustainable related characteristics of the fund as found in the prospectus, which can be found www.blackrock.com on the relevant product pages for where the fund is registered for sale.For information on investor rights and how to raise complaints please go to https://www.blackrock.com/corporate/compliance/investor-right available in in local language in registered jurisdictions.

Any research in this document has been procured and may have been acted on by BlackRock for its own purpose. The results of such research are being made available only incidentally. The views expressed do not constitute investment or any other advice and are subject to change. They do not necessarily reflect the views of any company in the BlackRock Group or any part thereof and no assurances are made as to their accuracy.

This document is for information purposes only and does not constitute an offer or invitation to anyone to invest in any BlackRock funds and has not been prepared in connection with any such offer.

© 2025 BlackRock, Inc. All Rights reserved. BLACKROCK, BLACKROCK SOLUTIONS and iSHARES are trademarks of BlackRock, Inc. or its affiliates. All other trademarks are those of their respective owners.