

# **BlackRock**

December 2024

Unless otherwise stated, Performance, Portfolio Breakdowns and Net Asset information as at: 31-Dec-2024. All other data as at 10-Jan-2025.

This document is marketing material. For Investors in the UK. Investors should read the KIID/PRIIPs document and prospectus prior to investing, and should refer to the prospectus for the funds full list of risks.

#### **FUND OVERVIEW**

- The Fund aims to maximise the return on your investment through a combination of capital growth and income on the Fund's assets.
- The Fund invests at least 70% of its total assets in fixed income securities, which have a relatively low credit rating or are unrated, issued by governments and agencies of, or companies domiciled in, or exercising the predominant part of their economic activity in the Asia Pacific region.
- The Fund may invest in the full range of fixed income securities which may include investments with a relatively low credit rating or which are unrated. These include bonds and money market instruments (i.e. debt securities with short term maturities).

#### **RISK INDICATOR**

# Lower Risk Potentially Lower Rewards Compared to the potential process of the potential process

**CAPITAL AT RISK:** The value of investments and the income from them can fall as well as rise and are not guaranteed. Investors may not get back the amount originally invested.

#### KEY RISKS:

- Changes to interest rates, credit risk and/or issuer defaults will have a significant impact
  on the performance of fixed income securities. Non-investment grade fixed income
  securities can be more sensitive to changes in these risks than higher rated fixed income
  securities. Potential or actual credit rating downgrades may increase the level of risk.
- Asset backed securities and mortgage backed securities are subject to the same risks described for fixed income securities. These instruments may be subject to 'Liquidity Risk', have high levels of borrowing and may not fully reflect the value of underlying assets.
- Emerging markets are generally more sensitive to economic and political conditions than developed markets. Other factors include greater 'Liquidity Risk', restrictions on investment or transfer of assets, failed/delayed delivery of securities or payments to the Fund and sustainability-related risks.
- Derivatives may be highly sensitive to changes in the value of the asset on which they are based and can increase the size of losses and gains, resulting in greater fluctuations in the value of the Fund. The impact to the Fund can be greater where derivatives are used in an extensive or complex way.
- Counterparty Risk: The insolvency of any institutions providing services such as safekeeping of assets or acting as counterparty to derivatives or other instruments, may expose the Fund to financial loss.
- Credit Risk: The issuer of a financial asset held within the Fund may not pay income or repay capital to the Fund when due.
- Liquidity Risk: Lower liquidity means there are insufficient buyers or sellers to allow the Fund to sell or buy investments readily.

#### **KEY FACTS**

Constraint\*: iBoxx ChinaBond Asian High Yield

USD Hedged Index

Asset Class: Fixed Income

Fund Launch Date: 01-Dec-2017
Share Class Launch Date: 11-Mar-2020

Fund Base Currency: USD

**Share Class Currency:** HKD **Use of Income:** Distributing

Net Assets of Fund (M): 1,465.04 USD Morningstar Category: Other Bond

**SFDR Classification:** Other **Domicile:** Luxembourg **ISIN:** LU2125116504

Management Company: BlackRock

(Luxembourg) S.A.

#### **FEES AND CHARGES**

Annual Management Fee: 1.00%

Ongoing Charge: 1.21% Performance Fee: 0.00%

#### **DEALING INFORMATION**

Dealing Frequency: Daily, forward pricing basis

Settlement: Trade Date + 3 days

#### **PORTFOLIO CHARACTERISTICS**

Effective Duration: 2.83 yrs

Average Weighted Maturity: 3.37 yrs

Yield To Maturity: 8.44% Standard Deviation (3y): 15.32

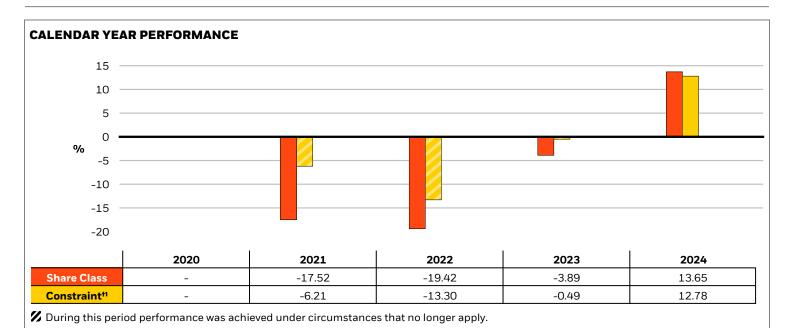
**3y Beta:** 0.84

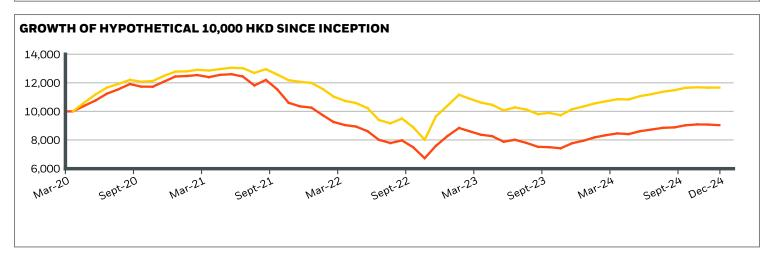
Number of Holdings: 328

#### **PORTFOLIO MANAGER(S)**

Stephen Gough Suanjin Tan

# **BlackRock**





| CUMULATIVE & ANNUALISED PERFORMANCE |                |      |      |       |            |                     |    |                    |  |
|-------------------------------------|----------------|------|------|-------|------------|---------------------|----|--------------------|--|
|                                     | CUMULATIVE (%) |      |      |       |            | ANNUALISED (% p.a.) |    |                    |  |
|                                     | 1m             | 3m   | 6m   | YTD   | <b>1</b> y | Зу                  | 5у | Since<br>Inception |  |
| Share Class                         | -0.50          | 0.06 | 3.51 | 13.65 | 13.65      | -4.17               | -  | -4.01              |  |
| Constraint <sup>†1</sup>            | 0.04           | 0.14 | 4.12 | 12.78 | 12.78      | -0.91               | -  | 0.40               |  |

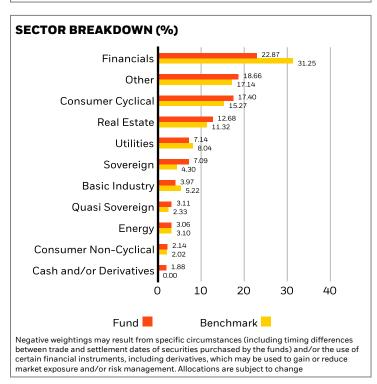
The figures shown relate to past performance. Past performance is not a reliable indicator of current or future performance and should not be the sole factor of consideration when selecting a product or strategy. Share Class and Benchmark performance displayed in HKD, hedged share class benchmark performance is displayed in USD. Performance is shown on a Net Asset Value (NAV) basis, with gross income reinvested where applicable. The return of your investment may increase or decrease as a result of currency fluctuations if your investment is made in a currency other than that used in the past performance calculation. **Source:** BlackRock

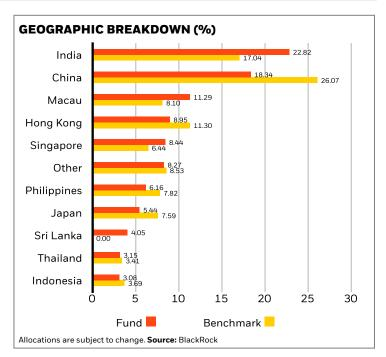
Share Class BGF Asian High Yield Bond FundClass A8 Hedged Hong Kong Dollar

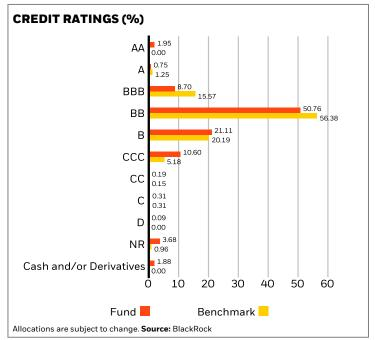
Constraint<sup>11</sup> iBoxx ChinaBond Asian High Yield USD Hedged Index

# **BlackRock**

| TOP 10 HOLDINGS (%)                                      |        |
|--|--------|
| ISHARES USD ASIA HY BOND ETF                             | 2.57%  |
| FORTUNE STAR BVI LTD RegS 3.95 10/02/2026                | 1.25%  |
| HUARONG FINANCE 2017 CO LTD MTN RegS 3.8<br>11/07/2025   | 1.23%  |
| STUDIO CITY CO LTD RegS 7 02/15/2027                     | 1.19%  |
| VEDANTA (JPM STRUCTURED) MTN RegS 10<br>05/21/2026       | 1.09%  |
| STUDIO CITY FINANCE LTD RegS 5 01/15/2029                | 1.08%  |
| NISSAN MOTOR CO LTD RegS 4.81 09/17/2030                 | 1.08%  |
| STRAITS TRADING COMPANY LTD RegS 3.25<br>02/13/2028      | 1.07%  |
| GREENKO WIND PROJECTS (MAURITIUS) RegS 5.5<br>04/06/2025 | 1.06%  |
| ULAANBAATAR CAPITAL RegS 7.75 08/21/2027                 | 1.05%  |
| Total of Portfolio                                       | 12.67% |
| Holdings subject to change                               |        |







# **BlackRock**

#### **GLOSSARY**

**SFDR Classification: Article 8:** Products that promote environmental or social characteristics and promote good governance practices. **Article 9:** Products that have sustainable investments as an objective and follow good governance practices. **Other:** Products that do not meet the criteria to be classified as Article 8 or 9.

Yield to Maturity: Yield to Maturity (YTM) is the discount rate that equates the present value of bond's cash flows with its market price (including accrued interest). The fund YTM is the weighted average of fund's individual bond holding YTMs based upon Net Asset Value ('NAV'). The measure does not include fees and expenses. For callable bonds, YTM is the Yield-to-Worst.

**Effective Duration:** Effective duration is a measure of a fund's interestrate sensitivity. Put simply, the longer a fund's duration, the more sensitive the fund is to shifts in interest rates. So a fund with a duration of 10 years is twice as volatile as a fund with a five-year duration.

#### **IMPORTANT INFORMATION:**

In the UK and Non-European Economic Area (EEA) countries: this is issued by BlackRock Investment Management (UK) Limited, authorised and regulated by the Financial Conduct Authority. Registered office: 12 Throgmorton Avenue, London, EC2N 2DL. Tel: + 44 (0)20 7743 3000. Registered in England and Wales No. 02020394. For your protection telephone calls are usually recorded. Please refer to the Financial Conduct Authority website for a list of authorised activities conducted by BlackRock.

**BGF Funds:** BlackRock Global Funds (BGF) is an open-ended investment company established and domiciled in Luxembourg which is available for sale in certain jurisdictions only. BGF is not available for sale in the U.S. or to U.S. persons. Product information concerning BGF should not be published in the U.S. BlackRock Investment Management (UK) Limited is the Principal Distributor of BGF and may terminate marketing at any time. In the UK subscriptions in BGF are valid only if made on the basis of the current Prospectus, the most recent financial reports and the Key Investor Information Document, and in EEA and Switzerland subscriptions in BGF are valid only if made on the basis of the current Prospectus, the most recent financial reports and the Packaged Retail and Insurance-based Investment Products Key Information Document (PRIIPs KID), which are available in the jurisdictions and local language where they are registered, these can be found at www.blackrock.com on the relevant product pages. Prospectuses, Key Investor Information Documents, PRIIPs KID and application forms may not be available to investors in certain jurisdictions where the Fund in question has not been authorised. Investors should understand all characteristics of the funds objective before investing, if applicable this includes sustainable disclosures and sustainable related characteristics of the fund as found in the prospectus, which can be found www.blackrock.com on the relevant product pages for where the fund is registered for sale.For information on investor rights and how to raise complaints please go to https://www.blackrock.com/corporate/compliance/investor-right available in in local language in registered jurisdictions.

Any research in this document has been procured and may have been acted on by BlackRock for its own purpose. The results of such research are being made available only incidentally. The views expressed do not constitute investment or any other advice and are subject to change. They do not necessarily reflect the views of any company in the BlackRock Group or any part thereof and no assurances are made as to their accuracy.

This document is for information purposes only and does not constitute an offer or invitation to anyone to invest in any BlackRock funds and has not been prepared in connection with any such offer.

© 2025 BlackRock, Inc. All Rights reserved. BLACKROCK, BLACKROCK SOLUTIONS and iSHARES are trademarks of BlackRock, Inc. or its affiliates. All other trademarks are those of their respective owners.