

## ACS World ex UK Equity Tracker Fund Class X1H British Pound BlackRock Authorised Contractual Scheme I

## **BlackRock**

December 2024

Unless otherwise stated, Performance, Portfolio Breakdowns and Net Asset information as at: 31-Dec-2024. All other data as at 09-Jan-2025.

This document is marketing material. For Investors in the UK. Investors should read the KIID/PRIIPs document and prospectus prior to investing, and should refer to the prospectus for the funds full list of risks.

### **FUND OVERVIEW**

- The Fund is a sub-fund of BlackRock Authorised Contractual Scheme I taking the form of a co-ownership scheme. As a consequence of this, the Fund may be treated as tax transparent for the purpose of income and/or capital gains by relevant taxing jurisdictions. Each investor should take appropriate professional advice as to the tax treatment of their investment in the Fund. Investors in the Fund must be Eligible Investors as defined in the Fund's prospectus and must have completed all relevant documentation prior to the purchase of units in the Fund.
- The Fund aims to provide a return on your investment (generated through an increase
  to the value of the assets held by the Fund and/or income received from those assets)
  by tracking closely the performance of the FTSE Custom Developed ex UK ESG
  Screened Index, the Fund's benchmark index (the "Benchmark Index"). The Fund
  invests in equity securities (e.g. shares) of companies that make up the Benchmark
  Index.
- The Fund may use derivatives (i.e. investments the prices of which are based on one or more underlying assets) to help achieve its investment objective or for efficient portfolio management purposes (EPM) (i.e. to reduce risk or costs within the Fund's portfolio, or generate additional income). The use of derivatives is expected to be limited. The Fund may engage in short-term secured lending of its investments to certain eligible third parties to generate additional income and off-set costs.

### **KEY FACTS**

Target<sup>†1</sup>: FTSE Developed ex UK Custom ESG

Screened Index
Asset Class: Equity

Fund Launch Date: 24-Apr-2017

Share Class Launch Date: 25-May-2018

Share Class Currency: GBP Use of Income: Accumulating

Net Assets of Fund (M): 9,338.48 GBP

Morningstar Category: Global Large-Cap

Blend Equity

**Domicile:** United Kingdom **ISIN:** GB00BD71Y482

Management Company: BlackRock Fund

Managers Ltd

### **FEES AND CHARGES**

Annual Management Fee: 0.00%

Ongoing Charge: 0.01%
Performance Fee: 0.00%

### DEALING INFORMATION

**Dealing Frequency:** Daily, forward pricing basis

Settlement: Trade Date + 3 days

### RISK INDICATOR

Lower Risk
Potentially Lower Rewards
Potentially Higher Rewards

1 2 3 4 5 6 7

**CAPITAL AT RISK:** The value of investments and the income from them can fall as well as rise and are not guaranteed. Investors may not get back the amount originally invested.

### KEY RISKS:

- The value of equities and equity-related securities can be affected by daily stock market movements. Other influential factors include political, economic news, company earnings and significant corporate events.
- The benchmark index only excludes companies engaging in certain activities inconsistent with ESG criteria if such activities exceed the thresholds determined by the index provider. Investors should therefore make a personal ethical assessment of the benchmark index's ESG screening prior to investing in the Fund. Such ESG screening may adversely affect the value of the Fund's investments compared to a fund without such screening.
- Counterparty Risk: The insolvency of any institutions providing services such as safekeeping of assets or acting as counterparty to derivatives or other instruments, may expose the Fund to financial loss.
- Tax treatment of Fund: The tax treatment of this fund structure is so far untested which
  could lead to adverse tax consequences for the investor. Changes to the tax status of the
  Fund could lead to taxation being due.

### **PORTFOLIO CHARACTERISTICS**

Price to Book Ratio: 3.50x
Price to Earnings Ratio: 24.52x
Standard Deviation (3y): -

3y Beta : -

 $\textbf{Number of Holdings:} \ 1,770$ 

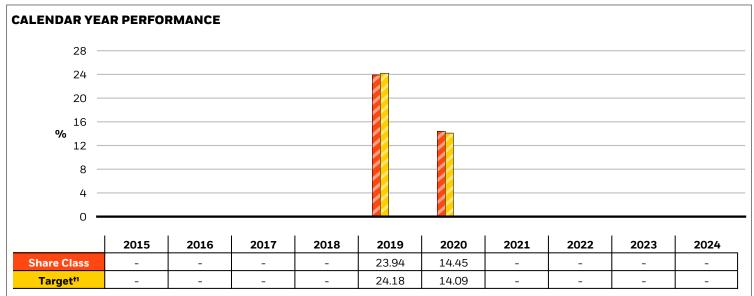
### **PORTFOLIO MANAGER(S)**

Kieran Doyle

## ACS World ex UK Equity Tracker Fund Class X1H British Pound

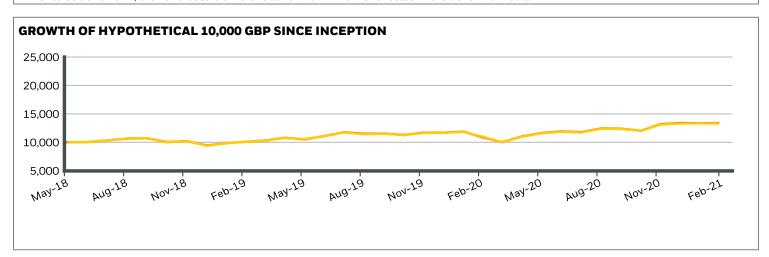
## BlackRock

### **BlackRock Authorised Contractual Scheme I**



During this period performance was achieved under circumstances that no longer apply.

<sup>\*</sup>Prior to 30 June 2021, the Fund used a different benchmark which is reflected in the benchmark data.



CUMULATIVE & ANNUALISED PERFORMANCE								
	CUMULATIVE (%)					ANNUALISED (% p.a.)		
	1m	3m	6m	YTD	<b>1</b> y	Зу	5y	Since Inception
Share Class	-	-	-	-	-	-	-	-
Target <sup>†1</sup>	-	_	-	-	-	-	-	-

The figures shown relate to past performance. Past performance is not a reliable indicator of current or future performance and should not be the sole factor of consideration when selecting a product or strategy. Share Class and Benchmark performance displayed in GBP, hedged share class benchmark performance is displayed in GBP. Performance is shown on a Net Asset Value (NAV) basis, with gross income reinvested where applicable. The return of your investment may increase or decrease as a result of currency fluctuations if your investment is made in a currency other than that used in the past performance calculation. **Source:** BlackRock

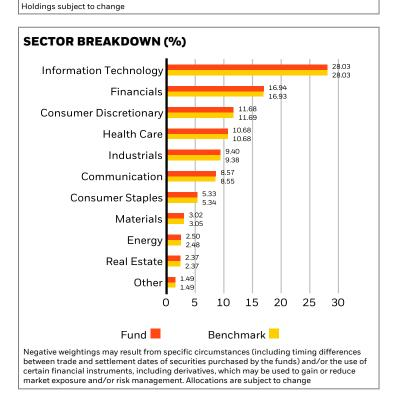
Share Class ACS World ex UK Equity Tracker FundClass X1H British Pound

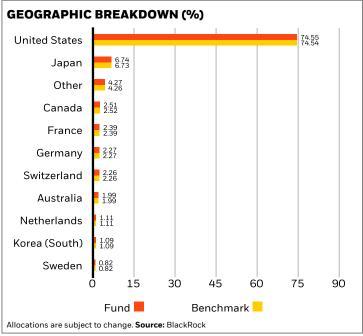
Target<sup>11</sup> FTSE Developed ex UK Custom ESG Screened Index

# ACS World ex UK Equity Tracker Fund Class X1H British Pound BlackRock Authorised Contractual Scheme I

## **BlackRock**

#### **TOP 10 HOLDINGS (%)** 5.50% **APPLE INC NVIDIA CORP** 4.82% MICROSOFT CORP 4.81% AMAZON COM INC 3.16% META PLATFORMS INC CLASS A 1.97% **TESLA INC** 1.72% ALPHABET INC CLASS A 1.71% **BROADCOM INC** 1.62% ALPHABET INC CLASS C 1.42% JPMORGAN CHASE & CO 1.04% **Total of Portfolio** 27.77%





# ACS World ex UK Equity Tracker Fund Class X1H British Pound BlackRock Authorised Contractual Scheme I



### **GLOSSARY**

**Price to Book Ratio:** represents the ratio of the current closing price of the share to the latest quarter's book value per share.

**Price to Earnings:** A valuation ratio of a company's current share price compared to its per-share earnings in the current forecast year, calculated as current share price divided by current earnings per share.

### IMPORTANT INFORMATION:

In the UK and Non-European Economic Area (EEA) countries: this is issued by BlackRock Investment Management (UK) Limited, authorised and regulated by the Financial Conduct Authority. Registered office: 12 Throgmorton Avenue, London, EC2N 2DL. Tel: + 44 (0)20 7743 3000. Registered in England and Wales No. 02020394. For your protection telephone calls are usually recorded. Please refer to the Financial Conduct Authority website for a list of authorised activities conducted by BlackRock.

BlackRock Authorised Contractual Scheme Funds: The BlackRock Authorised Contractual Scheme ('ACS') takes the form of a co-ownership scheme. As a consequence of this, any sub-Fund of the ACS ('the Fund') may be treated as tax transparent for the purpose of income and /or gains by relevant taxing jurisdictions. Each investor should take appropriate professional advice as to the tax treatment of their investment in the Fund. Investors in the Fund must be Eligible Investors as defined in the ACS prospectus and must have completed all relevant documentation prior to the purchase of units in the Fund which can be found at www.blackrock.com Investors should understand all characteristics of the funds objective before investing, if applicable this includes sustainable disclosures and sustainable related characteristics of the fund as found in the prospectus, which can be found www.blackrock.com on the relevant product pages for where the fund is registered for sale. BlackRock may terminate marketing at any time.

Any research in this document has been procured and may have been acted on by BlackRock for its own purpose. The results of such research are being made available only incidentally. The views expressed do not constitute investment or any other advice and are subject to change. They do not necessarily reflect the views of any company in the BlackRock Group or any part thereof and no assurances are made as to their accuracy.

This document is for information purposes only and does not constitute an offer or invitation to anyone to invest in any BlackRock funds and has not been prepared in connection with any such offer.

© 2025 BlackRock, Inc. All Rights reserved. BLACKROCK, BLACKROCK SOLUTIONS and iSHARES are trademarks of BlackRock, Inc. or its subsidiaries in the United States and elsewhere. All other trademarks are those of their respective owners.