

### ACS World ESG Equity Tracker Fund Class X1J British Pound BlackRock Authorised Contractual Scheme I

## **BlackRock**

November 2024

Unless otherwise stated, Performance, Portfolio Breakdowns and Net Asset information as at: 30-Nov-2024. All other data as at 09-Dec-2024.

This document is marketing material. For Investors in the UK. Investors should read the KIID/PRIIPs document and prospectus prior to investing, and should refer to the prospectus for the funds full list of risks.

### **FUND OVERVIEW**

- The Fund is a sub-fund of BlackRock Authorised Contractual Scheme I taking the form of a Co-ownership Scheme. As a consequence of this, the Fund may be treated as tax transparent for the purpose of income and/or capital gains by relevant taxing jurisdictions. Each investor should take appropriate professional advice as to the tax treatment of their investment in the Fund. Investors in the Fund must be Eligible Investors as defined in the Fund's prospectus and must have completed all relevant documentation prior to the purchase of units in the Fund.
- The Fund aims to provide a return on your investment (generated through an increase to the value of the assets held by the Fund and/or income received from those assets) by tracking closely the performance of the MSCI World ESG Focus Low Carbon Screened Index, the Fund's benchmark index (the "Benchmark Index"). The Fund invests in equity securities (e.g. shares) of companies that make up the Benchmark Index. Derivatives may also be used for investment and efficient portfolio management purposes (i.e. the price of an investment is based on one or more underlying asset). The use of derivatives is expected to be limited.
- The Benchmark Index aims to reflect the performance characteristics of a subset of
  equity securities within the MSCI World Index ("Parent Index") and seeks to maximise
  exposure to positive environmental, social and governance (ESG) factors while
  minimising the carbon exposure. The Fund may obtain indirect exposure (through
  including but not limited to, derivatives and units in collective investment schemes) to
  securities considered not to satisfy the ESG criteria.

### **RISK INDICATOR**

Lower Risk

Higher Risk

Potentially Lower Rewards

Potentially Higher Rewards



**CAPITAL AT RISK:** The value of investments and the income from them can fall as well as rise and are not guaranteed. Investors may not get back the amount originally invested.

### KEY RISKS:

- Investment risk is concentrated in specific sectors, countries, currencies or companies.
   This means the Fund is more sensitive to any localised economic, market, political, sustainability-related or regulatory events.
- The value of equities and equity-related securities can be affected by daily stock market movements. Other influential factors include political, economic news, company earnings and significant corporate events.
- The benchmark index only excludes companies engaging in certain activities inconsistent with ESG criteria if such activities exceed the thresholds determined by the index provider. Investors should therefore make a personal ethical assessment of the benchmark index's ESG screening prior to investing in the Fund. Such ESG screening may adversely affect the value of the Fund's investments compared to a fund without such screening.
- Counterparty Risk: The insolvency of any institutions providing services such as safekeeping of assets or acting as counterparty to derivatives or other instruments, may expose the Fund to financial loss.
- Tax treatment of Fund: The tax treatment of this fund structure is so far untested which
  could lead to adverse tax consequences for the investor. Changes to the tax status of the
  Fund could lead to taxation being due.

### **RATINGS\*\***







#### **KEY FACTS**

Target<sup>11</sup>: MSCI World ESG Focus Low Carbon Screened Index

Asset Class: Equity

Fund Launch Date: 28-Jun-2019 Share Class Launch Date: 01-Jul-2019

**Share Class Currency :** GBP **Use of Income :** Accumulating

Net Assets of Fund (M): 9,968.45 GBP

Morningstar Category: Global Large-Cap

**Blend Equity** 

**Domicile :** United Kingdom **ISIN :** GB00BJ0C9W37

Management Company: BlackRock Fund

Managers Ltd

Analyst-Driven %i: 20.00% Data Coverage %i: 58.00%

### FEES AND CHARGES

Annual Management Fee: 0.00%

Ongoing Charge: 0.02%
Performance Fee: 0.00%

### **DEALING INFORMATION**

Dealing Frequency: Daily, forward pricing basis

Settlement: Trade Date + 3 days

### **PORTFOLIO CHARACTERISTICS**

Price to Book Ratio: 3.75xPrice to Earnings Ratio: 24.93xStandard Deviation (3y): 11.48

**3y Beta:** 1.05

Number of Holdings: 424

### **PORTFOLIO MANAGER(S)**

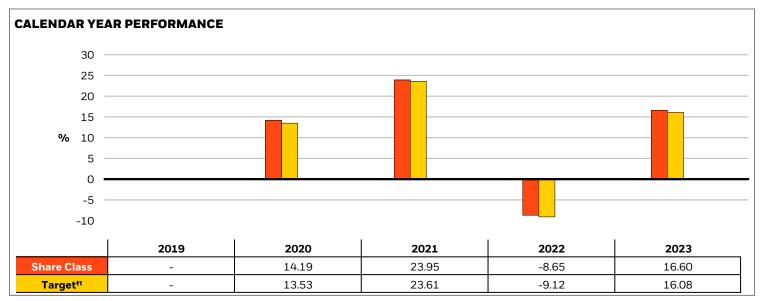
Suzanne Henige

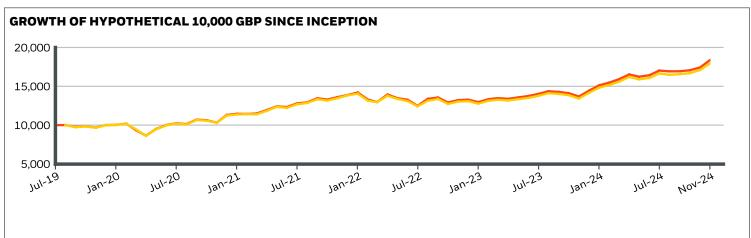
Group Index Equity PM ESG EMEA

## **ACS World ESG Equity Tracker Fund Class X1J British Pound**

## **BlackRock**

### **BlackRock Authorised Contractual Scheme I**





CUMULATIVE & ANNUALISED PERFORMANCE									
		CUMULATIVE (%)					ANNUALISED (% p.a.)		
		1m	3m	6m	YTD	<b>1</b> y	Зу	5у	Since Inception
	Share Class	5.42	8.42	11.79	21.45	27.30	9.82	12.92	12.87
	Target <sup>†1</sup>	4.99	8.34	11.66	21.08	26.84	9.11	12.45	12.38

The figures shown relate to past performance. Past performance is not a reliable indicator of current or future performance and should not be the sole factor of consideration when selecting a product or strategy. Share Class and Benchmark performance displayed in GBP, hedged share class benchmark performance is displayed in GBP. Performance is shown on a Net Asset Value (NAV) basis, with gross income reinvested where applicable. The return of your investment may increase or decrease as a result of currency fluctuations if your investment is made in a currency other than that used in the past performance calculation. **Source:** BlackRock

Share Class ACS World ESG Equity Tracker FundClass X1J British Pound
Target<sup>†1</sup> MSCI World ESG Focus Low Carbon Screened Index

## ACS World ESG Equity Tracker Fund Class X1J British Pound

BlackRock Authorised Contractual Scheme I

## **BlackRock**

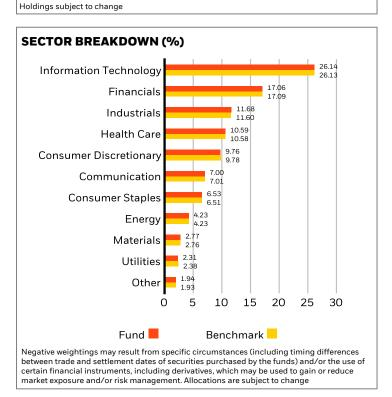
#### **TOP 10 HOLDINGS (%)** APPLE INC 4.89% **NVIDIA CORP** 4.80% MICROSOFT CORP 4.18% AMAZON COM INC 2.66% ALPHABET INC CLASS C 2.07% META PLATFORMS INC CLASS A 1.61% TESLA INC 1.37% **BROADCOM INC** 0.98% **ELI LILLY** 0.91%

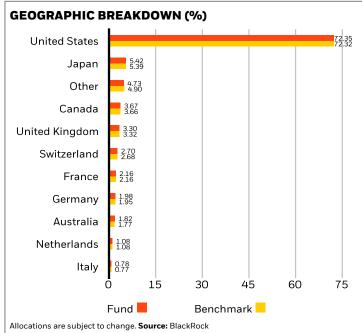
0.90%

24.37%

JPMORGAN CHASE & CO

**Total of Portfolio** 





# ACS World ESG Equity Tracker Fund Class X1J British Pound BlackRock Authorised Contractual Scheme I

## BlackRock

### GLOSSARY

**Price to Book Ratio:** represents the ratio of the current closing price of the share to the latest quarter's book value per share.

**Analyst Driven %** is the analyst input into the overall rating assignment, including direct analyst coverage and inheritance of an analyst-rated pillar

**Price to Earnings:** A valuation ratio of a company's current share price compared to its per-share earnings in the current forecast year, calculated as current share price divided by current earnings per share.

**Data Coverage %** is available input data for rating calculation at the Pillar level

### IMPORTANT INFORMATION:

\*\*The Morningstar Medalist RatingTM is the summary expression of Morningstar's forward-looking analysis of investment strategies using a rating scale of Gold, Silver, Bronze, Neutral, and Negative. The ratings indicate which investments Morningstar believes are likely to outperform a relevant index or peer group average on a risk-adjusted basis over time. Analysts assign three pillar ratings (People, Parent and Process) based on their qualitative assessment, subject to the oversight of the Analyst Rating Committee, and monitor and reevaluate them at least every 14 months. For more detailed information about these ratings and methodology, please go to global.morningstar.com/managerdisclosures. The ratings are not statements of fact, nor credit or risk ratings. The rating (i) should not be used as the sole basis in evaluating an investment product, (ii) involves unknown risks which may cause expectations not to occur or to differ from what was expected, (iii) are not guaranteed to be based on complete or accurate assumptions, (iv) involve the risk that the return target will not be met due to unforeseen changes in management, technology, economic development, interest rate development, operating and/or material costs, competitive pressure, supervisory law, exchange and tax rates, and/or changes in political and social conditions, and (v) should not be considered an offer or solicitation to buy or sell the investment product.

In the UK and Non-European Economic Area (EEA) countries: this is issued by BlackRock Investment Management (UK) Limited, authorised and regulated by the Financial Conduct Authority. Registered office: 12 Throgmorton Avenue, London, EC2N 2DL. Tel: + 44 (0)20 7743 3000. Registered in England and Wales No. 02020394. For your protection telephone calls are usually recorded. Please refer to the Financial Conduct Authority website for a list of authorised activities conducted by BlackRock.

BlackRock Authorised Contractual Scheme Funds: The BlackRock Authorised Contractual Scheme ('ACS') takes the form of a co-ownership scheme. As a consequence of this, any sub-Fund of the ACS ('the Fund') may be treated as tax transparent for the purpose of income and /or gains by relevant taxing jurisdictions. Each investor should take appropriate professional advice as to the tax treatment of their investment in the Fund. Investors in the Fund must be Eligible Investors as defined in the ACS prospectus and must have completed all relevant documentation prior to the purchase of units in the Fund which can be found at www.blackrock.com Investors should understand all characteristics of the funds objective before investing, if applicable this includes sustainable disclosures and sustainable related characteristics of the fund as found in the prospectus, which can be found www.blackrock.com on the relevant product pages for where the fund is registered for sale. BlackRock may terminate marketing at any time.

Any research in this document has been procured and may have been acted on by BlackRock for its own purpose. The results of such research are being made available only incidentally. The views expressed do not constitute investment or any other advice and are subject to change. They do not necessarily reflect the views of any company in the BlackRock Group or any part thereof and no assurances are made as to their accuracy.

This document is for information purposes only and does not constitute an offer or invitation to anyone to invest in any BlackRock funds and has not been prepared in connection with any such offer.

© 2024 BlackRock, Inc. All Rights reserved. BLACKROCK, BLACKROCK SOLUTIONS and iSHARES are trademarks of BlackRock, Inc. or its subsidiaries in the United States and elsewhere. All other trademarks are those of their respective owners.