## BlackRock.

#### **BLACKROCK SYSTEMATIC**

# Victory not yet secured

Equity market views from BlackRock Systematic

As we look ahead, our systematic analysis continues to support the case for an eventual "soft landing" economic scenario, where inflation falls to central bank targets without causing a recession.

But the macroeconomic and market backdrop isn't without uncertainty and there are several unknowns facing equity investors in the months ahead. What are the implications of policymakers approaching the cutting cycle with caution? Is all the positive macro news priced in after the recent rally, or is there more room for equities to run? And are there any opportunities or risks that markets may not be fully pricing? In this outlook, we take a data-driven approach to answering these questions and discuss how they're influencing our portfolio positioning in the months ahead.



Raffaele Savi Head of Systematic & Co-Head of Systematic Active Equity



**Jeff Shen, PhD** Co-Head of Systematic Active Equity

## Key highlights

#### **Could policymakers fall behind the curve?**

Rapid disinflation has fueled consensus expectations for significant rate cuts this year. But pushback from the US Federal Reserve ("Fed") on the timing of the first rate cut raises the possibility that policymakers could be more cautious with easing this year than markets are expecting.

#### More room for equities to price disinflation

Our analysis suggests that the cross-sectional price action that took place during the abnormally high inflation period hasn't reversed as inflation has normalized. This creates opportunities to generate alpha as disinflation becomes more fully priced.

#### Navigating global opportunities and risks

Beyond the broadly constructive macroeconomic environment, we discuss how we're navigating the Red Sea shipping crisis and assessing the evolving outlook for Chinese equities.

Any opinions or forecasts represent an assessment of the market environment at a specific time and is not a guarantee of future results. This information should not be relied upon by the reader as research, investment advice or a recommendation.

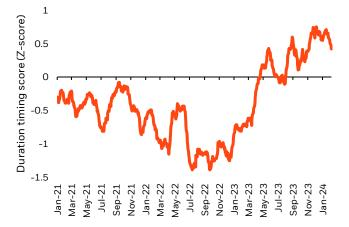
## Soft landing still on track... but will the Fed fall behind the curve?

In recent months, declines in official inflationary data largely driven by goods prices have increasingly aligned with our view that a soft landing is playing out. Now, the question is whether policy will keep up with how the macro backdrop has been evolving.

Figure 1 shows our systematic duration timing model which uses a combination of real-time economic, policy, and market indicators to forecast the direction of interest rates. The model turned constructive on bonds (rates falling) as inflation rapidly declined and policy sentiment became increasingly dovish over the last six months. While the model remains long duration largely driven by inflation dynamics, recent pushback from Chair Powell on the timing of the first rate cut has reduced the level of conviction in that view. And because markets continue to price in significant expectations for rate cuts later this year, the Fed's cautiousness against a backdrop of continued economic resilience raises the possibility that monetary policy will lag both the pace of disinflation and market expectations for rate cuts. As a result, the potential for a growing disconnect between inflation and policy dynamics is becoming increasingly important in our model.

#### Figure 1: Duration timing model points to downward pressure on yields, but with less conviction following cautious Fed comments

Duration timing model (positive: yields down, negative: yields up)



Source: BlackRock Systematic, as of February 2024. Chart shows impulse expressed as Z-Score from the duration timing model. This is constructed by combining a broad suite of market and macro inputs to forecast future fixed income returns.

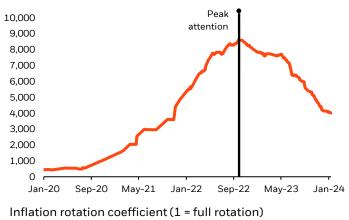
## More room for equities to price in disinflation

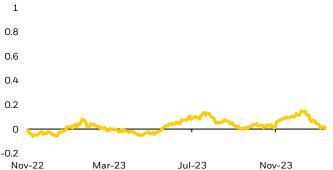
For equity investors, the pace of disinflation and strength of the recent equity market rally raises the question of whether all the potential "good news" on the economy is already reflected in market pricing.

To answer this, we examine the strength of the crosssectional market rotation observed since attention to higher inflation versus lower inflation peaked in Q4 2022 and compare these moves with what would be required to return pricing fully to the last point at which inflation dynamics appeared normal. We used this same conceptual framework during the COVID-19 reopening phase to determine whether the market had rotated enough following the price movements observed during the earlier lockdown period. Figure 2 shows the strength of the rotation in the period since attention to higher inflation peaked, as measured by the coefficient (a coefficient of 1 would imply that a rotation has fully taken place). We find that close to none of the cross-sectional price action that took place during the abnormally high inflation period has since reversed-even with peak price pressures far behind us and substantial progress on inflation normalization. This suggests that markets may be behind in pricing the magnitude of recent declines in inflation and presents an opportunity to generate alpha in the cross-section of markets as pricing dynamics reverse.

#### Figure 2: The decline from peak inflation attention hasn't coincided with a reversal in cross-sectional price action

Number of news articles discussing "high" vs. "low" inflation





Source: BlackRock Systematic, Dow Jones News, as of January 2024.

NM0424U-3487417-2/5 FOR PROFESSIONAL CLIENTS, QUALIFIED INVESTORS, AND QUALIFIED CLIENTS ONLY.

Nov-22

2

Nov-23

## Assessing global equity opportunities and risks

Beyond the constructive macroeconomic backdrop that has remained a key focus of markets, there are a range of other opportunities and risks influencing our global equity views and positioning. In this section we'll cover two of these topics—our approach to navigating the Red Sea crisis and the evolving outlook for China.

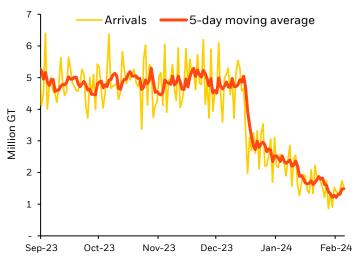
#### 1. Mapping the impact of Red Sea risks

Supply chain disruptions and shipping curtailment driven by the Red Sea crisis have the potential to influence crosssectional pricing dynamics and could pose an upside risk to inflation should they continue to escalate.

Figure 3 shows how higher frequency shipping data helps us closely monitor the evolving crisis and what it may mean for the global economy and markets in real-time. At a high level, the five-day moving average of vessel arrivals to the Gulf of Aden is now 68% below 2023 average levels in terms of gross tonnage. Looking at the details, we see disruptions which were first concentrated in containerships (largely transporting goods) and car carriers, now increasingly affecting ships carrying oil, food, and gas. This has coincided with a significant escalation of attacks in recent weeks.

## Figure 3: Shipping data provides real-time insight into evolving Red Sea risks

Vessel arrivals to Gulf of Aden in gross tonnage



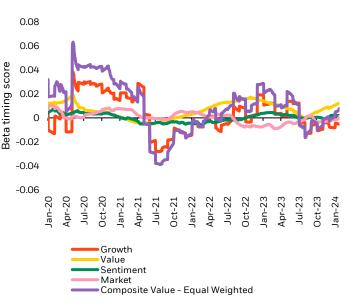
Source: BlackRock, with data from Clarksons, as of February 2024.

We complement our suite of in-house data sources with insight from an elite panel of subject matter experts known as "superforecasters" who have a proven track record of forecasting geopolitical events with a high degree of accuracy. These expert views have validated our assessment that Red Sea risks are accelerating and not fully reflected in market pricing. In mapping these risks to company exposures, large language models allow us to leverage the massive volume of text that tends to surround market-relevant themes including news articles, conference call transcripts, and broker reports—to create bespoke equity baskets. Used alongside the above insights, this text analysis helps to uncover even the most subtle company connections that inform our long and short security positioning. Our analysis suggests that certain retail, automotive, manufacturing, and airline companies are most vulnerable to ongoing challenges, whereas certain freight and logistics and energy companies may experience tailwinds.

#### 2. Reassessing the China opportunity

Along the country dimension, Chinese equities struggled in 2023 as sentiment continued to deteriorate. However, signs of Chinese policymakers aiming to shift that narrative have been surfacing in recent weeks with more pro-growth/promarket actions and a change in the tone of policy announcements. Our systematic timing model for China has recently turned positive, driven largely by valuation and sentiment insights (Figure 4). Given how negative sentiment and positioning have been, a continuation of these trends could potentially present opportunities for investors who are considering adding China exposure.

#### Figure 4: Systematic models have turned positive on China relative to recent history China beta timing score



3

Source: BlackRock Systematic, as of February 2024.

## **Putting it all together**

Our conviction in the soft landing outcome and the opportunity to exploit related equity pricing dynamics remains intact. In terms of broad portfolio positioning, our largely pro-risk stance is reflected in a favorable outlook for cyclical value across consumer discretionary and industrial sectors. At the same time, duration timing insights referenced above remain supportive of rate-sensitive growth exposures within the information technology sector—albeit to a lesser degree than at the end of 2023. While the pace of disinflation should allow expectations for rate cuts in 2024 to play out, the timing and magnitude of cuts remains less certain. Additionally, we're closely monitoring market-relevant risks including macroeconomic and geopolitical uncertainty. Our systematic approach to navigating these dynamics helps us remain nimble in harnessing emerging alpha opportunities and managing risks.



## **BlackRock Systematic Investing**

Combining human expertise, cutting-edge technology, and scientific research to modernize the way we invest.

For investors in Italy: This document is marketing material: Before investing please read the Prospectus and the PRIIPs KID available on www.blackrock.com/it, which contain a summary of investors' rights.

#### **Risk Warnings**

**Capital at risk.** The value of investments and the income from them can fall as well as rise and are not guaranteed. Investors may not get back the amount originally invested.

Past performance is not a reliable indicator of current or future results and should not be the sole factor of consideration when selecting a product or strategy.

Changes in the rates of exchange between currencies may cause the value of investments to diminish or increase. Fluctuation may be particularly marked in the case of a higher volatility fund and the value of an investment may fall suddenly and substantially. Levels and basis of taxation may change from time to time and depend on personal individual circumstances.

#### **Important Information**

This material is for distribution to Professional Clients (as defined by the Financial Conduct Authority or MiFID Rules) only and should not be relied upon by any other persons.

This document is marketing material.

In the UK and Non-European Economic Area (EEA) countries: this is Issued by BlackRock Investment Management (UK) Limited, authorised and regulated by the Financial Conduct Authority. Registered office: 12 Throgmorton Avenue, London, EC2N 2DL. Tel: + 44 (0)20 7743 3000. Registered in England and Wales No. 02020394. For your protection telephone calls are usually recorded. Please refer to the Financial Conduct Authority website for a list of authorised activities conducted by BlackRock.

**In the European Economic Area (EEA):** this is Issued by BlackRock (Netherlands) B.V. is authorised and regulated by the Netherlands Authority for the Financial Markets. Registered office Amstelplein 1, 1096 HA, Amsterdam, Tel: 020 – 549 5200, Tel: 31-20-549-5200. Trade Register No. 17068311 For your protection telephone calls are usually recorded.

**In Italy**: For information on investor rights and how to raise complaints please go to https://www.blackrock.com/corporate/compliance/investor-right available in Italian.

## BlackRock.

4

**Dubai (DIFC)**: The information contained in this document is intended strictly for Professional Clients as defined under the Dubai Financial Services Authority ("DFSA") Conduct of Business (COB) Rules.

The information contained in this document, does not constitute and should not be construed as an offer of, invitation or proposal to make an offer for, recommendation to apply for or an opinion or guidance on a financial product, service and/or strategy. Whilst great care has been taken to ensure that the information contained in this document is accurate, no responsibility can be accepted for any errors, mistakes or omissions or for any action taken in reliance thereon. You may only reproduce, circulate and use this document (or any part of it) with the consent of BlackRock.

The information contained in this document is for information purposes only. It is not intended for and should not be distributed to, or relied upon by, members of the public.

The information contained in this document, may contain statements that are not purely historical in nature but are "forward-looking statements". These include, amongst other things, projections, forecasts or estimates of income. These forward-looking statements are based upon certain assumptions, some of which are described in other relevant documents or materials. If you do not understand the contents of this document, you should consult an authorised financial adviser.

Blackrock Advisors (UK) Limited -Dubai Branch is a DIFC Foreign Recognised Company registered with the DIFC Registrar of Companies (DIFC Registered Number 546), with its office at Unit L15 - 01A, ICD Brookfield Place, Dubai International Financial Centre, PO Box 506661, Dubai, UAE, and is regulated by the DFSA to engage in the regulated activities of 'Advising on Financial Products' and 'Arranging Deals in Investments' in or from the DIFC, both of which are limited to units in a collective investment fund (DFSA Reference Number F000738).

**South Africa:** Please be advised that BlackRock Investment Management (UK) Limited is an authorised Financial Services provider with the South African Financial Services Conduct Authority, FSP No. 43288.

**For qualified investors in Switzerland:** This document shall be exclusively made available to, and directed at, qualified investors as defined in Article 10 (3) of the CISA of 23 June 2006, as amended, at the exclusion of qualified investors with an opting-out pursuant to Art. 5 (1) of the Swiss Federal Act on Financial Services ("FinSA").

For information on art. 8 / 9 Financial Services Act (FinSA) and on your client segmentation under art. 4 FinSA, please see the following website: <a href="https://www.blackrock.com/finsa">www.blackrock.com/finsa</a>

Any research in this document has been procured and may have been acted on by BlackRock for its own purpose. The results of such research are being made available only incidentally. The views expressed do not constitute investment or any other advice and are subject to change. They do not necessarily reflect the views of any company in the BlackRock Group or any part thereof and no assurances are made as to their accuracy.

This document is for information purposes only and does not constitute an offer or invitation to anyone to invest in any BlackRock funds and has not been prepared in connection with any such offer.

© 2024 BlackRock, Inc. or its affiliates. All Rights Reserved. BLACKROCK [followed by any other applicable marks such as ALADDIN, iSHARES, etc.] [is a trademark / are trademarks] of BlackRock, Inc. or its affiliates. All other trademarks are those of their respective owners.

### BlackRock.