Investment Directions

Q4 2024: Exposures for today's market

Global Product Solutions Investment & Portfolio Solutions Product Distribution

BlackRock

Positioning for broadening amid volatility and falling rates

Since our last update at midyear, sentiment towards equities has remained positive – but it has not been a straight line up, with recession fears and positioning unwinds triggering bouts of volatility. We could see more flare-ups ahead of the US presidential election. For the final quarter of this eventful year, we're focused on two stories: first, leaning into equity breadth while managing volatility; and second, positioning for global easing cycles – and the opportunity to lock in income while yields remain at elevated levels.

We move from a US tech focus within equities, now leaning into a wider set of opportunities. US earnings growth broadening beyond early AI winners is a sign the economy is more resilient than markets are pricing, we think.

The US Federal Reserve (Fed) has now joined the European Central Bank (ECB) and Bank of England (BoE) on the descent from peak rates, but we see different paths – and paces – downwards for each, against varying macro and inflation backdrops. The bottom line, however, is that rates will be moving lower – so now is the time to lock in income in fixed income, in our view.

We remain pro-risk but see macro data and markets staying volatile into year-end, and geopolitical risks remaining structurally higher. We think this calls for a selective approach across asset classes.

Over the following pages, we refresh our views into year-end on opportunities in equities, fixed income and other diversifiers, with actionable implementation ideas across index, alpha-seeking, liquid alternative and private market strategies. These ideas are grounded in the themes laid out in the BlackRock Investment Institute's <u>Global Outlook</u>.

How we're investing this quarter:

Equity

Quality and breadth underpin opportunity in equities

We look to take advantage of broadening earnings prospects and developed market (DM) easing cycles underway, while still favouring a highquality tilt and selectivity amid volatility. Beyond the US, we continue to prefer a granular, active approach – and see a strong opportunity set in Europe. We continue to see tailwinds for Al beneficiaries.

Fixed income

The time to lock in income is now

Interest rates are falling, but remain elevated for now. We see a strong case for locking in income before that descent gathers pace. We favour the belly of the US Treasury (UST) curve, but feel more comfortable extending duration in Europe. We look to EUR credit, with a preference for quality – though opportunities persist in high yield.

Other diversifiers

Getting strategic with alternative assets

Macro uncertainty and less predictable cross-asset-class correlations call for a broader set of diversifiers, in our view: while bonds are regaining their role as ballast, there may be more volatility in correlations ahead. We look to liquid alts to capture potential alpha amid more volatile markets. In private markets, we see a strategic opportunity to close persistent portfolio underweights.

All figures are in US dollars, unless stated otherwise.

High quality and earnings breadth underpin opportunity in equities

Overall, we see earnings breadth increasing at the sector level, while dispersion continues across single stocks, creating opportunities to generate alpha. As investors grapple with growth risks and geopolitical uncertainty, the equity market has been largely range-bound in recent months. Despite this, earnings growth in the US has improved sequentially QoQ this year from 2023's recession, tracking at 11.6% for Q2, while the sector gathering all the market attention – tech – also delivered 21.2% growth QoQ. We also saw solid earnings from sectors such as financials (18.2% QoQ), healthcare (16.7% QoQ) and utilities (15.2% QoQ).¹ While the global growth deceleration keeps us cautious on leaning further into value and small caps for now, select cyclical exposures and higher-leverage sectors may benefit from the DM easing cycles underway. We look to take advantage of broadening earnings prospects into year-end, while managing volatility through quality and selectivity. We maintain our conviction in US equities and look to select opportunities in Europe.

S&P 500 equal weight valuations are lower versus the market weight index



Source: Bloomberg, as of 25 September 2024.

Positioning for market breadth

Amid signs of a broadening earnings environment, we think the equal-weight S&P 500 could benefit – and we've seen a surge in positive sentiment. We view equal-weight exposures as a tool to moderate mega cap exposure in portfolios. The tech sector comprises a much lower share of the equal-weight S&P 500 (13.9%) versus the market-weight index (31.6%), while the 'Magnificent 7' stocks account for 1.4% versus 29.5% of the indices, respectively.²

We also look to capture market breadth through sectors. As DM easing cycles get underway, we think sectors like utilities and REITs may be well-positioned to benefit from lower rates. We favour them for their defensive properties, heading into the end of the year, when the risk of volatility may be heightened. Given relatively high leverage in the sector, utilities balance sheets could also improve in a lower rate environment. Investor interest has been strong: utilities sector ETPs have gathered \$5.1B globally since the start of May.³ Earnings prospects in the sector also look bright: after registering 15.2% QoQ earnings growth in Q2, momentum has been strong – with utilities registering the third-highest earnings upgrades of any sector over one- and three-month horizons.⁴ We believe the sector could also benefit from Al tailwinds – see p. 4.

Past flows into global ETPs are not a guide to current or future flows and should not be the sole factor of consideration when selecting a product. See appendix for 5Y data. For data reference sources, please refer to the notes on page 12.

Q4 2024 Investment Directions

Quality at the core of portfolios

Even as market breadth expands, elevated volatility leads us to maintain our focus on high-quality exposures at the core of portfolios. Maintaining conviction over the long term is key to building a quality core – leading us to prefer high-conviction alpha strategies, in both ETF and mutual fund wrappers.

We also like systematic strategies leveraging large data sets to develop insights, identify high-quality stocks and generate stock-specific alpha. In the index space, we think the quality factor could help to bolster resilience while capitalising on quality exposure. Quality remains the most popular factor this year in global ETP flows, with \$24.9B added YTD.⁵

Selectivity in regional equities

We continue to see opportunities in Europe, where regional dynamics call for a selective, active approach. While the structural improvement in European earnings has held up – EPS is 38.4% higher today vs. pre-pandemic levels⁶ – we see value in diving beyond the broad index. On a macro level, we look to tailwinds from the ECB cutting cycle – which we think has room to go further and faster should macro data remain tepid and price pressures slow – and now China. The announcement of Chinese monetary and fiscal stimulus in late Q3 has driven an improvement in sentiment towards assets exposed to China – including European luxury stocks. Flows into European equity ETPs remain robust: the region has now seen eight straight months of buying.⁷

For a deeper approach to European sectors, we look to European banks. Valuations, in our view, continue to underprice the sector's earnings potential: EPS is at its highest level since 2008, while valuations remain at record lows.⁸ This suggests the market could be underestimating the quality improvement in the sector. In this context, we think banks can continue do well even as interest rates fall – particularly given the structural change we see in rates, which are unlikely to return to ultra-low levels. More broadly, we favour high-conviction alpha-seeking European equity strategies, where conviction points to opportunity in areas like European semiconductors and luxury, as well as healthcare themes such as GLP-1 drugs.

We also prefer a granular approach to emerging market (EM) equities, which have seen relatively muted sentiment versus their DM peers YTD. The case for selectivity is strengthened by the dispersion in drivers of return and geopolitical and policy environments across EM. Active stock selection may help to differentiate potential winners and losers. In single EM exposures, we like India for its low correlation to global equities, and we've seen strong sentiment from investors this year: \$10.9B has been added to Indian equity ETPs globally YTD, with international demand making up over 70% of total flows.⁹ Read our full range of factors views in <u>Precision Insights: Factors</u>.

Read our full range of views across EM equity and debt in <u>Precision Insights:</u> <u>Emerging markets.</u>

Past flows into global ETPs are not a guide to current or future flows and should not be the sole factor of consideration when selecting a product. See appendix for 5Y data. For data reference sources, please refer to the notes on page 12.

Q4 2024 Investment Directions

Looking to the next leg in Al

Al has remained a strong force for markets in 2024, whether driving positive sentiment or volatility. The key question is whether the billions of dollars of capex coming through can result in profitability – and if so, how soon that will be reflected on balance sheets. Into year-end, we still favour the Al theme, yet we fine-tune our exposure. We think patience is needed as the build-out still has far to go – but the sentiment shift on Al capex could weigh on valuations. Accordingly, we broaden exposure to first-phase beneficiaries in energy, infrastructure and utilities – **building** out and **powering** the vast infrastructure required for Al's expansion.

Tech also remains part of the quality core we favour in equities. Our conviction on tech remains strong – investors have questioned whether the price for growth may be too high, but we believe in tech's growth prospects.

Beneficiaries of the AI build-out

As the AI build-out phase gathers pace, we think markets could be underestimating the scale of capex and AI power needs. As firms invest in everlarger GPU clusters to build more advanced AI models, power capacity requirements are putting a cap on growth: a data centre using a 100k GPU cluster – a target in sight for several large AI players – would require a small power plant to run.¹⁰ As companies and governments continue to build out AI capacity through more advanced models with greater power needs, we believe the infrastructure needed to support these will also require significant investment. Public infrastructure looks well-positioned for this demand, with a strong tilt to the utilities sector.¹¹ Given the power demands of AI, we also look to sustainable energy exposures, against a backdrop of advancing tech, declining costs and supportive policy.

Listed infrastructure exposures also look well-positioned as a low-volatility, high-yielding inflation hedge, providing liquid access to infrastructure subsectors. Private markets are also being increasingly integrated into investors' strategic asset allocation for their distinct investment prospects, and are set to benefit from structural mega forces we see affecting investing now and far into the future, including AI, the low-carbon transition and rewiring supply chains. Looking to <mark>the next leg</mark> of the Al trade

For data reference sources, please refer to the notes on page 10.

Q4 2024 Investment Directions

Positioning for the US election

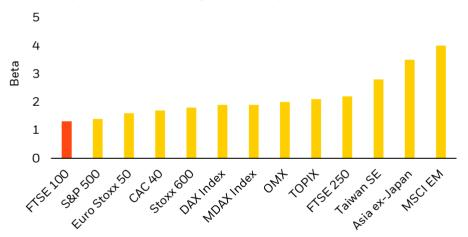
We're in the final countdown to the US election, with Vice President Kamala Harris facing off against former President Donald Trump. The race is set to be very close. Policy differences are becoming sharper – yet control of Congress will be key for implementation.

We see trade as one area with macro implications. Both candidates are likely to pursue additional export controls on national security grounds, especially in advanced technology. On tariffs, Harris is likely to maintain the status quo, with the potential for more targeted tariffs against China. Trump's proposed 60% tariffs on China and 10-20% broad tariffs would be a major escalation. Increased protectionism under either administration reinforces geopolitical and economic fragmentation, one of the structural factors we see keeping inflation higher over the medium term. Reduced legal immigration under either administration – though it is a centrepiece of Trump's campaign – could also have implications for the labour market.

Market attention will likely sharpen as the election approaches. We've taken stock of indirect equity implications, including spillover effects of the prospect of increased tariffs. We turn to UK equities – which we recently upgraded, given a more stable political backdrop post-UK election – to insulate against a potential pickup in trade rhetoric ahead of the vote. Large cap UK equity returns have a low beta to shifts in global trade (see chart), despite their international revenue tilt.¹² With uncertainty likely to push higher into November, alphaseeking strategies could offer a route to capitalise upon stock-level dispersion and cut through short-term volatility to uncover high-quality names.

UK equities could offer a hedge against higher tariffs

Beta of equity returns to world trade growth across global markets, 1997-2024 YTD



Source: Datastream, WorldScope, Goldman Sachs Global Investment Research, August 2024.

Neither party has prioritised tackling the budget deficit. Analysis by our Diversified Strategies team suggests either candidate could be fiscally expansionary – bringing volatility to the long end of the UST curve. Greater pressure on the fiscal deficit could prompt higher issuance and force up 10Y yields. A tighter fiscal response and a moderately weaker macro backdrop, with only a slight deviation from the status quo, could keep that rise in yields relatively muted.

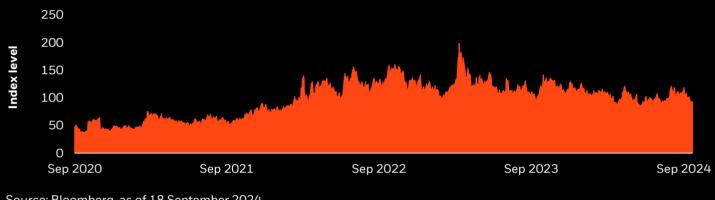
For data reference sources, please refer to the notes on page 12.

Q4 2024 Investment Directions

The time to lock in income is now

Against a moderating growth backdrop and increasingly benign inflation, the Fed kicked off its cutting cycle in September, after the ECB and the BoE began earlier in the summer. A US recession is not our base case: we expect a gradual building of labour market slack, consistent with a still-solid, but cooling, US economy. We think this sets up a favourable environment for fixed income, particularly around the belly of the UST curve, with the front end subject to rate repricing and near-term volatility, while the return of term premium and potential fiscal pressures weigh on the long end. We're more comfortable extending duration in the euro area and prefer EUR versus USD credit, with growth having bottomed in Europe. Our focus on income is shared by investors: with \$325B added to fixed income ETPs globally, 2024 is within striking distance of 2023's annual record (\$330B).¹ We look to lock in elevated yields via fixed maturity products in both regions.

Volatility has eased in US Treasuries – supporting a return to fixed income as rates fall MOVE index, September 2019 – September 2024



Source: Bloomberg, as of 18 September 2024.

Staying nimble with duration in rates

Eurozone growth has hit a speed bump in H2 with economic surprise indices firmly in negative territory since June. A faltering recovery, combined with headline inflation that dropped below 2% in September underscores our desire to extend duration in European government bonds (EGBs). A rise in real incomes and less restrictive policy should in theory boost domestic demand in 2025, but a combination of structural challenges facing the European manufacturing complex, coupled with US election uncertainty and still-sluggish China demand – despite stimulus – could keep the ongoing recovery muted. For income-seeking investors, we look to fixed-maturity bond products, which hold a diversified portfolio of bonds with similar maturity dates.

In the US, the start of the Fed easing cycle keeps us positive on the belly of the curve. We prefer this segment for income – and with better risk-return versus the long end and volatility still riling the front end in the near term. The 25 versus 50bp cut debate remains live for upcoming Fed meetings, with 250bps of cuts priced over the eight meetings to July 2025.² Rates are the most popular sector in the fixed income ETP universe globally. In the US, Q3 inflows into short (\$22.7B) and long duration rates ETPs (\$37.7B) are leading, while intermediate (\$19.2B) and blended maturities (\$12B) saw close to even Q3 buying.³

Past flows into global ETPs are not a guide to current or future flows and should not be the sole factor of consideration when selecting a product. See appendix for 5Y data. For data reference sources, please refer to the notes on page 12.

Q4 2024 Investment Directions

A quality preference in credit

We look to credit today as a source of income and prefer investment grade (IG) over high yield (HY). While spreads are tight, we think the yields on offer provide attractive carry and duration risk in IG looks favourable, amid a growing case for the ECB to accelerate the pace of cuts in 2025. We expect a slow grind tighter in Q4 as European investors increasingly look to EUR credit over USD exposures, given potential US election volatility, strong credit fundamentals, ECB rate cuts and corporate leverage declining from its peak. We're more confident in spread tightening in EUR IG versus HY. Within IG corporates, we are most constructive on the EUR and GBP markets. The EUR IG and HY markets have outpaced their USD counterparts YTD – we think EUR IG markets, in particular, can continue to withstand near-term macro headwinds, with a cyclical recovery underway, albeit a slow one.⁴ The iTraxx Crossover index has not seen a single default in this cycle,⁵ evidencing the lower sensitivity of EUR credit markets to growth fluctuations.

Opportunities also persist in EUR HY, in our view. At the index level, spreads have been range-bound between 300 and 400bps. However, idiosyncratic moves have become more pronounced during the latest earnings season, leading to larger single-name shifts.⁶ This heightened focus on cyclical risk, spurred by profit warnings and earnings misses, underscores the importance of sector-specific analysis – and an active approach. Weaker earnings in Q2 showed reduced consumer demand, predominantly in the autos, airlines and retail sectors.⁷ With the market backdrop remaining benign and spreads not far off their late-spring lows,⁸ we expect EUR HY primary market activity to restart soon. While net supply should still rise, we don't currently expect it to maintain the high pace seen from May to mid-July. Our analysis shows that EMEA investor portfolios have a heavy skew towards EUR IG exposures, at 8% on average, compared to 0.4% in EUR HY and 1.3% in global HY, highlighting an under-allocation to HY compared to our strategic model portfolios – see p. 8.⁹

Read our full range of granular views across USD and EUR credit in <u>Precision</u> <u>insights: credit</u>.

An opportunity to allocate to fixed income – across the risk spectrum

In our latest review of client portfolio positioning, leveraging Morningstar portfolio holdings, we analysed the 250 largest EMEA-domiciled moderate risk multi-asset portfolios based on AUM. This exercise revealed that European investors remain under-allocated to fixed income, despite relatively elevated rates.

We see an overall risk-on mode in client portfolios, with equity allocations picking up – this highlights a gap in allocations to fixed income when compared to our BlackRock EUR Strategic Model. The difference in fixed income allocations between the average EMEA portfolio and the BlackRock Model currently sits at c.13%, with an underweight to government bonds accounting for the majority of that gap. We see an opportunity to lock in more income in portfolios across the entire risk spectrum – but especially in the rates space, where we see the biggest gap in positioning (c.16% versus our model – see chart 1). We prefer to take duration risk in EGBs over USTs, in line with the BlackRock Model (see chart 2).

In credit, EUR IG remains a structural overweight in EMEA portfolios, but the size of the overweight has gone down slightly QoQ as some of it has been reallocated to rates. On a relative value basis, we see an opportunity for investors to add spread risk, especially in the EUR HY space – where the average portfolio is currently at a 4% underweight compared to our model.

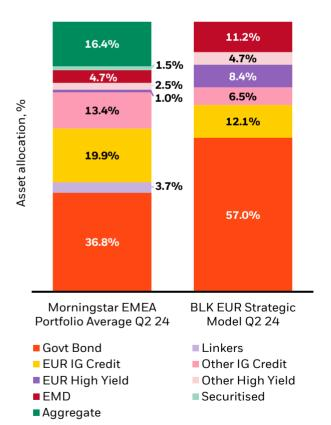
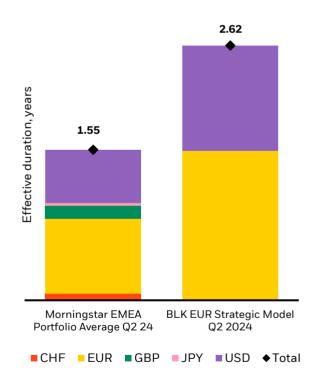


Chart 1: fixed income sleeve comparison

Chart 2: effective duration difference



For data reference sources, please refer to the notes on page 12.

This information is not intended as a recommendation to invest in any particular asset class or strategy or as a promise - or even estimate - of future performance. Source (Portfolio Average Q2'24), June 2024: BlackRock Portfolio Consulting EMEA, BlackRock Aladdin, Morningstar. Portfolio average allocation based on 256 moderate risk multi-asset EMEA domiciled portfolios collected by between 30/04/2024 – 28/06/2024. We also show the BlackRock MPS EUR Strategic Moderate Model as of 20/06/2024. For Illustrative purposes only, and subject to change.

Q4 2024 Investment Directions

Navigating volatility through alternative assets

As growth has moderated in the US, market volatility returned in Q3 with the largest spike in the VIX since October 2020, catalysed by weaker-than-expected US labour market data. Although the selloff in the first few days of August was matched by a sizeable recovery, implied volatility in rates remains elevated on monetary policy uncertainty and the upcoming US election.¹ In this environment, we see room to dial up exposure to alternative assets – to diversify sources of return and downside management – as correlations across asset classes remain less predictable than in the past.

We look to liquid alts and multi-asset strategies for better risk-adjusted returns, given their idiosyncratic return profile and potential to navigate volatility while delivering consistent alpha. We advocate for dividend stocks through high-quality alpha strategies as a source of income and look to gold as a diversifier and hedge against structurally higher geopolitical risk. Private markets offer an opportunity to unlock stable returns, while closing a material portfolio underweight.

Private market asset classes exhibit low correlation versus public fixed income and equity Expected correlations between asset classes

| | 1 | 2 | 3 | 4 | 5 | 6 | 7 |
|-------------------------|-------|------|------|------|------|------|------|
| 1 Global fixed income | 1.00 | | | | | | |
| 2 Global equities | -0.04 | 1.00 | | | | | |
| 3 Core real estate | 0.14 | 0.70 | 1.00 | | | | |
| 4 Private equity | -0.05 | 0.64 | 0.52 | 1.00 | | | |
| 5 Infrastructure equity | -0.03 | 0.69 | 0.50 | 0.47 | 1.00 | | |
| 6 Private credit | -0.11 | 0.59 | 0.56 | 0.45 | 0.38 | 1.00 | |
| 7 Hedge funds | 0.02 | 0.34 | 0.22 | 0.25 | 0.27 | 0.17 | 1.00 |

This information is not intended as a recommendation to invest in any particular asset class or strategy or as a promise - or even estimate - of future performance. Forecasts are not a reliable indicator of future performance. Source: BlackRock, as of August 2024; CMA data as of 28/06/2024; currency: EUR; time period: 10 years. Return assumptions are total nominal returns. Asset return expectations are net of assumed fees. Fees and alpha are estimates for illustrative purposes only and do not represent any actual fund performance. Indices are unmanaged and one cannot invest directly in an index. These portfolios represent a sample of just four of the various possible solutions on the efficiency frontier. BlackRock has not considered the specific needs of the client and is not making any recommendation of any particular option. You should consider the most appropriate allocation for your needs. Global Equities are proxied by the MSCI All Country World Index, Global Fixed Income by the Bloomberg Global Aggregate Index. Hedge funds are modelled by a global fund weighted and currency-hedged proxy aggregating different hedge fund strategies.

Diversifying through liquid alts

In this environment, we look to build up exposure to idiosyncratic risk. We see liquid alts an effective hedge against volatility spikes and economic shocks, with potential to significantly improve portfolio outcomes, particularly as we approach the US presidential election in November – see p. 5. Macro alternatives position long-short across countries based on economic growth, inflation and policy, seeking to generate alpha uncorrelated to traditional stocks and bonds. These strategies aim to capitalise on dislocations in prices across asset classes and countries and deliver in times of market turmoil.

Strategies targeting precise market segments may be well-positioned to achieve superior risk-adjusted returns by leveraging rigorous bottom-up analysis – with minimal correlation to other parts of the portfolio.

For data reference sources, please refer to the notes on page 12.

Q4 2024 Investment Directions

Active equity income

In an environment of heightened macroeconomic uncertainty, investors are increasingly seeking returns with reduced exposure to broad equity market risks. Dividend-focused strategies can provide a defensive positioning within equities, offering steady cash flows that enhance portfolio diversification.

Systematic equity income strategies adopt a cutting-edge approach by combining human expertise, big data analytics and Al/machine learning. This allows us to target attractive yields while maintaining a lower volatility profile to preserve defensive attributes. Additionally, an options overlay can further enhance income potential and allow participation in market upside with controlled drawdowns, reflecting the growing sophistication of investors in blending index and active funds in portfolios to achieve more granular and diversified outcomes.

Opportunity in metals and miners

Heading into year-end, we see investors staying positive on risk – but with an eye to building defence in portfolios. This has put gold in focus, even as prices have hit successive all-time highs this year.² Gold's role as a potential hedge against geopolitical risk (see BlackRock's <u>Geopolitical Risk Indicator</u>) has driven up demand in recent months, with a significant shift in sentiment coming through in ETP flows: \$7.8B has been added to gold exposures globally since May, following 11 consecutive months of net outflows totalling -\$24.1B.³

We aim to bolster portfolio resilience through physical gold exposure. Investors may also look to gold miners: Q2 earnings delivered the inflection we hoped to see and valuations look attractive versus physical gold and historical averages. With energy costs softening, our Fundamental Equity team sees a strong outlook for margins at current prices.⁴

Strong central bank demand for gold has also supported sentiment this year. The latest data shows record central bank buying in H1 2024 – and our analysis suggests there may be room to run. As a percentage of overall reserves, we see some countries with gold holdings in excess of 70%, while others – including China and India – hold significantly less, at around the 5-15% range,⁵ pointing to space for further allocation.

Elsewhere in commodities, we note the rebound in sentiment towards industrial metals such as copper off the back of China's stimulus announcements – alleviating near-term fears around over-supply and creating a supportive backdrop for copper miners, we think. We see a long-term case for copper as a critical component in technologies driving the Al and low-carbon transition mega forces, amid persistent supply-demand imbalances for the metal.

Past flows into global ETPs are not a guide to current or future flows and should not be the sole factor of consideration when selecting a product. See appendix for 5Y data. For data reference sources, please refer to the notes on page 12.

Q4 2024 Investment Directions

Building strategic exposure to private markets

As the landscape of technology, central bank rate trajectories and the lowcarbon transition continues to evolve, we believe private equity (PE) offers distinct advantages when integrated into existing portfolios. While global interest rates have started to fall, we see sticky inflation keeping rates elevated into 2025. This macro backdrop has shifted the focus of PE from leverage and multiple expansion to driving value through operational improvements, revenue growth and margin enhancement. Global M&A activity has hit \$2.3T so far this year, up 26.8% YoY, illustrating a wealth of opportunity in the space.⁶

The BlackRock Investment Institute's Capital Market Assumptions suggest an optimal portfolio allocation to private markets of 10%.⁷ However, our research shows that EMEA portfolios currently allocate less than 1% on average, pointing to a significant structural under-allocation and untapped potential within this space. We see benefits in building a portfolio of private market exposures across asset classes, tailored to an investor's risk appetite and investment objectives. Investors can benefit from a deliberate approach here, considering where their private market allocations are sourced from: when funded by public equities alone, a 20% portfolio allocation to diversified private markets shows an increase in returns from 4.9% to 6.0%, on average, with a consistent level of risk, while funding from both equities and fixed income shows a slightly higher increase in returns to 6.3%, and a more sizeable uptick in risk.⁸

'Outsourcing' diversification through multi-asset funds

In an increasingly complex macroeconomic environment, global markets are more interconnected than ever: shocks and new information can ripple across asset classes, often with uneven effects. Economic fluctuations and shifts in investor sentiment can disproportionately impact different segments of an asset class, highlighting the need for robust portfolio strategies.

In this climate of heightened dispersion and valuation expansion, many investors are turning to high-conviction, unconstrained multi-asset strategies to navigate market complexities. By blending a dynamic mix of carefully selected equities with a diversified bond allocation, multi-asset funds may be strategically positioned to benefit from key macro trends, including inflationary pressures and interest rate volatility.

For data reference sources, please refer to the notes on page 12.

Q4 2024 Investment Directions

Notes

Equities (p. 2-5)

- 1,2 Source: Bloomberg, as of 17 September 2024. Based on the S&P 500 Index.
- 3, 5, 7, 9 Source: BlackRock and Markit, as of 1 October 2024.
- 4, 11 Source: iShares.com, as of 17 September 2024
- 5 Source: Source: LSEG Datastream, MSCI, as of 17 September 2024
- ${\bf 6}\,$ Source: Bloomberg, as of 16 September 2024. Based on the Stoxx 600 Europe Index.
- 7 Source: Bloomberg, as of 20 May 2024. Based on estimates on the Stoxx Europe 600 Banks Index.
- **8** Source: Bloomberg, as of 16 September. Valuations are based on the 12m forward price-to-earnings ratio for the Stoxx Europe 600 Banks Index.
- **10** Source: BlackRock Fundamental Equities, as of 20 August 2024.
- **12** Source: Datastream, WorldScope, Goldman Sachs Global Investment Research, as of 30 August 2024.

Fixed income (p. 6-8)

- 1, 3 Source: BlackRock and Markit, as of 1 October 2024.
- 2 Source: Bloomberg, as of 17 September 2024.
- **4** Source: BlackRock, as of 26 September 2024.
- **5** Source: Goldman Sachs, as of 2 August 2024.
- 6,7 Source: Barclays, as of 2 August 2024.
- 8 Source: BlackRock, as of 26 September 2024.

9 Source: BlackRock Portfolio Consulting EMEA, BlackRock Aladdin, Morningstar, March 2024. Portfolio average allocation based on 294 moderate portfolios collected between 02/01/2024 – 28/03/2024. Currency: EUR.

Other diversifiers (p. 9-11)

- 1, 2, 6 Source: Bloomberg, as of 16 September 2024.
- **3** Source: BlackRock and Markit, as of 1 October 2024.
- 4 Source: BlackRock Fundamental Equities, as of 26 September 2024.
- 5 Source: BlackRock, as of 20 September 2024.
- **7** Source: BlackRock Investment Institute, with data from Refinitiv Datastream and Bloomberg, August 2024. Data as of 28 June 2024.

8 Source: BlackRock, as of August 2024; CMA data as of 28/06/2024; currency: EUR; Global Fixed Income Proxy: Barclays Global Aggregate Index hedged, Global Equity Proxy: MSCI All Country World Index.

Annual flows into global ETPs by exposure type, 2019 - 2024 to date

| | 2019 | 2020 | 2021 | 2022 | 2023 | 2024 YTD |
|-----------------------|---------|----------|----------|----------|----------|----------|
| Global quality factor | \$11.2B | \$6.8B | \$7.7B | \$14B | \$36B | \$24.9 |
| Utilities sector | \$2.5B | \$0.9B | \$1B | \$6.1 | -\$1.3 | \$2.8 |
| European equity | -\$5.2B | \$7.6B | \$27.5B | -\$16.5B | \$7.6B | \$16.2B |
| Indian equity | \$1.1B | \$0.13B | \$0.83B | -\$0.94B | \$9.99B | \$10.9B |
| Fixed income | \$251.0 | \$276.5B | \$282.2B | \$264.4B | \$331.1B | \$324.7B |
| Eurozone rates | \$1.0B | \$4.9B | \$2.6B | \$6.7B | \$12.8B | \$4.1B |
| US rates | \$50.3B | \$31.2B | \$62.6B | \$176.2B | \$143.0B | \$93.4B |
| Gold | \$19B | \$45.5B | -\$9.7B | -\$3.3B | -\$14.9B | -\$0.4B |
| | | | | | | |

BlackRock's Long-Term Capital Market Assumption Disclosures: This information is not intended as a recommendation to invest in any particular asset class or strategy or product or as a promise of future performance. Note that these asset class assumptions are passive, and do not consider the impact of active management. All estimates in this document are in US dollar terms unless noted otherwise. Given the complex risk-reward trade-offs involved, we advise clients to rely on their own judgment as well as quantitative optimisation approaches in setting strategic allocations to all the asset classes and strategies. References to future returns are not promises or even estimates of actual returns a client portfolio may achieve. Assumptions, opinions and estimates are provided for illustrative purposes only. They should not be relied upon as recommendations to buy or sell securities. Forecasts of financial market trends that are based on current market conditions constitute our judgment and are subject to change without notice. We believe the information provided here is reliable, but do not warrant its accuracy or completeness. If the reader chooses to rely on the information, it is at its own risk. This material has been prepared for information purposes only and is not intended to provide, and should not be relied on for, accounting, legal, or tax advice. The outputs of the assumptions are provided for illustration purposes only and are subject to significant limitations. "Expected" return estimates are subject to uncertainty and error. Expected returns for each asset class can be conditional on economic scenarios; in the event a particular scenario comes to pass, actual returns could be significantly higher or lower than forecasted. Because of the inherent limitations of all models, potential investors should not rely exclusively on the model when making an investment decision. The model cannot account for the impact that economic, market, and other factors may have on the implementation and ongoing management of an actual investment portfolio. Unlike actual portfolio outcomes, the model outcomes do not reflect actual trading, liquidity constraints, fees, expenses, taxes and other factors that could impact future returns.

Index Disclosures: Index returns are for illustrative purposes only and do not represent any actual fund performance. Index performance returns do not reflect any management fees, transaction costs or expenses. Indices are unmanaged and one cannot invest directly in an index.

General disclosure: This material is intended for information purposes only, and does not constitute investment advice, a recommendation or an offer or solicitation to purchase or sell any securities to any person in any jurisdiction in which an offer, solicitation, purchase or sale would be unlawful under the securities laws of such jurisdiction. This material may contain estimates and forward-looking statements, which may include forecasts and do not represent a guarantee of future performance. This information is not intended to be complete or exhaustive. No representations or warranties, either express or implied, are made regarding the accuracy or completeness of the information contained herein. The opinions expressed are as of August 2024 and are subject to change without notice. Reliance upon information in this material is at the sole discretion of the reader. Investing involves risks.

This document is marketing material: Before investing please read the Prospectus and the PRIIPs KID available on www.blackrock.com/it, which contain a summary of investors' rights.

Risk Warnings

Investors should refer to the prospectus or offering documentation for the funds full list of risks.

Capital at risk. The value of investments and the income from them can fall as well as rise and are not guaranteed. Investors may not get back the amount originally invested.

Past performance is not a reliable indicator of current or future results and should not be the sole factor of consideration when selecting a product or strategy.

Changes in the rates of exchange between currencies may cause the value of investments to diminish or increase. Fluctuation may be particularly marked in the case of a higher volatility fund and the value of an investment may fall suddenly and substantially. Levels and basis of taxation may change from time to time and depend on personal individual circumstances.

Regulatory information

This material is for distribution to Professional Clients (as defined by the Financial Conduct Authority or MiFID Rules) only and should not be relied upon by any other persons.

This document is marketing material.

In the UK and Non-European Economic Area (EEA)

countries: this is issued by BlackRock Advisors (UK) Limited, which is authorised and regulated by the Financial Conduct Authority. Registered office: 12 Throgmorton Avenue, London, EC2N 2DL, Tel: +44 (0)20 7743 3000. Registered in England and Wales No. 00796793. For your protection, calls are usually recorded. Please refer to the Financial Conduct Authority website for a list of authorised activities conducted by BlackRock.

In the European Economic Area (EEA): this is issued by BlackRock (Netherlands) B.V. is authorised and regulated by the Netherlands Authority for the Financial Markets. Registered office Amstelplein 1, 1096 HA, Amsterdam, Tel: 020 – 549 5200, Tel: 31-20-549-5200. Trade Register No. 17068311 For your protection telephone calls are usually recorded.

In Italy: For information on investor rights and how to raise complaints please go to https://www.blackrock.com/corporate/compliance/investor-right available in Italian.

For investors in Israel: BlackRock Investment Management (UK) Limited is not licenced under Israel's Regulation of Investment Advice, Investment Marketing and Portfolio Management Law, 5755-1995 (the "Advice Law"), nor does it carry insurance thereunder. **For investors in South Africa:** Please be advised that BlackRock Investment Management (UK) Limited is an authorised Financial Services provider with the South African Financial Services Conduct Authority, FSP No. 43288.

For qualified investors in Switzerland:

This document is marketing material.

This document shall be exclusively made available to, and directed at, qualified investors as defined in Article 10 (3) of the CISA of 23 June 2006, as amended, at the exclusion of qualified investors with an opting-out pursuant to Art. 5 (1) of the Swiss Federal Act on Financial Services ("FinSA").

For information on art. 8 / 9 Financial Services Act (FinSA) and on your client segmentation under art. 4 FinSA, please see the following website: <u>www.blackrock.com/finsa</u>.

For investors in Bahrain

The information contained in this document is intended strictly for sophisticated institutions.

The information contained in this document, does not constitute and should not be construed as an offer of, invitation or proposal to make an offer for, recommendation to apply for or an opinion or guidance on a financial product, service and/or strategy. Whilst great care has been taken to ensure that the information contained in this document is accurate, no responsibility can be accepted for any errors, mistakes or omissions or for any action taken in reliance thereon. You may only reproduce, circulate and use this document (or any part of it) with the consent of BlackRock.

The information contained in this document is for information purposes only. It is not intended for and should not be distributed to, or relied upon by, members of the public.

The information contained in this document, may contain statements that are not purely historical in nature but are "forward-looking statements". These include, amongst other things, projections, forecasts or estimates of income. These forward-looking statements are based upon certain assumptions, some of which are described in other relevant documents or materials. If you do not understand the contents of this document, you should consult an authorised financial adviser.

For investors in Dubai (DIFC)

The information contained in this document is intended strictly for Professional Clients as defined under the Dubai Financial Services Authority ("DFSA") Conduct of Business (COB) Rules.

The information contained in this document, does not constitute and should not be construed as an offer of, invitation or proposal to make an offer for, recommendation to apply for or an opinion or guidance on a financial product, service and/or strategy. Whilst great care has been taken to ensure that the information contained in this document is accurate, no responsibility can be accepted for any errors, mistakes or omissions or for any action taken in reliance thereon. You may only reproduce, circulate and use this document (or any part of it) with the consent of BlackRock.

The information contained in this document is for information purposes only. It is not intended for and should not be distributed to, or relied upon by, members of the public.

Q4 2024 Investment Directions

The information contained in this document, may contain statements that are not purely historical in nature but are "forward-looking statements". These include, amongst other things, projections, forecasts or estimates of income. These forward-looking statements are based upon certain assumptions, some of which are described in other relevant documents or materials. If you do not understand the contents of this document, you should consult an authorised financial adviser.

For investors in Kuwait

The information contained in this document is intended strictly for sophisticated institutions that are 'Professional Clients' as defined under the Kuwait Capital Markets Law and its Executive Bylaws.

The information contained in this document, does not constitute and should not be construed as an offer of, invitation or proposal to make an offer for, recommendation to apply for or an opinion or guidance on a financial product, service and/or strategy. Whilst great care has been taken to ensure that the information contained in this document is accurate, no responsibility can be accepted for any errors, mistakes or omissions or for any action taken in reliance thereon. You may only reproduce, circulate and use this document (or any part of it) with the consent of BlackRock.

The information contained in this document is for information purposes only. It is not intended for and should not be distributed to, or relied upon by, members of the public.

The information contained in this document, may contain statements that are not purely historical in nature but are "forward-looking statements". These include, amongst other things, projections, forecasts or estimates of income. These forward-looking statements are based upon certain assumptions, some of which are described in other relevant documents or materials. If you do not understand the contents of this document, you should consult an authorised financial adviser.

For investors in Oman

The information contained in this document is intended strictly for sophisticated institutions.

The information contained in this document, does not constitute and should not be construed as an offer of, invitation or proposal to make an offer for, recommendation to apply for or an opinion or guidance on a financial product, service and/or strategy. Whilst great care has been taken to ensure that the information contained in this document is accurate, no responsibility can be accepted for any errors, mistakes or omissions or for any action taken in reliance thereon. You may only reproduce, circulate and use this document (or any part of it) with the consent of BlackRock.

The information contained in this document is for information purposes only. It is not intended for and should not be distributed to, or relied upon by, members of the public.

The information contained in this document, may contain statements that are not purely historical in nature but are "forward-looking statements". These include, amongst other things, projections, forecasts or estimates of income. These forward-looking statements are based upon certain assumptions, some of which are described in other relevant documents or materials. If you do not understand the contents of this document, you should consult an authorised financial adviser.

For investors in Qatar

The information contained in this document is intended strictly for sophisticated institutions.

The information contained in this document, does not constitute and should not be construed as an offer of, invitation or proposal to make an offer for, recommendation to apply for or an opinion or guidance on a financial product, service and/or strategy. Whilst great care has been taken to ensure that the information contained in this document is accurate, no responsibility can be accepted for any errors, mistakes or omissions or for any action taken in reliance thereon. You may only reproduce, circulate and use this document (or any part of it) with the consent of BlackRock.

The information contained in this document is for information purposes only. It is not intended for and should not be distributed to, or relied upon by, members of the public.

The information contained in this document, may contain statements that are not purely historical in nature but are "forward-looking statements". These include, amongst other things, projections, forecasts or estimates of income. These forward-looking statements are based upon certain assumptions, some of which are described in other relevant documents or materials. If you do not understand the contents of this document, you should consult an authorised financial adviser.

For investors in Saudi Arabia

This material is for distribution to Institutional and Qualified Clients (as defined by the Implementing Regulations issued by Capital Market Authority) only and should not be relied upon by any other persons.

The information contained in this document, does not constitute and should not be construed as an offer of, invitation or proposal to make an offer for, recommendation to apply for or an opinion or guidance on a financial product, service and/or strategy. Whilst great care has been taken to ensure that the information contained in this document is accurate, no responsibility can be accepted for any errors, mistakes or omissions or for any action taken in reliance thereon. You may only reproduce, circulate and use this document (or any part of it) with the consent of BlackRock.

The information contained in this document is for information purposes only. It is not intended for and should not be distributed to, or relied upon by, members of the public.

The information contained in this document, may contain statements that are not purely historical in nature but are "forward-looking statements". These include, amongst other things, projections, forecasts or estimates of income. These forward-looking statements are based upon certain assumptions, some of which are described in other relevant documents or materials. If you do not understand the contents of this document, you should consult an authorised financial adviser.

For investors in United Arab Emirates

The information contained in this document is intended strictly for Professional Investors.

The information contained in this document, does not constitute and should not be construed as an offer of, invitation or proposal to make an offer for, recommendation to apply for or an opinion or guidance on a financial product, service and/or strategy. Whilst great care has been taken to

Q4 2024 Investment Directions

ensure that the information contained in this document is accurate, no responsibility can be accepted for any errors, mistakes or omissions or for any action taken in reliance thereon. You may only reproduce, circulate and use this document (or any part of it) with the consent of BlackRock. The information contained in this document is for information purposes only. It is not intended for and should not be distributed to, or relied upon by, members of the public.

The information contained in this document, may contain statements that are not purely historical in nature but are "forward-looking statements". These include, amongst other things, projections, forecasts or estimates of income. These forward-looking statements are based upon certain assumptions, some of which are described in other relevant documents or materials. If you do not understand the contents of this document, you should consult an authorised financial adviser.

For investors in South Africa and Mauritius The information contained in this document is intended strictly for Sophisticated Investors.

The information contained in this document, does not constitute and should not be construed as an offer of, invitation or proposal to make an offer for, recommendation to apply for or an opinion or guidance on a financial product, service and/or strategy. Whilst great care has been taken to ensure that the information contained in this document is accurate, no responsibility can be accepted for any errors, mistakes or omissions or

for any action taken in reliance thereon. You may only reproduce, circulate and use this document (or any part of it) with the consent of BlackRock.

The information contained in this document is for information purposes only. It is not intended for and should not be distributed to, or relied upon by, members of the public. The information contained in this document, may contain statements that are not purely historical in nature but are "forward looking statements". These include, amongst other things, projections, forecasts or estimates of income. These forward-looking statements are based upon certain assumptions, some of which are described in other relevant documents or materials. If you do not understand the contents of this document, you should consult an authorised financial adviser.

For investors in Botswana, Namibia, and Kenya The information contained in this document is intended strictly for Central Banks and Sovereign Investors.

The information contained in this document, does not constitute and should not be construed as an offer of, invitation or proposal to make an offer for, recommendation to apply for or an opinion or guidance on a financial product, service and/or strategy. Whilst great care has been taken to ensure that the information contained in this document is accurate, no responsibility can be accepted for any errors, mistakes or omissions or for any action taken in reliance thereon. You may only reproduce, circulate and use this document (or any part of it) with the consent of BlackRock.

The information contained in this document is for information purposes only. It is not intended for and should not be distributed to, or relied upon by, members of the public. The information contained in this document, may contain statements that are not purely historical in nature but are "forward looking statements". These include, amongst other things, projections, forecasts or estimates of income. These forward-looking statements are based upon certain assumptions, some of which are described in other relevant documents or materials. If you do not understand the contents of this document, you should consult an authorised financial adviser.

For investors in Egypt

The information contained in this document is intended strictly for Central Banks and Sovereign clients.

The information contained in this document, does not constitute and should not be construed as an offer of, invitation or proposal to make an offer for, recommendation to apply for or an opinion or guidance on a financial product, service and/or strategy. Whilst great care has been taken to ensure that the information contained in this document is accurate, no responsibility can be accepted for any errors, mistakes or omissions or for any action taken in reliance thereon. You may only reproduce, circulate and use this document (or any part of it) with the consent of BlackRock. The information contained in this document is for information purposes only. It is not intended for and should not be distributed to, or relied upon by, members of the public.

The information contained in this document, may contain statements that are not purely historical in nature but are "forward looking statements". These include, amongst other things, projections, forecasts or estimates of income. These forward looking statements are based upon certain assumptions, some of which are described in other relevant documents or materials. If you do not understand the contents of this document, you should consult an authorised financial adviser.

For investors in Azerbaijan, Jordan, Kazakhstan, and Pakistan

The information contained in this document is intended strictly for Central Banks and Sovereign Investors.

The information contained in this document, does not constitute and should not be construed as an offer of, invitation or proposal to make an offer for, recommendation to apply for or an opinion or guidance on a financial product, service and/or strategy. Whilst great care has been taken to ensure that the information contained in this document is accurate, no responsibility can be accepted for any errors, mistakes or omissions or for any action taken in reliance thereon. You may only reproduce, circulate and use this document (or any part of it) with the consent of BlackRock.

The information contained in this document is for information purposes only. It is not intended for and should not be distributed to, or relied upon by, members of the public. The information contained in this document, may contain statements that are not purely historical in nature but are "forward looking statements". These include, amongst other things, projections, forecasts or estimates of income. These forward looking statements are based upon certain assumptions, some of which are described in other relevant documents or materials. If you do not understand the contents of this document, you should consult an authorised financial adviser.

The information contained in this document is intended for the exclusive use of Central Banks and Sovereign Investors and is not for redistribution or further dissemination.

Q4 2024 Investment Directions

The information contained in this document, does not constitute and should not be construed as an offer of, invitation or proposal to make an offer for, recommendation to apply for or an opinion or guidance on a financial product, service and/or strategy. Whilst great care has been taken to ensure that the information contained in this document is accurate, no responsibility can be accepted for any errors, mistakes or omissions or for any action taken in reliance thereon. You may only reproduce, circulate and use this document (or any part of it) with the consent of BlackRock. The information contained in this document is for information purposes only. It is not intended for and should not be distributed to, or relied upon by, members of the public. The information contained in this document, may contain statements that are not purely historical in nature but are "forward looking statements". These include, amongst other things, projections, forecasts or estimates of income. These forward looking statements are based upon certain assumptions, some of which are described in other relevant documents or materials. If you do not understand the contents of this document, you should consult an authorised financial adviser.

BlackRock does not hold any regulatory licenses or registrations in **Egypt**, **Azerbaijan**, **Jordan**, **Kazakhstan**, and **Pakistan** and is therefore not licensed to conduct any regulated business activity under the relevant laws and regulations as they apply to any entity intending to carry on business in MEA, nor does BlackRock purport to carry on, any regulated activity in any country in MEA. BlackRock funds, and/or services shall not be offered or sold to any person in any jurisdiction in which such an offer, solicitation, purchase, or sale would be deemed unlawful under the securities laws or any other relevant laws of such jurisdiction(s).

This material is provided to the recipient on a strictly confidential basis and is intended for informational or educational purposes only. Nothing in this document, directly or indirectly, represents to you that BlackRock will provide, or is providing BlackRock products or services to the recipient, or is making available, inviting, or offering for subscription or purchase, or invitation to subscribe for or purchase, or sale, of any BlackRock fund, or interests therein. This material neither constitutes an offer to enter into an investment agreement with the recipient of this document, nor is it an invitation to respond to it by making an offer to enter into an investment agreement.

The distribution of the information contained herein may be restricted by law and any person who accesses it is required to comply with any such restrictions. By reading this information you confirm that you are aware of the laws in your own jurisdiction regarding the provision and sale of funds and related financial services or products, and you warrant and represent that you will not pass on or utilize the information contained herein in a manner that could constitute a breach of such laws by BlackRock, its affiliates or any other person.

Latin America

In Latin America, for institutional investors and financial intermediaries only (not for public distribution). This material is for educational purposes only and does not constitute investment advice or an offer or solicitation to sell or a solicitation of an offer to buy any shares of any fund or security and it is your responsibility to inform yourself of, and to observe, all applicable laws and regulations of your relevant jurisdiction. If any funds are mentioned or inferred in this material, such funds may not been registered with the securities regulators of Argentina, Brazil, Chile, Colombia, Mexico, Panama, Peru, Uruguay or any other securities regulator in any Latin American country and thus, may not be publicly offered in any such countries. The securities regulators of any country within Latin America have not confirmed the accuracy of any information contained herein. No information discussed herein can be provided to the general public in Latin America. The contents of this material are strictly confidential and must not be passed to any third party.

In Argentina, only for use with Qualified Investors under the definition as set by the Comisión Nacional de Valores (CNV).

In Brazil, this private offer does not constitute a public offer, and is not registered with the Brazilian Securities and Exchange Commission, for use only with professional investors as such term is defined by the *Comissão de Valores Mobiliários*.

In Chile, The securities if any described in this document are foreign securities, therefore: i) their rights and obligations will be subject to the legal framework of the issuer's country of origin, and therefore, investors must inform themselves regarding the form and means through which they may exercise their rights; and that ii) the supervision of the Commission for the Financial Market (Comisión para el Mercado Financiero or "CMF") will be concentrated exclusively on compliance with the information obligations established in General Standard No. 352 of the CMF and that, therefore, the supervision of the security and its issuer will be mainly made by the foreign regulator;

In the case of a fund not registered with the CMF is subject to General Rule No. 336 issued by the SVS (now the CMF). The subject matter of this sale may include securities not registered with the CMF; therefore, such securities are not subject to the supervision of the CMF. Since the securities are not registered in Chile, there is no obligation of the issuer to make publicly available information about the securities in Chile. The securities shall not be subject to public offering in Chile unless registered with the relevant registry of the CMF.

In Colombia, the sale of each fund discussed herein, if any, is addressed to less than one hundred specifically identified investors, and such fund may not be promoted or marketed in Colombia or to Colombian residents unless such promotion and marketing is made in compliance with Decree 2555 of 2010 and other applicable rules and regulations related to the promotion of foreign financial and/or securities related products or services in Colombia. With the receipt of these materials, and unless the Client contacts BlackRock with additional requests for information, the Client agrees to have been provided the information for due advisory required by the marketing and promotion regulatory regime applicable in Colombia.

Q4 2024 Investment Directions

IN MEXICO, FOR INSTITUTIONAL AND QUALIFIED INVESTORS USE ONLY. INVESTING INVOLVES RISK, INCLUDING POSSIBLE LOSS OF PRINCIPAL. THIS MATERIAL IS PROVIDED FOR EDUCATIONAL AND INFORMATIONAL PURPOSES ONLY AND DOES NOT CONSTITUTE AN OFFER OR SOLICITATION TO SELL OR A SOLICITATION OF AN OFFER TO BUY ANY SHARES OF ANY FUND OR SECURITY. This information does not

consider the investment objectives, risk tolerance or the financial circumstances of any specific investor. This information does not replace the obligation of financial advisor to apply his/her best judgment in making investment decisions or investment recommendations. It is your responsibility to inform yourself of, and to observe, all applicable laws and regulations of Mexico. If any funds, securities or investment strategies are mentioned or inferred in this material, such funds, securities or strategies have not been registered with the Mexican National Banking and Securities Commission (Comisión Nacional Bancaria y de Valores, the "CNBV") and thus, may not be publicly offered in Mexico. The CNBV has not confirmed the accuracy of any information contained herein. The provision of investment management and investment advisory services ("Investment Services") is a regulated activity in Mexico, subject to strict rules, and performed under the supervision of the CNBV. These materials are shared for information purposes only, do not constitute investment advice, and are being shared in the understanding that the addressee is an Institutional or Qualified investor as defined under Mexican Securities (Ley del Mercado de Valores). Each potential investor shall make its own investment decision based on their own analysis of the available information. Please note that by receiving these materials, it shall be construed as a representation by the receiver that it is an Institutional or Qualified investor as defined under Mexican law. BlackRock México Operadora, S.A. de C.V.,

Sociedad Operadora de Fondos de Inversión ("BlackRock México Operadora") is a Mexican subsidiary of BlackRock, Inc., authorized by the CNBV as a Mutual Fund Manager (Operadora de Fondos), and as such, authorized to manage Mexican mutual funds, ETFs and provide Investment Advisory Services. For more information on the Investment Services offered by BlackRock Mexico, please review our Investment Services Guide available in www.blackrock.com/mx. This material represents an assessment at a specific time and its information should not be relied upon by the you as research or investment advice regarding the funds, any security or investment strategy in particular. Reliance upon information in this material is at your sole discretion. BlackRock México is not authorized to receive deposits, carry out intermediation activities, or act as a broker dealer, or bank in Mexico. For more information on BlackRock México, please visit: www.blackRock.com/mx. BlackRock receives revenue in the form of advisory fees for our advisory services and management fees for our mutual funds, exchange traded funds and collective investment trusts. Any modification, change, distribution or inadequate use of information of this document is not responsibility of BlackRock or any of its affiliates. Pursuant to the Mexican Data Privacy Law (Ley Federal

de Protección de Datos Personales en Posesión de Particular es), to register your personal data you must confirm that you have read and understood the Privacy Notice of BlackRock México Operadora. For the full disclosure, please visit <u>www.blackRock.com/mx</u> and accept that your personal information will be managed according with the terms and conditions set forth therein **In Peru**, this private offer does not constitute a public offer, and is not registered with the Securities Market Public Registry of the Peruvian Securities Market Commission, for use only with institutional investors as such term is defined by the Superintendencia de Banca, Seguros y AFP.

In Uruguay, the securities are not and will not be registered with the Central Bank of Uruguay. The Securities are not and will not be offered publicly in or from Uruguay and are not and will not be traded on any Uruguayan stock exchange. This offer has not been and will not be announced to the public and offering materials will not be made available to the general public except in circumstances which do not constitute a public offering of securities in Uruguay, in compliance with the requirements of the Uruguayan Securities Market Law (Law N° 18.627 and Decree 322/011).

For investors in Central America, these securities have not been registered before the Securities Superintendence of the Republic of Panama, nor did the offer, sale or their trading procedures. The registration exemption has made according to numeral 3 of Article 129 of the Consolidated Text containing of the Decree-Law No. 1 of July 8, 1999 (institutional investors). Consequently, the tax treatment set forth in Articles 334 to 336 of the Unified Text containing Decree-Law No. 1 of July 8, 1999, does not apply to them. These securities are not under the supervision of the Securities Superintendence of the Republic of Panama. The information contained herein does not describe any product that is supervised or regulated by the National Banking and Insurance Commission (CNBS) in Honduras. Therefore any investment described herein is done at the investor's own risk. In Costa Rica, any securities or services mentioned herein constitute an individual and private offer made through reverse solicitation upon reliance on an exemption from registration before the General Superintendence of Securities ("SUGEVAL"), pursuant to articles 7 and 8 of the Regulations on the Public Offering of Securities ("Reglamento sobre Oferta Pública de Valores"). This information is confidential, and is not to be reproduced or distributed to third parties as this is NOT a public offering of securities in Costa Rica.

The product being offered is not intended for the Costa Rican public or market and neither is registered or will be registered before the SUGEVAL, nor can be traded in the secondary market. If any recipient of this documentation receives this document in El Salvador, such recipient acknowledges that the same has been delivered upon their request and instructions, and on a private placement basis. In Guatemala, this communication and any accompanying information (the "Materials") are intended solely for informational purposes and do not constitute (and should not be interpreted to constitute) the offering, selling, or conducting of business with respect to such securities, products or services in the jurisdiction of the addressee (this "Jurisdiction"), or the conducting of any brokerage, banking or other similarly regulated activities ("Financial Activities") in the Jurisdiction. Neither BlackRock, nor the securities, products and services described herein. are registered (or intended to be registered) in the Jurisdiction. Furthermore, neither BlackRock, nor the securities, products, services or activities described herein, are regulated or supervised by any governmental or similar authority in the Jurisdiction. The Materials are private, confidential and are sent by BlackRock only for the exclusive use of the addressee. The Materials must not be publicly distributed and any use of the Materials by anyone other than the addressee is not authorized. The addressee is required to comply with all applicable laws in the Jurisdiction, including, without limitation, tax laws and exchange control regulations, if any.

Q4 2024 Investment Directions

For investors in the Caribbean, any funds mentioned or inferred in this material have not been registered under the provisions of the Investment Funds Act of 2003 of the Bahamas, nor have they been registered with the securities regulators of Dominica, the Cayman Islands, the British Virgin Islands, Grenada, Trinidad & Tobago or any jurisdiction in the Organisation of Eastern Caribbean States, and thus, may not be publicly offered in any such jurisdiction. Engaging in marketing, offering or selling any fund from within the Cayman Islands to persons or entities in the Cayman Islands may be deemed carrying on business in the Cayman Islands. As a non-Cayman Islands person, BlackRock may not carry on or engage in any trade or business unless it properly registers and obtains a license for such activities in accordance with the applicable Cayman Islands law. In the Dominican Republic, any securities mentioned or inferred in this material may only be offered in a private character according to the laws of the Dominican Republic, falling beyond the scope of articles 1 numeral (31), 46 et al of Law 249-17 dated 19 December 2017, as amended and its Regulations. Since no governmental authorizations are required in such offering. any "securities" mentioned or inferred in this material have not been and will not be registered with the Stock Market Superintendency of the Dominican Republic (Superintendencia de Mercado de Valores de la República Dominicana), and these "securities" may only be circulated, offered and sold in the Dominican Republic in a private manner based on the criteria established under Dominican laws and regulations.

For Offshore Wealth Investors, for institutional investors and financial intermediaries only (not for public

distribution). The information contained herein is for informational purposes only and is not intended to be relied upon as a forecast, research or investment advice, and is not a recommendation, offer or solicitation to buy or sell any securities or to adopt any investment strategy. An assessment should be made as to whether the information is appropriate for you having regard to your objectives, financial situation, and needs.

This information does not consider the investment objectives, risk tolerance, or the financial circumstances of any specific investor. This information does not replace the obligation of financial advisor to apply his/her best judgment in making investment decisions or investment recommendations.

This material is restricted to distribution to non-U.S. Persons outside the United States within the meaning of Regulation S under the U.S. Securities Act of 1933, as amended (the "Securities Act"). Any securities described herein may not be registered under the Securities Act or with any securities regulatory authority of any state or other jurisdiction and may not be offered, sold, pledged or otherwise transferred except to persons outside the U.S. in accordance with Regulation S under the Securities Act pursuant to the terms of such securities. In particular, any UCITS funds mentioned herein are not available to investors in the U.S. and this material cannot be construed as an offer of any UCITS fund to any investor in the U.S. Any research in this document has been procured and may have been acted on by BlackRock for its own purpose. The results of such research are being made available only incidentally. The views expressed do not constitute investment or any other advice and are subject to change. They do not necessarily reflect the views of any company in the BlackRock Group or any part thereof and no assurances are made as to their accuracy.

This document is for information purposes only and does not constitute an offer or invitation to anyone to invest in any BlackRock funds and has not been prepared in connection with any such offer.

© 2024 BlackRock, Inc. All Rights reserved. BLACKROCK, BLACKROCK SOLUTIONS and iSHARES are trademarks of BlackRock, Inc. or its affiliates. All other trademarks are those of their respective owners.

Q4 2024 Investment Directions