

# BlackRock.

# October 2024

Unless otherwise stated, Performance, Portfolio Breakdowns and Net Assets information as at: 31-Oct-2024. All other data as at 14-Nov-2024.

This document is marketing material. For Investors in Switzerland. Investors should read the KIID/PRIIPs document and prospectus prior to investing, and should refer to the prospectus for the funds full list of risks.

## **FUND OVERVIEW**

- The Fund aims to provide a return on your investment, with a cautious level of risk, through a combination of capital growth and income on the Fund's assets in a manner consistent with the principles of environmental, social and governance "ESG" focused investing.
- The Fund invests globally at least 80% of its total assets in units of funds qualifying as Article 8 or 9 of the SFDR Regulation which pursue a positive ESG objective or outcome, and do not adopt ESG exclusionary screens solely as their ESG policy, or, in the case of government bond exposures, track benchmark indices incorporating ESG requirements or comprised of bonds issued by governments that have an ESG sovereign rating of at least BB (see prospectus for further details)
- Whilst the Fund's exposures may vary over time, it is intended that its direct and indirect exposure to equities will be targeted at 20% of NAV, and its direct and indirect exposure to fixed income (FI) securities will be targeted at 80% of NAV.


## **RISK INDICATOR**

## **Lower Risk**

## Higher Risk

Potentially Lower Rewards

Potentially Higher Rewards



**CAPITAL AT RISK:** The value of investments and the income from them can fall as well as rise and are not guaranteed. Investors may not get back the amount originally invested.

#### **KEY RISKS:**

- Credit risk, changes to interest rates and/or issuer defaults will have a significant impact on the performance of fixed income securities. Potential or actual credit rating downgrades may increase the level of risk.
- The value of equities and equity-related securities can be affected by daily stock market movements, political factors, economic news, company earnings and significant corporate events.
- The Fund may seek to exclude Funds which are not subject to ESG-related requirements. Such ESG screening may reduce the potential investment universe and this may adversely affect the value of the Fund's investments compared to a fund without such screening.
- Counterparty Risk: The insolvency of any institutions providing services such as safekeeping of assets or acting as counterparty to derivatives or other instruments, may expose the Fund to financial loss.
- Credit Risk: The issuer of a financial asset held within the Fund may not pay income or repay capital to the Fund when due.
- Liquidity Risk: Lower liquidity means there are insufficient buyers or sellers to allow the Fund to sell or buy investments readily.

## **KEY FACTS**

Constraint" : USD UCITS Conservative benchmark without FX hedging Asset Class : Multi Asset Fund Launch Date : 15-Dec-2021 Share Class Launch Date : 15-Mar-2022 Fund Base Currency : USD Share Class Currency : AUD Use of Income : Distributing Net Assets of Fund (M) : 24.21 USD Morningstar Category : -SFDR Classification : Article 8

Domicile : Luxembourg ISIN : LU2368538026

Management Company : BlackRock (Luxembourg) S.A.

#### FEES AND CHARGES

Annual Management Fee : 0.84% Ongoing Charge : 0.70%

Performance Fee : 0.00%

#### **DEALING INFORMATION**

Dealing Frequency : Daily, forward pricing basis

Minimum Initial Investment : 5,000 AUD \*

Settlement : Trade Date + 3 days

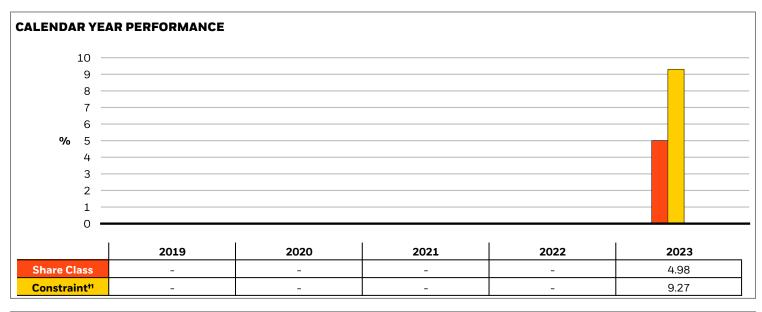
\* or currency equivalent

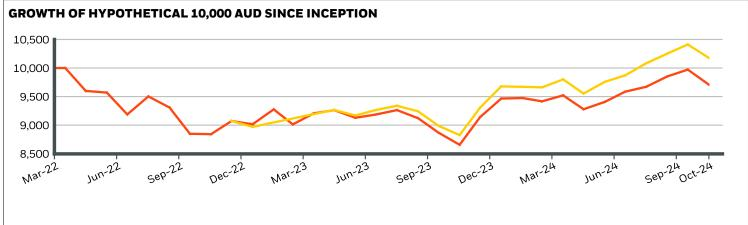
### **PORTFOLIO MANAGER(S)**

Christopher Downing Rafael Iborra Kaly Fong Steve Walker

# BGF ESG Flex Choice Cautious Fund Class A6 Hedged Australian Dollar

**BlackRock Global Funds** 





| CUMULATIVE & ANNUALISED PERFORMANCE |       |              |                     |      |            |    |    |                    |  |  |  |
|-------------------------------------|-------|--------------|---------------------|------|------------|----|----|--------------------|--|--|--|
|                                     |       | UMULATIVE (% | ANNUALISED (% p.a.) |      |            |    |    |                    |  |  |  |
|                                     | 1m    | 3m           | 6m                  | YTD  | <b>1</b> y | Зу | 5у | Since<br>Inception |  |  |  |
| Share Class                         | -2.65 | 0.38         | 4.63                | 2.58 | 12.16      | -  | -  | -0.29              |  |  |  |
| Constraint <sup>+1</sup>            | -2.27 | 0.93         | 6.53                | 5.15 | 15.30      | -  | -  | 2.46               |  |  |  |

The figures shown relate to past performance. Past performance is not a reliable indicator of current or future performance and should not be the sole factor of consideration when selecting a product or strategy. Share Class and Benchmark performance displayed in AUD, hedged share class benchmark performance is displayed in USD. Performance is shown on a Net Asset Value (NAV) basis, with gross income reinvested where applicable. The return of your investment may increase or decrease as a result of currency fluctuations if your investment is made in a currency other than that used in the past performance calculation. **Source:** BlackRock

Share Class BGF ESG Flex Choice Cautious FundClass A6 Hedged Australian Dollar

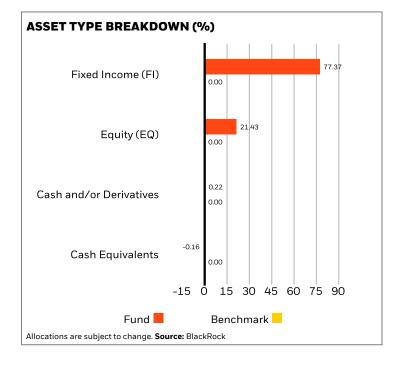
Constraint<sup>11</sup> USD UCITS Conservative benchmark without FX hedging

# BlackRock.

| TOP 10 HOLDINGS (%)                 |        |
|-------------------------------------|--------|
| ISHARES \$ CORP BOND ESG UCIT USD D | 15.67% |
| ISHARES USD TREASURY BOND 3- USD_D  | 15.11% |
| ISHS USD TSY BOND 7-10YR UCITS ETF  | 10.07% |
| ISH \$ TSY BND 20+YR UCITS USD DIST | 10.04% |
| ISHARES \$ TREASURY BOND 1-3YR UCIT | 8.04%  |
| ISHARES MSCI USA SRI UCITS E USD D  | 6.83%  |
| ISHARES JPM ESG \$ EM BOND USD D    | 6.54%  |
| ISHARES \$ HY CORP BOND ESG ETF     | 3.43%  |
| ISHARES MSCI EUROPE SRI UCIT USDA   | 2.88%  |
| ISHARES MSCI USA ESG ENHANCE USD D  | 2.51%  |
| Total of Portfolio                  | 81.12% |
| Holdings subject to change          |        |

## **PORTFOLIO CHARACTERISTICS**

Weighted Average Market Capitalization (M): 5,838 USD Modified Duration : 5.14 Price to Book Ratio : 0.00x Price to Earnings Ratio : 0.00x Number of Holdings : 21



#### **REGIONAL EXPOSURE (%)** 81.27 North America 0.00 36.34 North America FI 0.00 30.96 Europe FI 0.00 0.00 8.86 Europe EQ 8.61 0.00 North America EQ 7.22 Asia Pacific 0.00 6.76 0.00 Europe 2.57 Latin America 0.00 1.65 Japanese EQ 0.00 1.34 0.00 World 0.72 Africa 0.00 0.12 Other 0.00 -0.16 Cash 0.00 75 -15 30 45 90 0 15 60 Fund 📕 Benchmark Allocations are subject to change. Source: BlackRock

## **CREDIT RATINGS (%)**

Exposure breakdowns data is unavailable at this time.

BIACKROCK GIUDAI FUIIUS

## SUSTAINABILITY CHARACTERISTICS

Sustainability Characteristics can help investors integrate non-financial, sustainability considerations into their investment process. These metrics enable investors to evaluate funds based on their environmental, social, and governance (ESG) risks and opportunities. This analysis can provide insight into the effective management and long-term financial prospects of a fund.

The metrics below have been provided for transparency and informational purposes only. The existence of an ESG rating is not indicative of how or whether ESG factors will be integrated into a fund. The metrics are based on MSCI ESG Fund Ratings and, unless otherwise stated in fund documentation and included within a fund's investment objective, do not change a fund's investment objective or constrain the fund's investable universe, and there is no indication that an ESG or Impact focused investment strategy or exclusionary screens will be adopted by a fund. For more information regarding a fund's investment strategy, please see the fund's prospectus.

| MSCI ESG % Coverage                                  | 98.94% | MSCI ESG Fund Rating (AAA-CCC)                                  | А                               |
|--|--------|---|---------------------------------|
| MSCI ESG Quality Score - Peer Percentile             | 49.69% | MSCI ESG Quality Score (0-10)                                   | 6.39                            |
| Funds in Peer Group                                  | 159    | Fund Lipper Global Classification                               | Mixed Asset USD<br>Conservative |
| MSCI Weighted Average Carbon Intensity<br>% Coverage | 49.07% | MSCI Weighted Average Carbon Intensity<br>(Tons CO2E/\$M SALES) | 88.90                           |

All data is from MSCI ESG Fund Ratings as of **21-Sep-2024**, based on holdings as of **31-May-2024**. As such, the fund's sustainable characteristics may differ from MSCI ESG Fund Ratings from time to time.

To be included in MSCI ESG Fund Ratings, 65% (or 50% for bond funds and money market funds) of the fund's gross weight must come from securities with ESG coverage by MSCI ESG Research (certain cash positions and other asset types deemed not relevant for ESG analysis by MSCI are removed prior to calculating a fund's gross weight; the absolute values of short positions are included but treated as uncovered), the fund's holdings date must be less than one year old, and the fund must have at least ten securities.

## **IMPORTANT INFORMATION:**

Certain information contained herein (the "Information") has been provided by MSCI ESG Research LLC, a RIA under the Investment Advisers Act of 1940, and may include data from its affiliates (including MSCI Inc. and its subsidiaries ("MSCI")), or third party suppliers (each an "Information Provider"), and it may not be reproduced or redisseminated in whole or in part without prior written permission. The Information has not been submitted to, nor received approval from, the US SEC or any other regulatory body. The Information may not be used to create any derivative works, or in connection with, nor does it constitute, an offer to buy or sell, or a promotion or recommendation of, any security, financial instrument or product or trading strategy, nor should it be taken as an indication or guarantee of any future performance, analysis, forecast or prediction. Some funds may be based on or linked to MSCI indexes, and MSCI may be compensated based on the fund's assets under management or other measures. MSCI has established an information barrier between equity index research and certain Information. None of the Information in and of itself can be used to determine which securities to buy or sell or when to buy or sell them. The Information is provided "as is" and the user of the Information assumes the entire risk of any use it may make or permit to be made of the Information. Neither MSCI ESG Research nor any Information Party makes any representations or express or implied warranties (which are expressly disclaimed), nor shall they incur liability for any errors or omissions in the Information, or for any damages related thereto. The foregoing shall not exclude or limit any liability that may not by applicable law be excluded or limited.

### GLOSSARY

SFDR Classification: Article 8: Products that promote environmental or social characteristics and promote good governance practices. Article 9: Products that have sustainable investments as an objective and follow good governance practices. **Other:** Products that do not meet the criteria to be classified as Article 8 or 9.

**Funds in Peer Group:** The number of funds from the relevant Lipper Global Classification peer group that are also in ESG coverage.

**Fund Lipper Global Classification:** The fund peer group as defined by the Lipper Global Classification.

**MSCI ESG Quality Score (0-10):** The MSCI ESG Quality Score (0 - 10) for funds is calculated using the weighted average of the ESG scores of fund holdings. The Score also considers ESG Rating trend of holdings and the fund exposure to holdings in the laggard category. MSCI rates underlying holdings according to their exposure to industry specific ESG risks and their ability to manage those risks relative to peers.

MSCI Weighted Average Carbon Intensity (Tons CO2E/\$M SALES): Measures a fund's exposure to carbon intensive companies. This figure represents the estimated greenhouse gas emissions per \$1 million in sales across the fund's holdings. This allows for comparisons between funds of different sizes.

**Modified Duration:** A measure of price sensitivity of a bond to changes in interest rates. The Modified Duration of the fund is calculated as the average of the underlying bonds' modified duration values, adjusted to take account of their relative weight (size) within the fund.

**Price to Earnings:** A valuation ratio of a company's current share price compared to its per-share earnings in the current forecast year, calculated as current share price divided by current earnings per share.

**MSCI ESG % Coverage:** Percentage of the fund's holdings for which the MSCI ESG ratings data is available. The MSCI ESG Fund Rating, MSCI ESG Quality Score, and MSCI ESG Quality Score - Peer Percentile metrics are displayed for funds with at least 65% coverage.

**Average Market Cap:** The average market capitalization of a fund's equity portfolio gives you a measure of the size of the companies in which the fund invests. Market capitalization is calculated by multiplying the number of a company's shares outstanding by its price per share.

**MSCI ESG Fund Rating (AAA-CCC):** The MSCI ESG Rating is calculated as a direct mapping of ESG Quality Scores to letter rating categories (e.g. AAA = 8.6-10). The ESG Ratings range from leader (AAA, AA), average (A, BBB, BB) to laggard (B, CCC).

**MSCI ESG Quality Score - Peer Percentile:** The fund's ESG Percentile compared to its Lipper peer group.

**MSCI Weighted Average Carbon Intensity % Coverage:** Percentage of the fund's holdings for which MSCI Carbon Intensity data is available. The MSCI Weighted Average Carbon Intensity metric is displayed for funds with any coverage. Funds with low coverage may not fully represent the fund's carbon characteristics given the lack of coverage.

**Price to Book Ratio:** represents the ratio of the current closing price of the share to the latest quarter's book value per share.

#### IMPORTANT INFORMATION:

In the UK and Non-European Economic Area (EEA) countries: this is issued by BlackRock Investment Management (UK) Limited, authorised and regulated by the Financial Conduct Authority. Registered office: 12 Throgmorton Avenue, London, EC2N 2DL. Tel: + 44 (0)20 7743 3000. Registered in England and Wales No. 02020394. For your protection telephone calls are usually recorded. Please refer to the Financial Conduct Authority website for a list of authorised activities conducted by BlackRock.

**BGF Funds:** BlackRock Global Funds (BGF) is an open-ended investment company established and domiciled in Luxembourg which is available for sale in certain jurisdictions only. BGF is not available for sale in the U.S. or to U.S. persons. Product information concerning BGF should not be published in the U.S. BlackRock Investment Management (UK) Limited is the Principal Distributor of BGF and may terminate marketing at any time. In the UK subscriptions in BGF are valid only if made on the basis of the current Prospectus, the most recent financial reports and the Key Investor Information Document, and in EEA and Switzerland subscriptions in BGF are valid only if made on the basis of the current Prospectus, the most recent financial reports and the Packaged Retail and Insurance-based Investment Products Key Information Document (PRIIPs KID), which are available in the jurisdictions and local language where they are registered, these can be found at www.blackrock.com on the relevant product pages. Prospectuses, Key Investor Information Documents, PRIIPs KID and application forms may not be available to investors in certain jurisdictions where the Fund in question has not been authorised. Investors should understand all characteristics of the funds objective before investing, if applicable this includes sustainable disclosures and sustainable related characteristics of the fund as found in the prospectus, which can be found www.blackrock.com on the relevant product pages for where the fund is registered for sale.For information on investor rights and how to raise complaints please go to https://www.blackrock.com/corporate/compliance/investor-right available in in local language in registered jurisdictions.

The BlackRock Global Funds (BGF) Fund is domiciled in Luxembourg. BlackRock Asset Management Schweiz AG, Bahnhofstrasse 39, CH-8001 Zurich, is the Swiss Representative and State Street Bank International GmbH, Munich, Zurich Branch, Beethovenstrasse 19, CH-8002 Zurich, the Swiss Paying Agent. The Prospectus, Packaged Retail and Insurance-based Investment Products Key Information Document (PRIIPs KID) or equivalent, the Articles of Incorporation, the latest and any previous annual and semi-annual reports are available free of charge from the Swiss Representative. Investors should read the fund specific risks in the PRIIPs KID and the Prospectus.

Any research in this document has been procured and may have been acted on by BlackRock for its own purpose. The results of such research are being made available only incidentally. The views expressed do not constitute investment or any other advice and are subject to change. They do not necessarily reflect the views of any company in the BlackRock Group or any part thereof and no assurances are made as to their accuracy.

This document is for information purposes only and does not constitute an offer or invitation to anyone to invest in any BlackRock funds and has not been prepared in connection with any such offer.

© 2024 BlackRock, Inc. All Rights reserved. BLACKROCK, BLACKROCK SOLUTIONS and iSHARES are trademarks of BlackRock, Inc. or its affiliates. All other trademarks are those of their respective owners.