BlackRock®

Navigating the new market regime with managed accounts

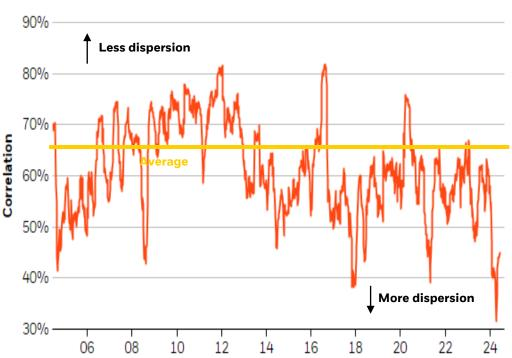
July 2024

BlackRock Multi-Asset Strategies & Solutions

We are in a structurally different world now

Heightened macro uncertainty across growth, inflation and policy is driving increased dispersion in markets

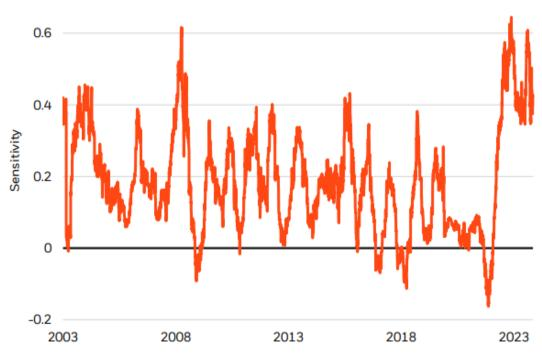
Correlation of world equity markets



Source: LSEG Datastream and MSCI, chart by BlackRock Investment Institute. Jun 12, 2024

Notes: The line shows the average correlation of the 60-day performance of the MSCI World Index with that of the indexes of all individual countries in the MSCI World Index. A decrease in correlation means there is more dispersion of returns between the equity markets of different countries within the MSCI World. RO-191915

Sensitivity of US 10Y yield to economic surprises

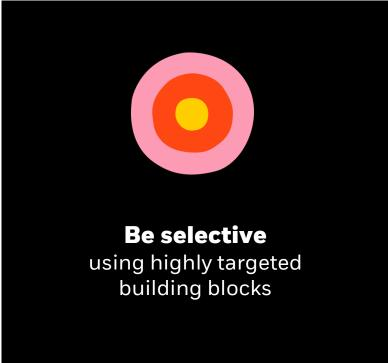


Source: BlackRock Investment Institute, with data from LSEG Datastream, March 2024. Notes: The chart shows how sensitive the U.S. 10-year Treasury yield is to economic surprises. This is calculated by using regression analysis to estimate the relationship between U.S. 10-year Treasury yields and the Citi Economics Surprise Index over a rolling six-month window. The sensitivity is measured by how closely movements of the U.S. 10-year Treasury yield align with fluctuations in the Citi Economics Surprise Index, relative to how much the Surprise index itself varies. This analysis is only an estimate of the relationship between the 10-year Treasury yield and economic surprises. Past performance is no guarantee of future results.

The new regime calls for an evolution of investment strategies

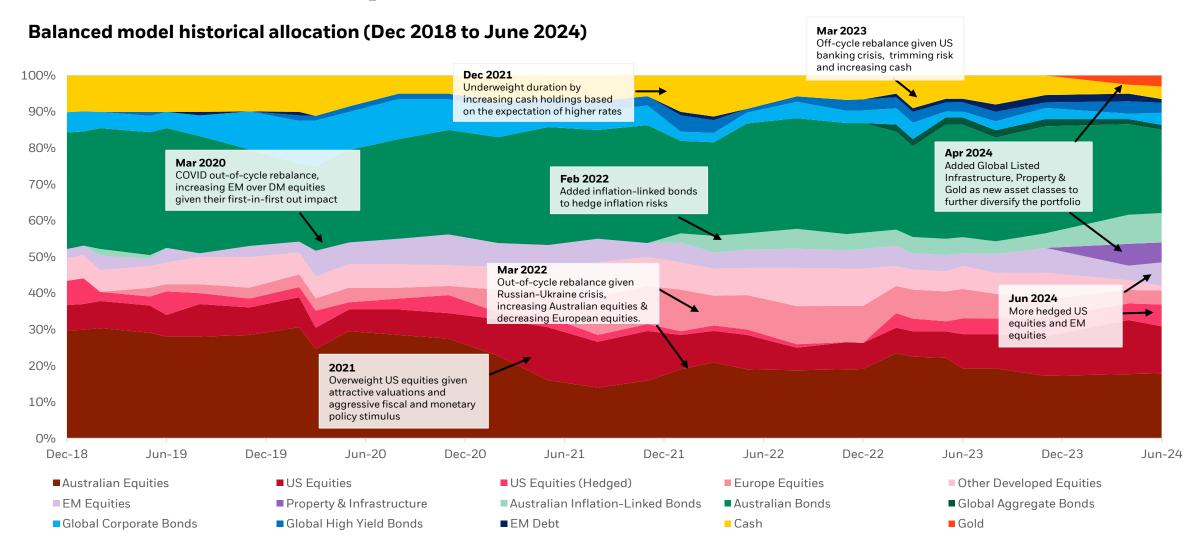
Guiding principles for more consistent client outcomes





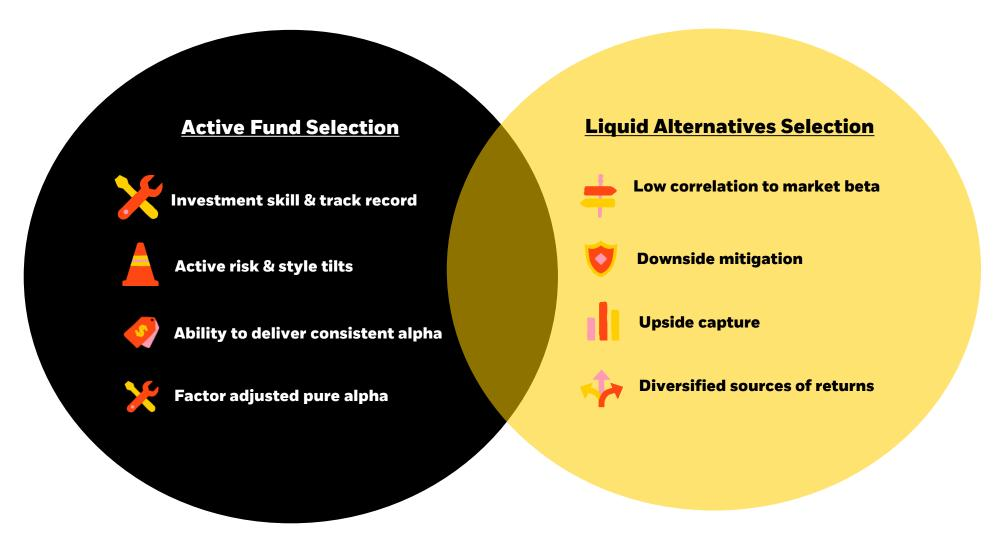


Be nimble and adapt to different market environments



Source: BlackRock, As of latest rebalance on 14 June 2024.

Higher dispersion makes it ripe for active management



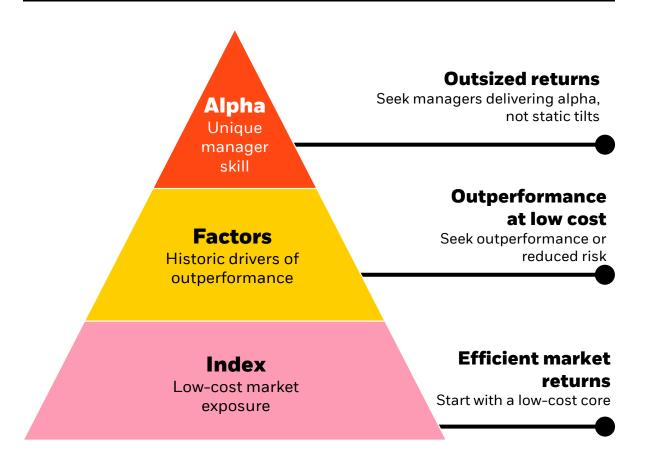
Source: BlackRock. As of July 2024.

Be targeted and think beyond broad asset classes

Express granular views within asset classes

Multiple Strategies Inflation-link® Country Alts **Fixed** Income Corporate **Equity** Sectors

Be intentional with exposures



For illustrative purposes only. Subject to change. Source: BlackRock, May 2024.

Consider alternatives for further diversification

Alternative asset classes

Asset classes other than the traditional stocks, bonds, or cash, often illiquid.

Real Estate Private Equity

Commodities Private Credit

Infrastructure Crypto Assets

Alternative strategies

Investment strategies that go beyond traditional methods. Many strategies aim to provide low correlation to directional market moves, targeted protection during selloffs, or unique sources of alpha, often highly liquid.

Equity Long / Short	Credit Long/short
Event driven	Multi-strategy
Market neutral	Global macro
Relative value/arbitrage	Fund of funds

Source: BlackRock, as of July 2024. For illustrative purposes only. Subject to change. This is not a recommendation to invest in any particular financial product.

Diagnose, deploy and control risk

Aladdin

by BlackRock

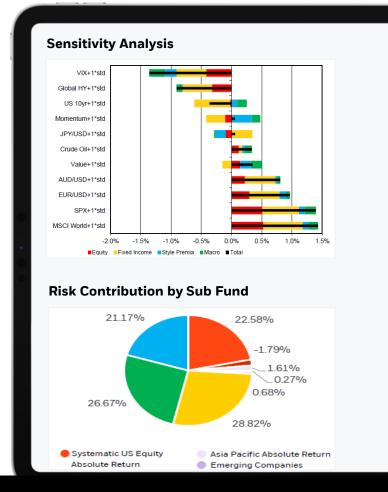
Portfolio construction

Understand today's risk

Risk factor optimisation

Monitor portfolios

Model 'What-If' scenarios Avoid unintended risks

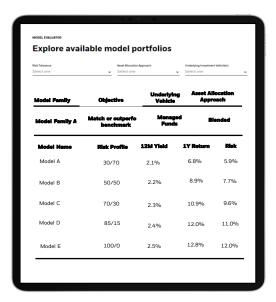


Source: BlackRock, February 2024. Screenshot is for illustrative purposes only. While proprietary technology platforms may help manage risk, risk cannot be eliminated.

Supporting you and your clients with the Model Evaluator Tool (MVaL)

Compare

Models by client objectives




Stay Informed

At every rebalance




Gain transparency

On metrics and resources across portfolios



White-Label

Your logo in client reports



For illustrative purposes only.



IMPORTANT INFORMATION

PERFORMANCE DATA

Performance figures represent past performance and are not indicative of future performance. Current performance may be higher or lower than that shown. Net performance figures are calculated after fund management fees and expenses, and assume reinvestment of distributions. Unless otherwise stated, performance for periods greater than one year is annualised and performance calculated to the last business day of the month. The model performance shown is hypothetical and for illustrative purposes only. The performance does not represent the performance of an actual account or investment product and is not the result of any actual trading. Performance does not include brokerage and commissions that may be incurred in the trading of financial products within the model portfolio and actual investment outcomes may vary. The performance figures represent past performance of the model portfolios.

IMPORTANT INFORMATION

Issued by BlackRock Investment Management (Australia) Limited ABN 13 006 165 975, AFSL 230 523 (BIMAL) for the exclusive use of the recipient, which warrants by receipt of this material that it is a wholesale client as defined under the Australian Corporations Act 2001 (Cth). This material provides general advice only and does not take into account your individual objectives, financial situation, needs or circumstances. Before making any investment decision, you should assess whether the material is appropriate for you and obtain financial advice tailored to you having regard to your individual objectives, financial situation, needs and circumstances. Refer to BIMAL's Financial Services Guide on its website for more information. This material is not a financial product recommendation or an offer or solicitation with respect to the purchase or sale of any financial product in any jurisdiction. Information provided is for illustrative and informational purposes and is subject to change. It has not been approved by any regulator. This material is not intended for distribution to, or use by, any person or entity in any jurisdiction or country where such distribution or use would be contrary to local law or regulation. BIMAL is a part of the global BlackRock Group which comprises of financial product issuers and investment managers around the world. BIMAL is the issuer of financial products and accompanied by a product disclosure statement (PDS) issued by BIMAL. These materials was to product such a product disclosure statement (PDS) issued by the third party platform providers which are responsible entities and product issuers of model portfolios. BlackRock model portfolios included in these materials are provided for illustrative and educational purposes only. They do not constitute research, and they are not personal advice from BIMAL to any client of a registered financial adviser. They are intended for use only by a registered financial adviser sown client of a registered financial advisers are responsible for

BIMAL is the responsible entity and issuer of units in the Australian domiciled managed investment schemes referred to in this material, including the Australian domiciled iShares ETFs. Any potential investor should consider the latest product disclosure statement (**PDS**) before deciding whether to acquire, or continue to hold, an investment in any BlackRock fund. BlackRock has also issued a target market determination (**TMD**) that describes the class of consumers that comprises the target market for each BlackRock fund and matters relevant to their distribution and review. The PDS and the TMD can be obtained by contacting the BIMAL Client Services Centre on 1300 366 100. In some instances the PDS and the TMD are also available on the BIMAL website at www.blackrock.com/au. An iShares ETF is not sponsored, endorsed, issued, sold or promoted by the provider of the index which a particular iShares ETF seeks to track. No index provider makes any representation regarding the advisability of investing in the iShares ETFs. Further information on the index providers can be found in the BIMAL website terms and conditions at www.blackrock.com/au. BIMAL, its officers, employees and agents believe that the information in this material and the sources on which it is based (which may be sourced from third parties) are correct as at the date of publication. While every care has been taken in the preparation of this material, no warranty of accuracy or reliability is given and no responsibility for the information is accepted by BIMAL, its officers, employees or agents. Except where contrary to law, BIMAL excludes all liability for this information. Any investment is subject to investment risk, including delays on the payment of withdrawal proceeds and the loss of income or the principal invested. While any forecasts, estimates and opinions in this material or the performance of any product or rate of return referred to in this material is ma

©2024 BlackRock, Inc. or its affiliates. All Rights reserved. BLACKROCK, BLACKROCK SOLUTIONS, ALADDIN, iSHARES and the stylised i logo are registered and unregistered trademarks of BlackRock, Inc. or its affiliates. All other trademarks are those of their respective owners.