ACTIVE

BGF Fixed Income Global Opportunities Fund Class A2 Hedged Euro BlackRock Global Funds

BlackRock.

December 2024

Performance, Portfolio Breakdowns and Net Assets information as at: 31-Dec-2024. All other data as at 13-Jan-2025. This document is marketing material. Investors should read the KIID/PRIIPs document and prospectus prior to investing, and should refer to the

prospectus for the funds full list of risks. For professional clients and qualified investors only.

FUND OVERVIEW

- The Fund aims to maximise the return on your investment through a combination of capital growth and income on the Fund's assets.
- The Fund invests globally at least 70% of its total assets in fixed income securities. These include bonds and money market instruments (i.e. debt securities with short term maturities).
- The fixed income securities are denominated in various currencies and may be issued by governments, government agencies, companies and supranationals (e.g. the International Bank for Reconstruction and Development).

RISK INDICATOR

Lower Risk

Potentially Lower Rewards



CAPITAL AT RISK: The value of investments and the income from them can fall as well as rise and are not guaranteed. Investors may not get back the amount originally invested.

KEY RISKS:

- Non-investment grade fixed income securities are more sensitive to changes in interest rates and present greater 'Credit Risk' than higher rated fixed income securities.
- Asset backed securities and mortgage backed securities are subject to the same risks described for fixed income securities. These instruments may be subject to 'Liquidity Risk', have high levels of borrowing and may not fully reflect the value of underlying assets.
- Derivatives may be highly sensitive to changes in the value of the asset on which they are based and can increase the size of losses and gains, resulting in greater fluctuations in the value of the Fund. The impact to the Fund can be greater where derivatives are used in an extensive or complex way.
- Counterparty Risk: The insolvency of any institutions providing services such as safekeeping of assets or acting as counterparty to derivatives or other instruments, may expose the Fund to financial loss.
- Credit Risk: The issuer of a financial asset held within the Fund may not pay income or repay capital to the Fund when due.
- Liquidity Risk: Lower liquidity means there are insufficient buyers or sellers to allow the Fund to sell or buy investments readily.

RATINGS"



KEY FACTS

Higher Risk

Potentially Higher Rewards

Asset Class : Fixed Income Fund Launch Date: 31-Jan-2007 Share Class Launch Date: 01-Feb-2007 Fund Base Currency : USD Share Class Currency : EUR Use of Income : Accumulating Net Assets of Fund (M): 6,702.88 USD Morningstar Category : Global Flexible Bond -EUR Hedged SFDR Classification : Other Domicile : Luxembourg ISIN: LU0278453476 Management Company : BlackRock (Luxembourg) S.A. Analyst-Driven %ⁱ: 100.00% Data Coverage %ⁱ: 100.00%

FEES AND CHARGES

Annual Management Fee: 1.00%

Ongoing Charge: 1.20%

Performance Fee: 0.00%

DEALING INFORMATION

Dealing Frequency : Daily, forward pricing basis **Settlement :** Trade Date + 3 days

PORTFOLIO CHARACTERISTICS

Effective Duration : 3.42 yrs Average Weighted Maturity : 6.60 yrs Yield To Maturity : 5.73% Standard Deviation (3y) : 4.44 3y Beta : -Number of Holdings : 3,560

PORTFOLIO MANAGER(S)

Rick Rieder Russell Brownback Aidan Doyle

BGF Fixed Income Global Opportunities Fund Class A2 Hedged Euro

BlackRock

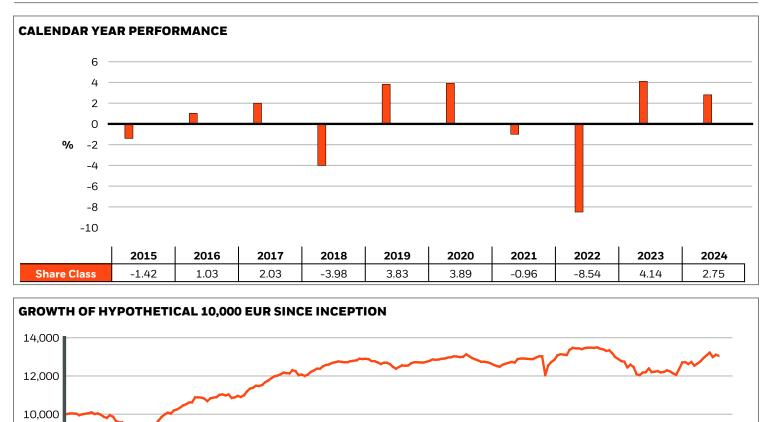
BlackRock Global Funds

8,000

Feb-07

Feb-09

Feb-11



| CUMULATIVE & ANNUALISED PERFORMANCE | | | | | | | | |
|-------------------------------------|----------------|-------|------|------|------------|---------------------|------|--------------------|
| | CUMULATIVE (%) | | | | | ANNUALISED (% p.a.) | | |
| | 1m | 3m | 6m | YTD | 1 y | Зу | 5у | Since Inception |
| Share Class | -0.39 | -1.27 | 2.23 | 2.75 | 2.75 | -0.72 | 0.14 | 1.50 |

Feb-17

Feb-19

Feb-21

Feb-23

Dec-24

Feb-15

Feb-13

The figures shown relate to past performance. Past performance is not a reliable indicator of current or future performance and should not be the sole factor of consideration when selecting a product or strategy. Share Class and Benchmark performance displayed in EUR, hedged share class benchmark performance is displayed in USD. Performance is shown on a Net Asset Value (NAV) basis, with gross income reinvested where applicable. The return of your investment may increase or decrease as a result of currency fluctuations if your investment is made in a currency other than that used in the past performance calculation. Source: BlackRock

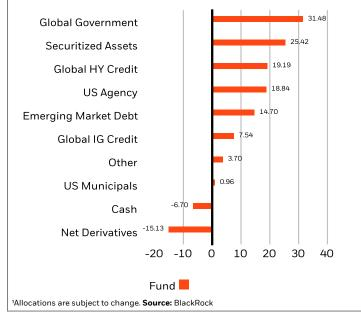
Share Class BGF Fixed Income Global Opportunities FundClass A2 Hedged Euro

BGF Fixed Income Global Opportunities Fund Class A2 Hedged Euro BlackRock Global Funds

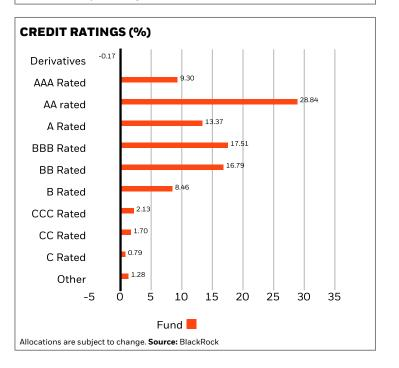
BlackRock.

| TOP HOLDINGS (% NAV) | | | | | | |
|-------------------------------------|--------|--|--|--|--|--|
| UMBS 30YR TBA(REG A) | 12.27% | | | | | |
| FNMA 30YR UMBS | 2.09% | | | | | |
| GNMA2 30YR TBA(REG C) | 0.98% | | | | | |
| SPAIN (KINGDOM OF) 2.7 01/31/2030 | 0.81% | | | | | |
| SPAIN (KINGDOM OF) 3.45 10/31/2034 | 0.56% | | | | | |
| IRELAND (GOVERNMENT) 2.6 10/18/2034 | 0.54% | | | | | |
| INDIA (REPUBLIC OF) 7.37 10/23/2028 | 0.44% | | | | | |
| TREASURY NOTE 5 09/30/2025 | 0.42% | | | | | |
| TREASURY NOTE 4.5 11/15/2025 | 0.42% | | | | | |
| TREASURY NOTE 3.25 06/30/2029 | 0.40% | | | | | |
| Total of Portfolio | 18.93% | | | | | |
| Holdings subject to change | | | | | | |

TOP SECTOR BREAKDOWN (%) - NOTIONAL EXPOSURES



MATURITY BREAKDOWN (%NAV) -0.17 Derivatives 0 - 1 Years 13.64 1 - 2 Years 10.75 2 - 3 Years 21.28 3 - 5 Years 19.94 5 - 7 Years 16.69 7 - 10 Years 3.08 10 - 15 Years 2.03 15 - 20 Years 6.04 20+ Years -6.70 Cash -10 -5 Ō 5 10 20 25 15 Fund Allocations are subject to change. Source: BlackRock



BGF Fixed Income Global Opportunities Fund Class A2 Hedged Euro BlackRock Global Funds

GLOSSARY

SFDR Classification: Article 8: Products that promote environmental or social characteristics and promote good governance practices. **Article 9:** Products that have sustainable investments as an objective and follow good governance practices. **Other:** Products that do not meet the criteria to be classified as Article 8 or 9.

Yield to Maturity: Yield to Maturity (YTM) is the discount rate that equates the present value of bond's cash flows with its market price (including accrued interest). The fund YTM is the weighted average of fund's individual bond holding YTMs based upon Net Asset Value ('NAV'). The measure does not include fees and expenses. For callable bonds, YTM is the Yield-to-Worst.

Data Coverage % is available input data for rating calculation at the Pillar level

Effective Duration: Effective duration is a measure of a fund's interestrate sensitivity. Put simply, the longer a fund's duration, the more sensitive the fund is to shifts in interest rates. So a fund with a duration of 10 years is twice as volatile as a fund with a five-year duration.

Analyst Driven % is the analyst input into the overall rating assignment, including direct analyst coverage and inheritance of an analyst-rated pillar

IMPORTANT INFORMATION:

**The Morningstar Medalist RatingTM is the summary expression of Morningstar's forward-looking analysis of investment strategies using a rating scale of Gold, Silver, Bronze, Neutral, and Negative. The ratings indicate which investments Morningstar believes are likely to outperform a relevant index or peer group average on a risk-adjusted basis over time. Analysts assign three pillar ratings (People, Parent and Process) based on their qualitative assessment, subject to the oversight of the Analyst Rating Committee, and monitor and reevaluate them at least every 14 months. For more detailed information about these ratings and methodology, please go to global.morningstar.com/managerdisclosures. The ratings are not statements of fact, nor credit or risk ratings. The rating (i) should not be used as the sole basis in evaluating an investment product, (ii) involves unknown risks which may cause expectations not to occur or to differ from what was expected, (iii) are not guaranteed to be based on complete or accurate assumptions, (iv) involve the risk that the return target will not be met due to unforeseen changes in management, technology, economic development, interest rate development, operating and/or material costs, competitive pressure, supervisory law, exchange and tax rates, and/or changes in political and social conditions, and (v) should not be considered an offer or solicitation to buy or sell the investment product.

This material is for distribution to Professional Clients (as defined by the Financial Conduct Authority or MiFID Rules) only and should not be relied upon by any other persons.

In the European Economic Area (EEA): this is issued by BlackRock (Netherlands) B.V., authorised and regulated by the Netherlands Authority for the Financial Markets. Registered office Amstelplein 1, 1096 HA, Amsterdam, Tel: 020 – 549 5200, Tel: 31-20-549-5200. Trade Register No. 17068311 For your protection telephone calls are usually recorded.

BGF Funds: This document is marketing material. BlackRock Global Funds (BGF) is an open-ended investment company established and domiciled in Luxembourg which is available for sale in certain jurisdictions only. BGF is not available for sale in the U.S. or to U.S. persons. Product information concerning BGF should not be published in the U.S. BlackRock Investment Management (UK) Limited is the Principal Distributor of BGF and may terminate marketing at any time. In the UK subscriptions in BGF are valid only if made on the basis of the current Prospectus, the most recent financial reports and the Key Investor Information Document, and in EEA and Switzerland subscriptions in BGF are valid only if made on the basis of the current Prospectus, the most recent financial reports and the Key Investor Information Document, and in EEA and Switzerland subscriptions in BGF are valid only if made on the basis of the current Prospectus, the most recent financial reports and the Packaged Retail and Insurance-based Investment Products Key Information Document (PRIIPs KID), which are available in the jurisdictions and local language where they are registered, these can be found at www.blackrock.com on the relevant product pages. Prospectuses, Key Investor Information Documents, PRIIPs KID and application forms may not be available to investors in certain jurisdictions where the Fund in question has not been authorised. Investors should understand all characteristics of the funds objective before investing. For information on investor rights and how to raise complaints please go to https:// www.blackrock.com/corporate/compliance/investor-right available in in local language in registered jurisdictions.

For investors in United Arab Emirates. The information contained in this document is intended strictly for non-natural Qualified Investors as defined in the UAE Securities and Commodities Authority's Board Decision No. 3/R.M of 2017 concerning Promoting and Introducing Regulations.

The information contained in this document, does not constitute and should not be construed as an offer of, invitation or proposal to make an offer for, recommendation to apply for or an opinion or guidance on a financial product, service and/or strategy. Whilst great care has been taken to ensure that the information contained in this document is accurate, no responsibility can be accepted for any errors, mistakes or omissions or for any action taken in reliance thereon. You may only reproduce, circulate and use this document (or any part of it) with the consent of BlackRock.

The information contained in this document is for information purposes only. It is not intended for and should not be distributed to, or relied upon by, members of the public. The information contained in this document, may contain statements that are not purely historical in nature but are "forward-looking statements". These include, amongst other things, projections, forecasts or estimates of income. These forward-looking statements are based upon certain assumptions, some of which are described in other relevant documents or materials. If you do not understand the contents of this document, you should consult an authorised financial adviser.

Any research in this document has been procured and may have been acted on by BlackRock for its own purpose. The results of such research are being made available only incidentally. The views expressed do not constitute investment or any other advice and are subject to change. They do not necessarily reflect the views of any company in the BlackRock Group or any part thereof and no assurances are made as to their accuracy.

This document is for information purposes only and does not constitute an offer or invitation to anyone to invest in any BlackRock funds and has not been prepared in connection with any such offer.

© 2025 BlackRock, Inc. All Rights reserved. BLACKROCK, BLACKROCK SOLUTIONS and iSHARES are trademarks of BlackRock, Inc. or its subsidiaries in the United States and elsewhere. All other trademarks are those of their respective owners.