

Market insights contributors



Amanda Lynam, CPA

Head of Macro Credit Research, Portfolio Management Group – Private Markets



Dominique Bly

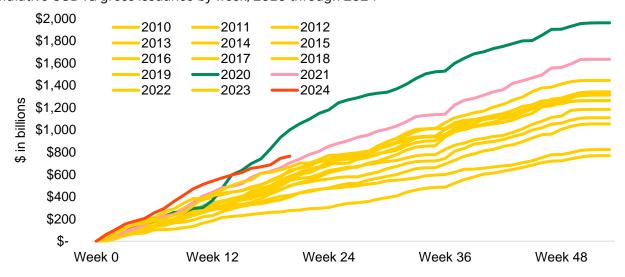
Macro Credit Research Strategist, Portfolio Management Group – Private Markets

Key takeaways

- After three consecutive months of upside surprises (vs. Bloomberg consensus), the <u>April U.S. CPI data</u> (released May 15th) showed early signs of moving in the preferred direction of the Federal Reserve: lower (Exhibits 2-5). But the "start-stop" nature of the inflation fight (i.e., progress in 2H2023, but a lack of further declines in 1Q2024), suggests a few more months of consistently improving data will be required for the Federal Reserve to begin a rate cutting cycle.
- We continue to expect a shallow rate cutting cycle to begin in 2H2024, with the risks of timing balanced within that timeframe (and highly dependent on the incoming inflation data). But as we have highlighted previously, the *reason* for rate cuts (i.e., improved inflation or weakness in the labor market) is much more important than the *timing*. Similarly, the *reason* behind any *delay* of rate cuts (i.e., stronger than expected growth or a *sustained reacceleration* in inflation) will determine how the corporate credit market responds.
- One of the notable developments in USD corporate credit in recent months has been the robust primary market backdrop (Exhibits 1 and 8). These elevated new issue volumes have (1) occurred despite persistently high interest rates, and (2) been largely well absorbed, based on a variety of metrics. Perhaps most notable for corporate credit investors, however, has been the "bondholder friendly" nature of the supply. For example, 77% of the year-to-date USD HY issuance has been earmarked for debt repayment or refinancing, per Dealogic (Exhibit 9). This ranks as the largest such share in the post-financial crisis era. It also explains why the market has so easily absorbed the supply (as very little "new money" has joined the USD HY universe).
- Finally, given the prevailing expectation for a "high for longer" cost of capital, in this *Global Credit Weekly*, we provide an update on the fundamentals of two alternative asset classes using recently released 1Q2024 data: U.S. private debt, and commercial real estate.

Exhibit 1: The strong pace of USD IG supply continues in 2Q2024

Cumulative USD IG gross issuance by week, 2010 through 2024



Source: BlackRock, Dealogic (ION Analytics). As of May 15, 2024.

April U.S. CPI: a step in the right direction, but more is likely needed

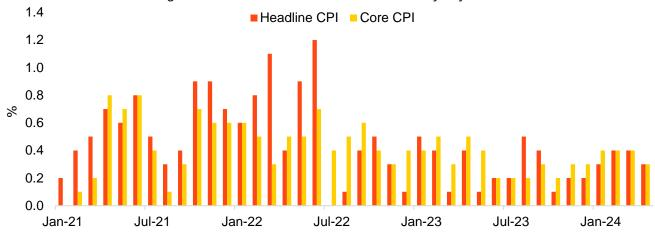
After three consecutive months of <u>upside surprises</u> (vs. Bloomberg consensus), the <u>April U.S. CPI data</u> (released May 15th) showed early signs of moving in the preferred direction of the Federal Reserve: lower (Exhibits 2-5).

A few <u>categories</u> contributed to the relatively benign core reading. For example, the monthly pace of inflation slowed for health insurance (\pm 0.3%, from \pm 1.2%) and motor vehicle insurance (\pm 1.8%, from \pm 2.6%) vs. the March level. Meanwhile, prices for new and used cars/trucks continued to decline (\pm 0.4% and \pm 1.4%, respectively) in April, alongside airline fares (\pm 0.8%) and household furnishings and supplies (\pm 0.4%). Shelter, which represents 36% of the CPI, remained at \pm 0.4% for April, where it has been for the past few months.

While we view the April data as a welcome step in the right direction, it will likely need to be accompanied by at least a few more months of similar data, in our view, to give the Federal Reserve the confidence to begin a rate cutting cycle. This is because of the "start-stop" nature of the inflation progress, instead of a steady and directionally consistent decline. For example, most of the progress on fighting inflation was captured in 2H2023. By contrast, 1Q2024 featured stronger than anticipated inflation and a <u>lack of further progress</u>. As such, a few months of consistently improving inflation will likely be required, in our view, to give the Federal Reserve confidence that the recent improvement is not a "head fake" (as Chair Powell previously referenced in <u>late 2023</u>).

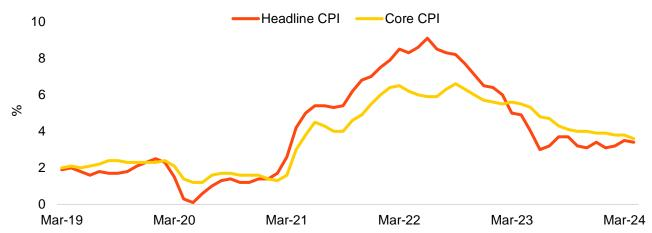
Exhibit 2: April U.S. CPI was +0.3% for headline and core – a moderation from 1Q2024

Month-over-month % change in headline and core U.S. CPI (seasonally adjusted)



Source: BlackRock, Bureau of Labor Statistics, Bloomberg. Captures data through April 30, 2024.

Exhibit 3: The April year-over-year core CPI reading of +3.6% was the lowest since 2021 Year-over-year % change in headline and core U.S. CPI (not seasonally adjusted)



Source: BlackRock, Bureau of Labor Statistics, Bloomberg. Captures data through April 30, 2024.

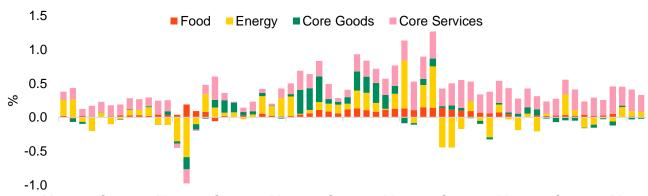
Our base case remains for the first Federal Reserve rate cut to occur at some point in 2H2024. While we had previously been guiding towards the earlier part of that (admittedly wide six-month range), in mid-April we updated our view to reflect more balanced risks re: timing.

More important than the *timing* of the rate cutting cycle, however, is the *reason* for it. Policy normalization in response to improved inflation is a much more supportive backdrop for credit than policy easing in response to a sharp economic downturn – especially for growth-sensitive speculative grade borrowers. By the same token, an extended delay (beyond 2024) for rate cuts because of strength in U.S. economic activity would likely be more easily digested by credit, in our view, vs. a postponement of rate cuts because of a *sustained reacceleration* of inflation. While Chair Powell has <u>recently characterized</u> rate hikes as "unlikely," a *sustained reacceleration* of inflation (*if* it were to materialize, and not our base case) may lend more credence to the possibility. This would be a negative for credit, in our view, given the uncertainty it would introduce vis-à-vis the forward path for U.S. monetary policy.

Additionally, we see a high probability for a shallow rate cutting cycle, once it ultimately materializes – a view that is already reflected in market pricing, with just over 60bp of cuts priced through early 2025 (as of May 15th). This means investors should be bracing for a "high for longer" cost of capital environment. Indeed, during his <u>remarks</u> at the Foreign Bankers' Association in Amsterdam on May 14th, Chair Powell reiterated the message from the May 1st FOMC that "it looks like it will take longer" for the FOMC to become confident that inflation is declining to 2% over time. Chair Powell added that "time will have to tell" if the policy rate is "sufficiently restrictive."

Exhibit 4: Core Services is driving the bulk of the inflation

Contributions to month-over-month headline U.S. CPI (seasonally adjusted)



Mar-19 Sep-19 Mar-20 Sep-20 Mar-21 Sep-21 Mar-22 Sep-22 Mar-23 Sep-23 Mar-24 Source: BlackRock, Bureau of Labor Statistics, Bloomberg, Captures data through April 30, 2024.

Exhibit 5: Excluding housing, services inflation moderated in April

Month-over-month change in U.S. CPI services ex-housing ("Supercore" CPI)



Mar-19 Sep-19 Mar-20 Sep-20 Mar-21 Sep-21 Mar-22 Sep-22 Mar-23 Sep-23 Mar-24 Source: BlackRock, Bureau of Labor Statistics, Bloomberg. As of April 30, 2024. Bloomberg estimate of "Supercore" CPI excludes Rent of Primary Residence and Owners Equivalent Rent of Residences from Services ex-Energy Services. Estimate reflects Bloomberg's calculations following consultation with the Bureau of Labor Statistics (BLS) https://www.bls.gov/opub/hom/cpi/calculation.htm.

USD corporate credit: primary market activity forges ahead

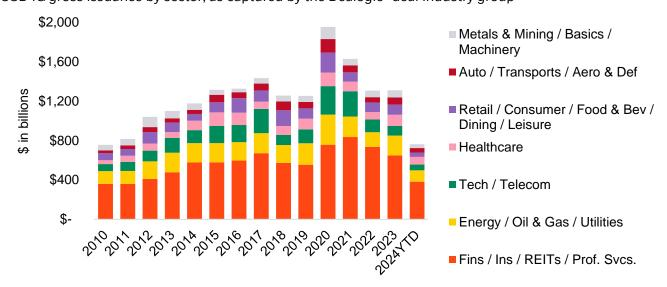
One of the notable developments in USD corporate credit in recent months has been the robust primary market backdrop. These elevated new issue volumes have (1) occurred despite persistently high interest rates, and (2) been largely well absorbed, as evidenced by index-level spreads at the tight end of the historical range (88bp for USD IG and 301bp for USD HY, using the Bloomberg indices as of May 15th).

As shown in Exhibit 1, USD IG gross issuance has totaled \$764 billion so far this year (as of May 15th) – a pace ahead of most years except for the pandemic-era, record-shattering volumes (as corporates proactively raised liquidity against a backdrop of economic uncertainty and ultra-low interest rates).

Bloomberg data shows that year-to-date USD IG new issue concessions have averaged just 3.2bp – below the 8.5bp average of full-year 2023. Similarly, USD IG order books for new deals so far this year have been, on average, 3.9 times oversubscribed (again using Bloomberg data). This compares to 3.5 times oversubscribed in 2023.

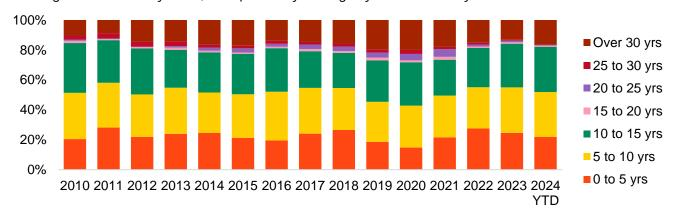
As is typical in the USD IG market, the majority (69%) of this year's issuance has been earmarked for "general corporate purposes." 10% has been issued to fund M&A (2018-2013 average is 9%) and 19% has been issued for debt repayment / refinancing (vs. average of 17%). Exhibits 6 and 7 highlight the broad participation across sectors, and the distribution across tenors.

Exhibit 6: A wide range of sectors have driven the robust USD IG new issue volumes USD IG gross issuance by sector, as captured by the Dealogic "deal industry group"



Source: BlackRock, Dealogic (ION Analytics). As of May 15, 2024. Excludes Holding Companies, Closed End Funds, and Government.

Exhibit 7: Year-to-date supply has featured a very slight decline in front end issuance USD IG gross issuance by tenor, as captured by Dealogic "years to maturity" at issuance



Source: BlackRock, Dealogic (ION Analytics). As of May 15, 2024.

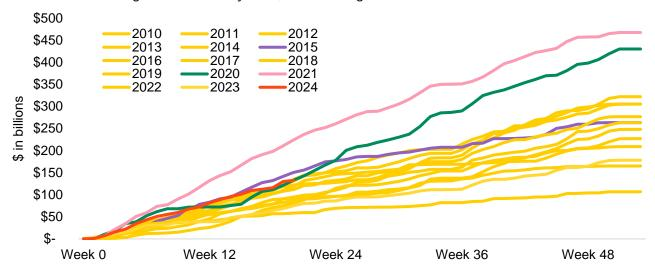
FOR QUALIFIED, PROFESSIONAL, INSTITUTIONAL AND WHOLESALE INVESTORS/ PROFESSIONAL CLIENTS ONLY | NOT FOR PUBLIC DISTRIBUTION

In the USD HY market, a similar (albeit less pronounced) trend exists. \$133 billion of gross issuance has priced so far this year, leaving 2024 as one of the most active years (behind 2021 and 2015; Exhibit 8). Perhaps most notable for corporate credit investors, however, has been the "bondholder friendly" nature of the supply. 77% of the year-to-date issuance has been earmarked for debt repayment or refinancing, per Dealogic (Exhibit 9). This ranks as the largest such share in the post-financial crisis era. It also explains why the market has so easily absorbed the supply (as very little "new money" has joined the USD HY universe).

USD HY corporates' focus on addressing upcoming maturities is a prudent and expected step, in our view – especially given their general reluctance to allow debt maturities to become current (i.e., due within 12 months) because of "going concern" accounting considerations. So far this year – and unlike 2H2O23 – the syndicated (public) debt markets have remained open to lower rated borrowers (B-/CCC+/CCC/CCC-). This will be important to monitor, going forward, as a less-receptive capital markets environment could provide upside risk to the relatively sanguine default expectation that we highlighted in our <u>2Q2O24</u> Global Credit Outlook.

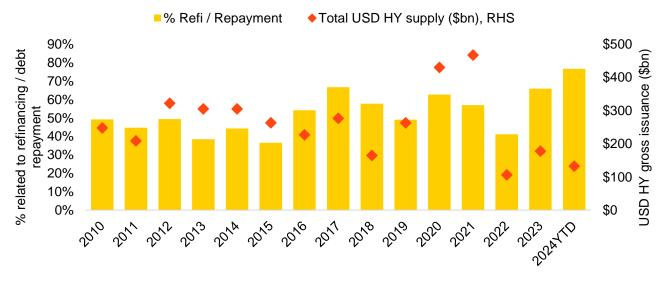
Exhibit 8: 2024 has also been active for USD HY supply

Cumulative USD HY gross issuance by week, 2010 through 2024



Source: BlackRock, Dealogic (ION Analytics). As of May 15, 2024.

Exhibit 9: 77% of USD HY supply has been earmarked for debt repayment or refinancing Cumulative USD HY gross issuance by year, and the share earmarked for debt repayment or refinancing, as captured by the Dealogic "primary use of proceeds"



Source: BlackRock, Dealogic (ION Analytics). As of May 15, 2024.

FOR QUALIFIED, PROFESSIONAL, INSTITUTIONAL AND WHOLESALE INVESTORS/ PROFESSIONAL CLIENTS ONLY | NOT FOR PUBLIC DISTRIBUTION

Private debt: takeaways from recently released 1Q2024 data

Market participants remain focused on how floating rate borrowers are navigating this "high for longer" cost of capital backdrop. The takeaway from recently released 1Q2024 data highlights some encouraging datapoints on covenant defaults and EBITDA growth, while also underscoring the importance of vintage diversification.

Covenant defaults decline, owing to enhanced flexibility

The covenant default rate for companies included in the Lincoln International Proprietary Private Market Database decreased for the fourth consecutive quarter, to 2.7% in 1Q2024 (Exhibit 10). For context, Lincoln is an independent valuation advisor specializing in illiquid alternative investments. As of 1Q2024, Lincoln's Valuations and Opinions Group Proprietary Private Market Database included approximately 5,000 U.S. operating companies, representing over \$185 billion of privately held principal and invested capital (primarily by private equity sponsors).

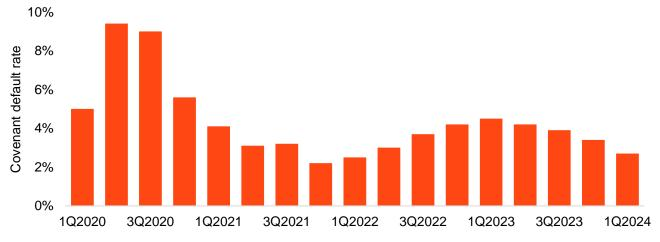
<u>As we've previously noted</u>, the long-term relationship between a borrower and lender (or a small group of lenders) in the private debt market often allows for flexibility to address financial stress more proactively and efficiently relative to what may take place in the public universe (where many more lenders are typically involved). This flexibility to amend in advance of stress is one factor likely enabling the decline in covenant default rates in our view, despite a higher interest burden on borrowers.

In the last 12 months ending in 1Q2024, more than 730 amendments were completed (involving nearly 16% of portfolio companies valued by Lincoln), down slightly from 740 amendments (involving 18% of portfolio companies) in the full year 2023. Of the amendments completed, 58% included pricing changes, many of which incorporated a paid-in-kind (PIK) interest component.

Over the past four quarters, loans originated in 2021 have represented the largest percentage of amendments, averaging ~31% per quarter, according to Lincoln. We believe the swift rate hiking cycle (which began in March 2022) and the consequential increased interest burden is a large contributor to this skew of amendment activity. In our view, this also illustrates the <u>importance of credit selection and vintage diversification</u> (a topic we explore more on the next page).

Beyond amendments, general fundamental data from 1Q2024 has also been encouraging. 63% of companies tracked by Lincoln reported EBITDA growth (the fourth consecutive quarterly increase). And last 12 months' EBITDA growth of 5.6% was the highest since 2Q2022.

Exhibit 10: Covenant default rates declined for the fourth consecutive quarter in 1Q2024 Aggregate covenant default rate for the U.S. portfolio companies included in the Lincoln International Proprietary Private Market Database



Source: BlackRock, Lincoln International Valuations & Opinions Group Private Markets Proprietary Database. As of 1Q2024. A default is defined as a covenant default and not a monetary default. The analysis was performed based on a size-weighted approach, which considered the total net debt balance for each of the portfolio companies that had a defaulting security in the respective quarter.

Vintage dispersion persists

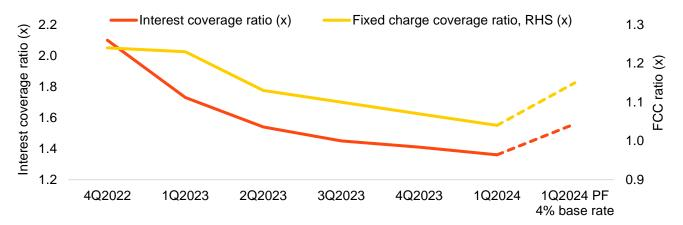
The benefit of the flexibility inherent in the long-term relationship between private lenders and borrowers has been especially important for vintages formed in a more benign rate environment (such as 2021).

Both the average interest coverage ratio and the average fixed charge coverage (FCC) ratio for portfolio companies tracked by Lincoln have declined for the last six quarters (Exhibit 11). Elevated base rates (and therefore, elevated interest expense) ultimately limit cash available to borrowers to reinvest in growth or repay existing debt. Exhibit 11 also illustrates Lincoln's analysis of how a decline in rates to 4.0% would influence current coverage metrics.

Further, Exhibit 12 demonstrates how the FCC ratio of companies in the Lincoln Database varies by vintage. For example, the average FCC ratio for deals done in 4Q2021 – prior to the start of the Federal Reserve's rate hiking cycle – is 1.10x. And 36.8% of these deals have a FCC ratio below 1.0x. By contrast, the average FCC ratio for deals done in the last six months (L6M) is 1.17x. And 22.4% of these deals have a FCC ratio below 1.0x.

Exhibit 11: Quantifying potential interest rate relief for private debt borrowers

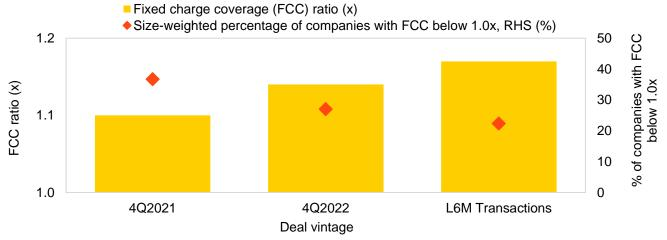
Size-weighted actual and pro-forma (using a 4.0% base rate) interest coverage ratio for the portfolio companies in the Lincoln International Proprietary Private Market Database



Source: BlackRock, Lincoln International Valuations and Opinions Group Proprietary Private Market Database. Captures data through 1Q2024. Interest Coverage Ratio = LTM EBITDA / Interest. LTM = last twelve months. Fixed Charge Coverage Ratio = (LTM EBITDA – Taxes - Capex) / (LTM Interest Expense + (1% * Total Debt)).

Exhibit 12: Fundamental dispersion is evident across interest rate regimes

Fixed charge coverage ratios, by deal vintage, for the operating companies in the Lincoln International Proprietary Private Market Database



Source: BlackRock, Lincoln International Valuations & Opinions Group Private Market Proprietary Database. Captures data as of 1Q2024. Calculations: Fixed Charge Coverage Ratio = (LTM EBITDA – Taxes - Capex) / (LTM Interest Expense + (1% * Total Debt)).

Commercial real estate data: watching for early signs of a trough

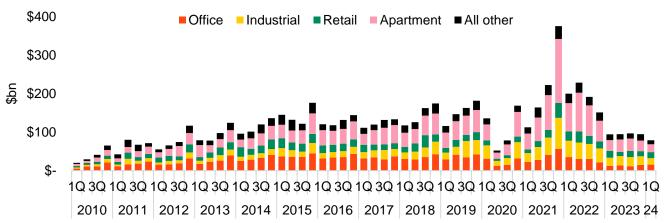
Commercial real estate (CRE) has been characterized by an enduring (yet nuanced) decline in transaction volumes and headwinds to asset valuations, amid an elevated rate environment, according to data compiled by Real Capital Analytics (RCA). However, there are early indications that the magnitude of such pressures could be moderating.

CRE transaction volumes continue to fall, but at a lesser pace

CRE transaction volumes continued their decline in 1Q2024, falling 16% year-over-year (YoY) and marking the seventh straight quarter of YoY declines, according to data by RCA. However, when compared to the average YoY decrease over the preceding six quarters (3Q2022 – 4Q2023) of 45%, the 16% figure shows some early indications of potential stabilization (Exhibit 13).

Clarity on the interest rate environment is key to the "price discovery" process required to catalyze a sustained rebound in transaction volumes, in our view. As of 1Q2024, capitalization rates ("cap rates"; defined as a property's annual net operating income divided by its asset value) have moved higher alongside the U.S. Treasury – but a gap still remains (Exhibit 14).

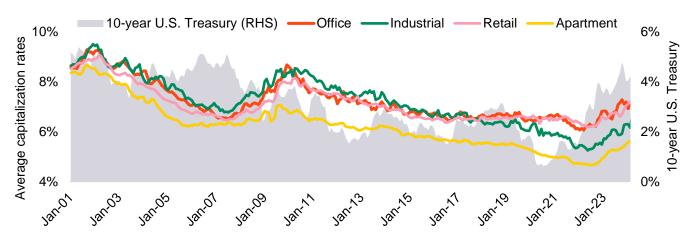
Exhibit 13: Transaction volume remains depressed, but may be troughing U.S. commercial real estate (CRE) quarterly transaction volumes, by property type



Source: BlackRock, Real Capital Analytics. Captures data through the end of 1Q2024. "All other" includes: Hotels, Development Sites, and Seniors Housing & Care.

Exhibit 14: Capitalization rates have increased, tracking the U.S. Treasury

Average capitalization rates (%, three-month rolling), defined as a property's annual net operating income divided by its asset value



Source: BlackRock, Real Capital Analytics. Captures data through March 31, 2024. The figures shown relate to past performance. Past performance is not a reliable indicator of current or future results.

CRE asset prices are nuanced, both between and within CRE categories

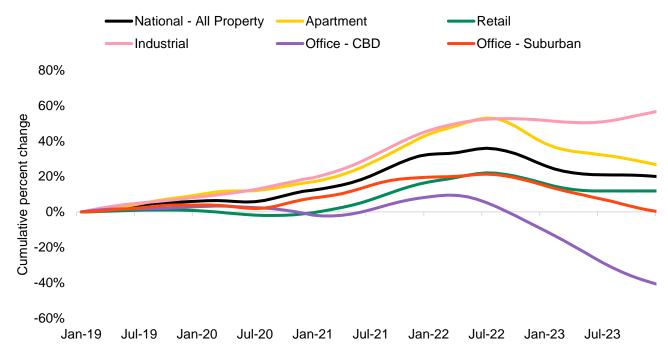
Asset pricing, according to the RCA Commercial Property Price Indices (CPPI), have shown a similar trend of moderating declines in recent quarters. The RCA CPPI National All-Property Index fell 3% from one year prior in 1Q2024, a considerable improvement from the largest decline in the recent series, of -10.7% YoY in 2Q2023.

However, Exhibit 15 illustrates the nuance both *between* and *within* CRE categories. Prices fell YoY across many CRE categories, as of March 31, 2024. But industrial properties were the exception, where prices *grew* by 5.7%. While the industrial sector has been subject to higher mortgage costs that ultimately limit asset value (a headwind most CRE property types are facing), industrial property income has outpaced the growing cost of capital, allowing price growth to continue.

Asset valuations for the office sector tell a different story. The well-telegraphed structural headwinds related to office utilization have kept asset valuations under stress, with prices across office assets declining 16.6% YoY as of 1Q2024 according to RCA CPPI. However, dispersion continues within office assets, too. Central business district (CBD) offices remain under more valuation pressure than suburban offices, with asset values declining 33.2% YoY, versus only 11.4% YoY for suburban offices in 1Q2024, according to RCA CPPI data.

Exhibit 15: CRE asset valuations remain very nuanced

Cumulative percent change in the level of the Real Capital Analytics Commercial Property Price Indices, since January 2019



Source: BlackRock, Real Capital Analytics. As of March 31, 2024. The figures shown relate to past performance. **Past performance is not a reliable indicator of current or future results.** Index performance returns do not reflect any management fees, transaction costs or expenses. Indices are unmanaged and one cannot invest directly in an index.

A decline in potentially distressed CRE also sends a positive signal

Additionally, the small (but notable) contraction in potentially distressed CRE in 1Q2024 suggests the market may be taking a positive turn, despite growth in distressed volume over the same period.

As illustrated by Exhibit 16, the amount of outstanding potential distress decreased across all CRE property types except "others" in 1Q2024, in aggregate declining by 12% quarter-over-quarter.

Outstanding distressed volume, on the other hand, grew on net by \$2.7 billion in 1Q2024, increasing the cumulative total distress outstanding to \$88.6 billion, per RCA (Exhibit 17). However, this net addition in outstanding distress marked a third consecutive quarter of declining net additions and is 59% lower than the net additions of one year ago, according to RCA. Consistent with large declines in office asset values, office assets remain under stress, representing 43% of total outstanding distressed value in 1Q2024.

While we broadly expect CRE distress to be a longer-term trend, especially as macroeconomic factors like an elevated rate environment and muted transaction volumes persist in the near-term, we believe a shrinking pipeline of potentially distressed CRE could signal a potential trough – at least in some corners of the market.

Exhibit 16: Potentially distressed CRE declined across all categories except "others" Pipeline of potentially distressed CRE by category, at quarter end

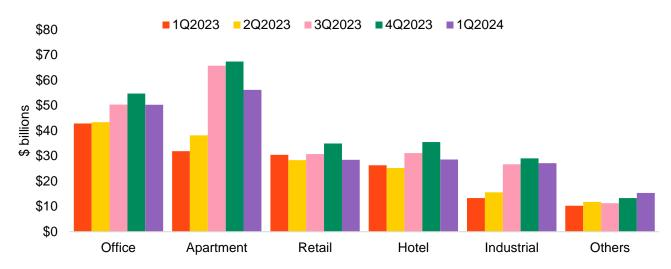
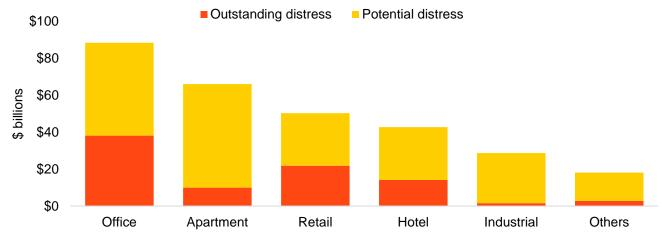


Exhibit 17: Office represents the largest share of outstanding distressed Balance of distressed CRE by property type



For both charts: Source: BlackRock, Real Capital Analytics. "Others" includes categories such as self storage and manufactured housing. As of March 31, 2024. "Outstanding distress" indicates direct knowledge of property-level distress (via announcements of bankruptcy, default, foreclosure, and other publicly reported issues). "Potential distress" indicates possible future property-level financial trouble due to events such as delinquent loan payments, forbearance and slow lease up/sell out, among others. This also includes CMBS loans placed on master servicer watchlists.

FOR QUALIFIED, PROFESSIONAL, INSTITUTIONAL AND WHOLESALE INVESTORS/ PROFESSIONAL CLIENTS ONLY | FOR PERMITTED CLIENTS ONLY IN CANADA

Unless otherwise stated, all reference to \$ are in USD.

Risk Warnings:

Capital at risk. The value of investments and the income from them can fall as well as rise and are not guaranteed. You may not get back the amount originally invested.

Past performance is not a reliable indicator of current or future results and should not be the sole factor of consideration when selecting a product or strategy.

Changes in the rates of exchange between currencies may cause the value of investments to diminish or increase. Fluctuation may be particularly marked in the case of a higher volatility fund and the value of an investment may fall suddenly and substantially. Levels and basis of taxation may change from time to time.

In the U.S., this material is for institutional use only – not for public distribution.

For investors in the Caribbean, any funds mentioned or inferred in this material have not been registered under the provisions of the Investment Funds Act of 2003 of the Bahamas, nor have they been registered with the securities regulators of Bermuda, Dominica, the Cayman Islands, the British Virgin Islands, Grenada, Trinidad & Tobago or any jurisdiction in the Organization of Eastern Caribbean States, and thus, may not be publicly offered in any such jurisdiction. The shares of any fund mentioned herein may only be marketed in Bermuda by or on behalf of the fund or fund manager only in compliance with the provision of the Investment Business Act 2003 of Bermuda and the Companies Act of 1981. Engaging in marketing, offering or selling any fund from within the Cayman Islands to persons or entities in the Cayman Islands may be deemed carrying on business in the Cayman Islands. As a non-Cayman Islands person, BlackRock may not carry on or engage in any trade or business unless it properly registers and obtains a license for such activities in accordance. For Dominican Republic, any securities mentioned or inferred in this material may only be offered in a private character according to the laws of the Dominican Republic, falling beyond the scope of articles 1 numeral (31), 46 et al of Law 249-17 dated 19 December 2017, as amended and its Regulations. Since no governmental authorizations are required in such offering, any "securities" mentioned or inferred in this material have not been and will not be registered with the Stock Market Superintendency of the Dominican Republic (Superintendencia de Mercado de Valores de la República Dominicana), and these "securities" may only be circulated, offered and sold in the Dominican Republic in a private manner based on the criteria established under Dominican laws and regulations.

IMPORTANT INFORMATION:

In **Canada**, this material is intended for permitted clients as defined under Canadian securities law, is for educational purposes only, does not constitute investment advice and should not be construed as a solicitation or offering of units of any fund or other security in any jurisdiction.

In **China**, this material may not be distributed to individuals resident in the People's Republic of China ("PRC", for such purposes, not applicable to Hong Kong, Macau and Taiwan) or entities registered in the PRC unless such parties have received all the required PRC government approvals to participate in any investment or receive any investment advisory or investment management services.

In **Singapore**, this document is provided by BlackRock (Singapore) Limited (company registration number:200010143N) for use only with institutional investors as defined in Section 4A of the Securities and Futures Act, Chapter 289 of Singapore. This advertisement or publication has not been reviewed by the Monetary Authority of Singapore.

In **Hong Kong**, this material is issued by BlackRock Asset Management North Asia Limited and has not been reviewed by the Securities and Futures Commission of Hong Kong. This material is for distribution to "Professional Investors" (as defined in the Securities and Futures Ordinance (Cap.571 of the laws of Hong Kong) and any rules made under that ordinance.) and should not be relied upon by any other persons or redistributed to retail clients in Hong Kong.

In **Japan**, this is issued by BlackRock Japan. Co., Ltd. (Financial Instruments Business Operator: The Kanto Regional Financial Bureau. License No375, Association Memberships: Japan Investment Advisers Association, The Investment Trusts Association, Japan, Japan Securities Dealers Association, Type II Financial Instruments Firms Association) for Professional Investors only (Professional Investor is defined in Financial Instruments and Exchange Act).

In **South Korea**, this information is issued by BlackRock Investment (Korea) Limited. This material is for distribution to the Qualified Professional Investors (as defined in the Financial Investment Services and Capital Market Act and its sub-regulations) and for information or educational purposes only and does not constitute investment advice or an offer or solicitation to purchase or sells in any securities or any investment strategies.

In **Australia** & **New Zealand**, issued by BlackRock Investment Management (Australia) Limited ABN 13 006 165 975, AFSL 230 523 (BIMAL) for the exclusive use of the recipient, who warrants by receipt of this material that they are a wholesale client as defined under the Australian Corporations Act 2001 (Cth) and the New Zealand Financial Advisers Act 2008 respectively.

This material provides general information only and does not take into account your individual objectives, financial situation, needs or circumstances. Before making any investment decision, you should therefore assess whether the material is appropriate for you and obtain financial advice tailored to you having regard to your individual objectives, financial situation, needs and circumstances. Refer to BIMAL's Financial Services Guide on its website for more information. This material is not a financial product recommendation or an offer or solicitation with respect to the purchase or sale of any financial product in any jurisdiction. This material is not intended for distribution to, or use by, any person or entity in any jurisdiction or country where such distribution or use would be contrary to local law or regulation. BIMAL is a part of the global BlackRock Group which comprises of financial product issuers and investment managers around the world. BIMAL is the issuer of financial products and acts as an investment manager in Australia. BIMAL does not offer financial products to persons in New Zealand who are retail investors (as that term is defined in the Financial Markets Conduct Act 2013 (FMCA)). This material does not constitute or relate to such an offer. To the extent that this material does constitute or relate to such an offer of financial products, the offer is only made to, and capable of acceptance by, persons in New Zealand who are wholesale investors (as that term is defined in the FMCA).

BIMAL, its officers, employees and agents believe that the information in this material and the sources on which it is based (which may be sourced from third parties) are correct as at the date of publication. While every care has been taken in the preparation of this material, no warranty of accuracy or reliability is given and no responsibility for the information is accepted by BIMAL, its officers, employees or agents. Except where contrary to law, BIMAL excludes all liability for this information.

In **Brunei**, BlackRock does not hold a Capital Markets Services License and is therefore not licensed for conducting business in any regulated activity under the Securities Market Order, 2013. This document has been issued by BlackRock and is intended for the exclusive use of the recipient. The distribution of the information contained herein may be restricted by law and persons who access it are required to comply with any such restrictions. The information provided herein information is directed solely at persons who would be regarded as "Accredited Investors", "Expert Investors" or "Institutional Investors" in accordance with the Securities Market Order 2013

This material is for distribution to Professional Clients (as defined by the Financial Conduct Authority or MiFID Rules) only and should not be relied upon by any other persons.

In the UK and Non-European Economic Area (EEA) countries: this is Issued by BlackRock Investment Management (UK) Limited, authorised and regulated by the Financial Conduct Authority. Registered office: 12 Throgmorton Avenue, London, EC2N 2DL. Tel: +44 (0)20 7743 3000. Registered in England and Wales No. 02020394. For your protection telephone calls are usually recorded. Please refer to the Financial Conduct Authority website for a list of authorised activities conducted by BlackRock.

In the European Economic Area (EEA): This document is marketing material. This is Issued by BlackRock (Netherlands) B.V. and is authorised and regulated by the Netherlands Authority for the Financial Markets. Registered office Amstelplein 1, 1096 HA, Amsterdam, Tel: 020 – 549 5200, Tel: 31-20-549-5200. Trade Register No. 17068311 For your protection telephone calls are usually recorded

For Investors in **Switzerland**: This document is marketing material. This document shall be exclusively made available to, and directed at, qualified investors as defined in Article 10 (3) of the CISA of 23 June 2006, as amended, at the exclusion of qualified investors with an opting-out pursuant to Art. 5 (1) of the Swiss Federal Act on Financial Services ("FinSA"). For information on art. 8 / 9 Financial Services Act (FinSA) and on your client segmentation under art. 4 FinSA, please see the following website: www.blackrock.com/finsa.

In **Italy**: For information on investor rights and how to raise complaints please go to https://www.blackrock.com/corporate/compliance/investor-right available in Italian.

For investors in **Israel**: BlackRock Investment Management (UK) Limited is not licenced under Israel's Regulation of Investment Advice, Investment Marketing and Portfolio Management Law, 5755-1995 (the "Advice Law"), nor does it carry insurance thereunder.

The information contained in this document is intended strictly for Professional Clients as defined under the Dubai Financial Services Authority ("DFSA") Conduct of Business (COB) Rules. The information contained in this document, does not constitute and should not be construed as an offer of, invitation or proposal to make an offer for, recommendation to apply for or an opinion or guidance on a financial product, service and/or strategy. Whilst great care has been taken to ensure that the information contained in this document is accurate, no responsibility can be accepted for any errors, mistakes or omissions or for any action taken in reliance thereon. You may only reproduce, circulate and use this document (or any part of it) with the consent of BlackRock. The information contained in this document is for information purposes only. It is not intended for and should not be distributed to, or relied upon by, members of the public. The information contained in this document, may contain statements that are not purely historical in nature but are "forward-looking statements". These include, amongst other things, projections, forecasts or estimates of income. These 44 forward-looking statements are based upon certain assumptions, some of which are described in other relevant documents or materials. If you do not understand the contents of this document, you should consult an authorised financial adviser.

The information contained in this document is intended strictly for non-natural Qualified Investors as defined in the UAE Securities and Commodities Authority's Board Decision No. 3/R.M of 2017 concerning Promoting and Introducing Regulations. The information contained in this document, does not constitute and should not be construed as an offer of, invitation or proposal to make an offer for, recommendation to apply for or an opinion or guidance on a financial product, service and/or strategy. Whilst great care has been taken to ensure that the information contained in this document is accurate, no responsibility can be accepted for any errors, mistakes or omissions or for any action taken in reliance thereon. You may only reproduce, circulate and use this document (or any part of it) with the consent of BlackRock. The information contained in this document is for information purposes only. It is not intended for and should not be distributed to, or relied upon by, members of the public. The information contained in this document, may contain statements that are not purely historical in nature but are "forward-looking statements". These include, amongst other things, projections, forecasts or estimates of income. These forward-looking statements are based upon certain assumptions, some of which are described in other relevant documents or materials. If you do not understand the contents of this document, you should consult an authorised financial adviser.

The information contained in this document, may contain statements that are not purely historical in nature but are "forward-looking statements". These include, amongst other things, projections, forecasts or estimates of income. These forward-looking statements are based upon certain assumptions, some of which are described in other relevant documents or materials. If you do not understand the contents of this document, you should consult an authorised financial adviser.

Blackrock Advisors (UK) Limited -Dubai Branch is a DIFC Foreign Recognised Company registered with the DIFC Registrar of Companies (DIFC Registered Number 546), with its office at Unit L15 - 01A, ICD Brookfield Place, Dubai International Financial Centre, PO Box 506661, Dubai, UAE, and is regulated by the DFSA to engage in the regulated activities of 'Advising on Financial Products' and 'Arranging Deals in Investments' in or from the DIFC, both of which are limited to units in a collective investment fund (DFSA Reference Number F000738).

In **Saudi Arabia**, the information contained in this document is intended strictly for sophisticated institutions. The information contained in this document, does not constitute and should not be construed as an offer of, invitation or proposal to make an offer for, recommendation to apply for or an opinion or guidance on a financial product, service and/or strategy. Whilst great care has been taken to ensure that the information contained in this document is accurate, no responsibility can be accepted for any errors, mistakes or omissions or for any action taken in reliance thereon. You may only reproduce, circulate and use this document (or any part of it) with the consent of BlackRock. The information contained in this document is for information purposes only. It is not intended for and should not be distributed to, or relied upon by, members of the public. The information contained in this document, may contain statements that are not purely historical in nature but are "forward-looking statements". These include, amongst other things, projections, forecasts or estimates of income. These forward-looking statements are based upon certain assumptions, some of which are described in other relevant documents or materials. If you do not understand the contents of this document, you should consult an authorised financial adviser.

Kuwait

The information contained in this document is intended strictly for sophisticated institutions that are 'Professional Clients' as defined under the Kuwait Capital Markets Law and its Executive Bylaws.

The information contained in this document, does not constitute and should not be construed as an offer of, invitation or proposal to make an offer for, recommendation to apply for or an opinion or guidance on a financial product, service and/or strategy. Whilst great care has been taken to ensure that the information contained in this document is accurate, no responsibility can be accepted for any errors, mistakes or omissions or for any action taken in reliance thereon. You may only reproduce, circulate and use this document (or any part of it) with the consent of BlackRock.

The information contained in this document is for information purposes only. It is not intended for and should not be distributed to, or relied upon by, members of the public.

The information contained in this document, may contain statements that are not purely historical in nature but are "forward-looking statements". These include, amongst other things, projections, forecasts or estimates of income. These forward-looking statements are based upon certain assumptions, some of which are described in other relevant documents or materials.

For investors in **Central America**, these securities have not been registered before the Securities Superintendence of the Republic of Panama, nor did the offer, sale or their trading procedures. The registration exemption has made according to numeral 3 of Article 129 of the Consolidated Text containing of the Decree-Law No. 1 of July 8, 1999 (institutional investors). Consequently, the tax treatment set forth in Articles 334 to 336 of the Unified Text containing Decree-Law No. 1 of July 8, 1999, does not apply to them. These securities are not under the supervision of the Securities Superintendence of the Republic of Panama. The information contained herein does not describe any product that is supervised or regulated by the National Banking and Insurance Commission (CNBS) in Honduras. Therefore any investment described herein is done at the investor's own risk. This is an individual and private offer which is made in Costa Rica upon reliance on an exemption from registration before the General Superintendence of Securities ("SUGEVAL"), pursuant to articles 7 and 8 of the Regulations on the Public Offering of Securities ("Reglamento sobre Oferta Pública de Valores"). This information is confidential, and is not to be reproduced or distributed to third parties as this is NOT a public offering of securities in Costa Rica. The product being offered is not intended for the Costa Rican public or market and neither is registered or will be registered before the SUGEVAL, nor can be traded in the secondary market. If any recipient of this documentation receives this document in El Salvador, such recipient acknowledges that the same has been delivered upon his request and instructions, and on a private placement basis. For Guatemala Investors, This communication and any accompanying information (the "Materials") are intended solely for informational purposes and do not constitute (and should not be interpreted to constitute) the offering, selling, or conducting of business with respect to such securities, products or services in the jurisdiction of the addressee (this "Jurisdiction"), or the conducting of any brokerage, banking, or other similarly regulated activities ("Financial Activities") in the Jurisdiction. Neither BLACKROCK, nor the securities, products and services described herein, are registered (or intended to be registered) in the Jurisdiction. Furthermore, neither BLACKROCK, nor the securities, products, services, or activities described herein, are regulated, or supervised by any governmental or similar authority in the Jurisdiction. The Materials are private, confidential and are sent by BLACKROCK only for the exclusive use of the addressee. The Materials must not be publicly distributed and any use of the Materials by anyone other than the addressee is not authorized. The addressee is required to comply with all applicable laws in the Jurisdiction, including, without limitation, tax laws and exchange control regulations if any.

In **Latin America**, for institutional investors and financial intermediaries only (not for public distribution). This material is for educational purposes only and does not constitute investment advice or an offer or solicitation to sell or a solicitation of an offer to buy any shares of any fund or security and it is your responsibility to inform yourself of, and to observe, all applicable laws and regulations of your relevant jurisdiction. If any funds are mentioned or inferred in this material, such funds may not been registered with the securities regulators of Argentina, Brazil, Chile, Colombia, Mexico, Panama, Peru, Uruguay or any other securities regulator in any Latin American country and thus, may not be publicly offered in any such countries. The securities regulators of any country within Latin America have not confirmed the accuracy of any information contained herein. No information discussed herein can be provided to the general public in Latin America. The contents of this material are strictly confidential and must not be passed to any third party.

In **Colombia**, the sale of each fund discussed herein, if any, is addressed to less than one hundred specifically identified investors, and such fund may not be promoted or marketed in Colombia or to Colombian residents unless such promotion and marketing is made in compliance with Decree 2555 of 2010 and other applicable rules and regulations related to the promotion of foreign financial and/or securities related products or services in Colombia.

In **Chile**, the sale of each fund not registered with the CMF is subject to General Rule No. 336 issued by the SVS (now the CMF). The subject matter of this sale may include securities not registered with the CMF; therefore, such securities are not subject to the supervision of the CMF. Since the securities are not registered in Chile, there is no obligation of the issuer to make publicly available information about the securities in Chile. The securities shall not be subject to public offering in Chile unless registered with the relevant registry of the CMF.

IN MEXICO, FOR INSTITUTIONAL AND QUALIFIED INVESTORS USE ONLY. INVESTING INVOLVES RISK, INCLUDING POSSIBLE LOSS OF PRINCIPAL. THIS MATERIAL IS PROVIDED FOR EDUCATIONAL AND INFORMATIONAL PURPOSES ONLY AND DOES NOT CONSTITUTE AN OFFER OR SOLICITATION TO SELL OR A SOLICITATION OF AN OFFER TO BUY ANY SHARES OF ANY FUND OR **SECURITY.** This information does not consider the investment objectives, risk tolerance or the financial circumstances of any specific investor. This information does not replace the obligation of financial advisor to apply his/her best judgment in making investment decisions or investment recommendations. It is your responsibility to inform yourself of, and to observe, all applicable laws and regulations of Mexico. If any funds, securities or investment strategies are mentioned or inferred in this material, such funds, securities or strategies have not been registered with the Mexican National Banking and Securities Commission (Comisión Nacional Bancaria y de Valores, the "CNBV") and thus, may not be publicly offered in Mexico. The CNBV has not confirmed the accuracy of any information contained herein. The provision of investment management and investment advisory services ("Investment Services") is a regulated activity in Mexico, subject to strict rules, and performed under the supervision of the CNBV. These materials are shared for information purposes only, do not constitute investment advice, and are being shared in the understanding that the addressee is an Institutional or Qualified investor as defined under Mexican Securities (Ley del Mercado de Valores). Each potential investor shall make its own investment decision based on their own analysis of the available information. Please note that by receiving these materials, it shall be construed as a representation by the receiver that it is an Institutional or Qualified investor as defined under Mexican law. BlackRock México Operadora, S.A. de C.V., Sociedad Operadora de Fondos de Inversión ("BlackRock México Operadora") is a Mexican subsidiary of BlackRock, Inc., authorized by the CNBV as a Mutual Fund Manager (Operadora de Fondos), and as such, authorized to manage Mexican mutual funds, ETFs and provide Investment Advisory Services. For more information on the Investment Services offered by BlackRock Mexico, please review our Investment Services Guide available in www.blackrock.com/mx. This material represents an assessment at a specific time and its information should not be relied upon by the you as research or investment advice regarding the funds, any security or investment strategy in particular. Reliance upon information in this material is at your sole discretion. BlackRock México is not authorized to receive deposits, carry out intermediation activities, or act as a broker dealer, or bank in Mexico. For more information on BlackRock México, please visit: www.blackRock.com/mx. BlackRock receives revenue in the form of advisory fees for our advisory services and management fees for our mutual funds, exchange traded funds and collective investment trusts. Any modification, change, distribution or inadequate use of information of this document is not responsibility of BlackRock or any of its affiliates. Pursuant to the Mexican Data Privacy Law (Ley Federal de Protección de Datos Personales en Posesión de Particulares), to register your personal data you must confirm that you have read and understood the Privacy Notice of BlackRock México Operadora. For the full disclosure, please visit www.blackRock.com/mx and accept that your personal information will be managed according with the terms and conditions set forth therein.

In **Peru**, this private offer does not constitute a public offer, and is not registered with the Securities Market Public Registry of the Peruvian Securities Market Commission, for use only with institutional investors as such term is defined by the Superintendencia de Banca, Seguros y AFP.

Any research in this document has been procured and may have been acted on by BlackRock for its own purpose. The results of such research are being made available only incidentally. The views expressed do not constitute investment or any other advice and are subject to change. They do not necessarily reflect the views of any company in the BlackRock Group or any part thereof and no assurances are made as to their accuracy.

Any opinions, forecasts represent an assessment of the market environment at a specific time and is not intended to be a forecast of future events or a guarantee of future results. This information should not be relied upon by the reader as research, investment advice or a recommendation.

This document is for information purposes only and does not constitute an offer or invitation to anyone to invest in any BlackRock funds and has not been prepared in connection with any such offer.

If you are an intermediary or third-party distributor, you must only disseminate this material to other Professional Investors as permitted in the above-specified jurisdictions and in accordance with applicable laws and regulations.

Certain information contained herein has been obtained from published sources and from third parties, including without limitation, market forecasts, internal and external surveys, market research, publicly available information and industry publications. In addition, certain information contained herein may have been obtained from companies in which investments have been made by entities affiliated with BlackRock. Although such information is believed to be reliable for the purposes used herein, neither the Fund nor BlackRock assumes any responsibility for the accuracy or completeness of such information. Reliance upon information in this material is at the sole discretion of the reader. Certain information contained herein represents or is based upon forward-looking statements or information. BlackRock and its affiliates believe that such statements and information are based upon reasonable estimates and assumptions. However, forward-looking statements are inherently uncertain, and factors may cause events or results to differ from those projected. Therefore, undue reliance should not be placed on such forward-looking statements and information.

© 2024 BlackRock, Inc. or its affiliates. All Rights Reserved. BLACKROCK, BLACKROCK SOLUTIONS, iSHARES, BUILD ON BLACKROCK and SO WHAT DO I DO WITH MY MONEY are trademarks of BlackRock, Inc. or its affiliates. All other trademarks are those of their respective owners.