

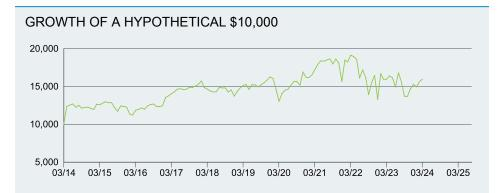
## **Enhanced Global Dividend Trust**

As of 31-Mar-2024

# **BLACKROCK®**

March 2024 Factsheet

BlackRock Enhanced Global Dividend Trust (BOE) (the "Trust") primary investment objective is to provide current income and current gains, with a secondary investment objective of long-term capital appreciation. Under normal circumstances, the Fund invests at least 80% of its net assets in dividend-paying equity securities and at least 40% of its assets outside of the U.S. (unless market conditions are not deemed favorable by Fund management, in which case the Fund would invest at least 30% of its assets outside of the U.S.). The Fund may invest in securities of companies of any market capitalization, but intends to invest primarily in securities of large capitalization companies. The Fund generally intends to write covered put and call options with respect to approximately 30% to 45% of its total assets, although this percentage may vary from time to time with market conditions.



The chart illustrates the growth of a hypothetical \$10,000 investment in the fund's common shares based on market price beginning on the date noted with all distributions reinvested. Ending value as as of the date at the top of this document. Performance does not reflect sales charges or fees that may be incurred. Past performance is no guarantee of future



Premium-discount graph illustrates the amount by which the market price trades above or below net asset value.

#### **PERFORMANCE**

	1 Year	3 Year	5 Year	10 Year	Since Inception
Net Asset Value	14.28%	5.97%	7.75%	5.64%	6.51%
Market Price	13.64%	4.09%	7.01%	5.46%	5.41%

Returns for less than one year are not annualized. Performance data quoted represents past performance of common shares and does not guarantee future results. Investment return and principal value of an investment will fluctuate so that an investor's shares may be worth more or less than the original cost. The fund's market price and net asset value will fluctuate with market conditions. All return data assumes reinvestment of all distributions. Current performance may be lower or higher than the performance data quoted. For more information, please refer to www.blackrock.com.Returns are shown net of advisory fees paid by the fund and net of the fund's operating fees and expenses. Investors who purchase shares of the fund through an investment adviser or other financial professional may separately pay a fee to that service provider. Past performance is not indicative of future results. If a Fund estimates that it has distributed more than its income and net realized capital gains in the current fiscal year; a portion of its distribution may be a return of capital. A return of capital may occur, for example, when some or all of a shareholder's investment is paid back to the shareholder. A return of capital distribution does not necessarily reflect a Fund's investment performance and should not be confused with 'yield' or 'income'. When distributions exceed total return performance, the difference will reduce the Fund's net asset value per share. Although the character of income will not be determined until the end of the fund's fiscal year, please refer to the 'Closed-End Fund Resources" section of the BlackRock website for Section 19 notices that provide estimated amounts and sources of the fund's distributions, which should not be not be relied upon for tax reporting purposes. A Form 1099-DIV for the calendar year will be sent to shareholders to illustrate how the Fund's distributions should be reported for federal income tax purposes.

#### **KEY FACTS**

Size of Fund (Millions)

\$746.6IVI				
\$746.6M				
05/31/2005				
Equity				
ivative Income				
Opt Arbitrage/				
Opt Strat				
12.14				
10.46				
-13.84%				
52				
Monthly				
7.23%				
Managed Assets means the total assets of the				
Trust (including any assets attributable to				
leverage) minus the sum of accrued liabilities				
ued liabilities				

Distribution Rate is calculated by annualizing the most recent distribution and dividing by the fund's market price from the as-of-date.

TOP HOLDINGS (%)	
MICROSOFT CORPORATION	5.07
ABBVIE INC	3.04
NOVO NORDISK A/S	3.03
TAIWAN SEMICONDUCTOR	
MANUFACTURING CO LTD	2.91
UNITEDHEALTH GROUP INC	2.79
ASTRAZENECA PLC	2.76
UNION PACIFIC CORPORATION	2.64
RELX PLC	2.63
APPLE INC	2.54
NESTLE SA	2.51
Total of Portfolio	29.92

<sup>\*</sup> Based on Net Assets, cash position not shown.

#### **DISTRIBUTION HISTORY**

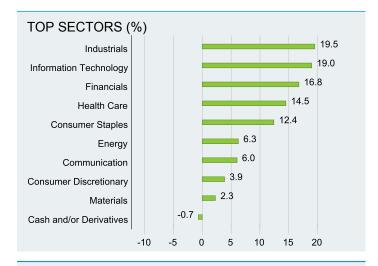
Ex-Date	Total		
	Distribution		
03/14/24	0.0630		
02/14/24	0.0630		
01/11/24	0.0630		
12/14/23	0.0630		
11/14/23	0.0630		
10/13/23	0.0630		

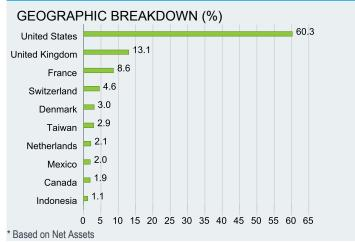
Past distributions are not indicative of future distributions. \*\*Distributions may include a return of capital. Please refer to the "Tax Information" section of the BlackRock website for Section 19 notices that provide estimated amounts and sources of the fund's distributions, which should not be relied upon for tax reporting purposes.

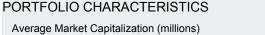
#### **PERFORMANCE**

1 Year 3 Year 5 Year 10 Year Since Inception

The figures shown relate to past performance. Past performance is not a reliable indicator of current or future performance and should not be the sole factor of consideration when selecting a product or strategy. Share Class and Benchmark performance displayed in USD, hedged share class benchmark performance is displayed in USD. Performance is shown on a Net Asset Value (NAV) basis, with gross income reinvested where applicable. The return of your investment may increase or decrease as a result of currency fluctuations if your investment is made in a currency other than that used in the past performance calculation. **Source:** BlackRock



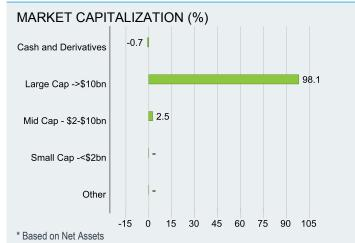




Average Market Capitalization (millions) \$399,383.6M
Type Of Options Single Stock
Percentage Of Portfolio Overwritten 44.31%

## ANNUAL EXPENSES

Gross Expense Ratio 1.09%
Management Fee 1.00%



1-800-882-0052





You should consider the investment objectives, risks, charges and expenses of the fund carefully before investing. The prospectus and, if available, the summary prospectus contain this and other information about the fund and are available, along with information on other BlackRock funds, by calling 800-882-0052 or from your financial professional. The prospectus should be read carefully before investing. Investing involves risks including possible loss of principal. All information and data, including portfolio holdings and performance characteristics, as of the date at the top of this document, unless otherwise noted, and is subject to change. Note that closed-end funds often trade at a discount to NAV but may trade at a premium. International investing involves risks, including risks related to foreign currency, limited liquidity, less government regulation and the possibility of substantial volatility due to adverse political, economic or other developments. Investing in derivatives entails specific risks that may reduce returns and/or increase volatility. The options strategy of the Fund entails certain risks. Negative weightings may result from specific circumstances (including timing differences between trade and settle dates of securities purchased by the funds) and/or the use of certain financial instruments, including derivatives, which may be used to gain or reduce market exposure and/or risk management. Certain transactions the funds may utilize may give rise to a form of leverage through either (a) additional market exposure or (b) borrowing capital in an attempt to increase investment return. The use of such transactions includes certain leverage-related risks, including potential for higher volatility, greater decline of the fund's net asset value and fluctuations of dividends and distributions paid by the fund. General market and credit risks. Debt instruments are subject to credit and interest rate risks. Credit risk refers to the likelihood that an obligor will default in the payment of principal or interest on an instrument. Financial strength and solvency of an obligor are the primary factors influencing credit risk. In addition, lack or inadequacy of collateral or credit enhancement for a debt instrument may affect its credit risk. Credit risk may change over the life of an instrument and debt instrument that are rated by rating agencies are often reviewed and may be subject to downgrade. Interest rate risk refers to the risks associated with market changes in interest rates. Interest rate changes may affect the value of a debt instrument indirectly (especially in the case of fixed rate obligations or directly (especially in the case of instrument whose rates are adjustable). In general, rising interest rates will negatively impact the process of a fixed rate debt instrument and falling interest rates will have a positive effect on price. Adjustable rate instruments also react to interest rate changes in a similar manner although generally to a lesser degree (depending, however, on the characteristics of the reset terms, including the index chosen, frequency of reset and reset caps or floors, among other factors). BlackRock provides compensation in connection with obtaining or using third-party ratings and rankings.

BLACKROCK and iSHARES are trademarks of BlackRock, Inc. or its subsidiaries in the United States and elsewhere. All other trademarks are the property of their respective owners. Prepared by BlackRock Investments, LLC, member FINRA. ©2024 BlackRock, Inc. All Rights Reserved.

Not FDIC Insured - No Bank Guarantee - May Lose Value



### **GLOSSARY**

Average Market Cap: The average size of the securities the fund invests Type of Options: Type of options written to enhance portfolio returns in.

distribution per share (annualized) by market price.

Percentage Portfolio Overwritten: Under normal market conditions, the Distribution Rate: Distribution Rate is calculated by dividing the last Trust intends to write options with respect to approximately 30% to 40% of its net assets, although this percentage may vary over time with market conditions.